



0345 223 4455 nsbrc.co.uk





# FLEMINGHOMES

bespoke timber frame homes to the wind and watertight stage

品品名为谷谷〇〇

SPELLING OUT OUR FLAGSHIP COMPANY VALUES

www.fleminghomes.co.uk



ARCHITECTURAL DESIGN . PLANNING . BUILDING REGULATIONS CONSTRUCTION DESIGN & ENGINEERING . MANUFACTURE . ERECTION

















#### A very warm welcome to the

#### **National Self Build & Renovation Centre**

We believe people deserve better homes. We can help you create your better home by delivering our three key promises:

- » We'll **inspire** you by showcasing the very best building methods, trends and technologies.
- » We'll **inform** you with our range of shows, workshops, courses and educational tours.
- » We'll always offer **impartial** advice you can trust.

A whopping 759 people completed our visitor survey last summer - our third annual survey - and we've analysed and compared the data to understand the main motivations and barriers people are facing in 2024.

Here's a brief snapshot of some of our key findings:

Two thirds of people completing the survey were in the 55-74 age bracket and 38% are retired, while 29% are employed, working full-time and over 20% are self-employed.

69% are building a brand-new home with just under a third working on existing properties. Of those completing a new build, 40% intended to be 'very hands on' during the project and the most typical total budget (for plot and build) is £350,000-£500,000 with 14% having a total budget of under £250,000 and 6.4% enjoying a budget of a £1 million+.

We asked which building system people were choosing to build with, and while 17% were still undecided, Timber Frame came out as the most popular system again, with 24.3%, followed closely by pre-fabricated timber panels at 23%. Also popular are traditional masonry (14%) and Insulated Concrete Formwork (ICF) at 11.2%. There was also a strong interest in sustainable materials and attaining 'Passivhaus' standards.

#### The two big motivations for people undertaking a self build project are:

- Attaining a higher quality home than a standard new build.
- A home that is more sustainable and environmentally friendly.



Indeed, it is fairly damning statistic that 91% of people we surveyed would not want to buy a new build home, but would rather not move (47%) or buy and existing (second hand) property (44%).

#### The biggest barriers faced by people are:

- **Gaining planning permission** 1)
- Finding a suitable plot of land

We know that finding that perfect plot is a significant hurdle for potential self-builders to clear and of the 33% of people still searching for their plot, a third of them had been



searching for over three years! That said, two-thirds had found their plot, with 25% of those building in place of their existing property, or having inherited a plot.

Finally, we asked about the impact the cost of living crisis had on people. 55% said it had affected their plans, but encouragingly of this group, just 1.4% had abandoned their plans. What we were particularly pleased to see was 18.4% of the same group had planned to install more energy saving measures. Self-builders have a unique opportunity to 'design out energy consumption' and therefore future-proof against uncertain energy bills. This principle of 'fabric first' has clearly been understood by self-builders, with 91% of people telling us they had budgeted for higher levels of insulation.

It was lovely to see that 53% of people had visited the centre twice or more and it is always a pleasure to meet people who first found us while plot hunting, who have gone on to create their perfect homes, often using many of our fantastic exhibitors. You can view many examples of this on the case study section of our website.

Thank you for visiting the NSBRC. Remember, we are here six days a week, to help you achieve your own better, more sustainable, home.

#### **Harvey Fremlin MCIM**

Managing Director and Employee Owner











### Visitor Information

Essential information that you will find useful during your visit to the centre



# INFORMATION POINTS AND ORIENTATION

The Centre is packed full of useful information and the maps throughout this handbook can help you find your way around. There are various courses, workshops and events that are run at the Centre and online, details of which are at the front of the handbook.



Situated to the left of the entrance of the Centre as you go into the main hall, the coffee house is open from 10:00 - 15:00 and serves coffees, teas and light snacks.

A polite notice: only food purchased from the coffee house can be consumed in the Centre.



#### **TOILETS**

The Centre has two main toilet facilities:

- Entrance Area toilets located adjacent to the main coffee shop area
- Build It Theatre toilets located at the side of the theatre.



Disabled toilets are located in each facility. Baby changing is located in the entrance area toilets.



#### **CHILDREN**

Children are welcome to accompany you to the Centre.

Safety Note - the Centres exhibits are real elements of buildings showing cutaways and exposed materials. Please keep children supervised both for their safety and the enjoyment of other visitors. If you have a children's buggy or pushchair then all areas of the centre are accessible.



#### SMOKING

The Centre is no smoking throughout.



#### **PHOTOGRAPHY**

Photography for personal use is allowed within the Centre.

No photographs may be used for any public or commercial purposes whatsoever without our prior permission. If you would like to use any images please email **marketing@nsbrc.co.uk**. However we do encourage you to bring your camera and take advantage of the chance to see the inner layers of the various products and structural methods that are on display in the educational zone's exhibits.



#### **HOTELS**

There are three hotels within a short walk from the Centre.



#### WEBSITE

For the latest information about the Centre please consult:

www.nsbrc.co.uk

#### **HELPDESK**

The Free Helpdesk offering impartial technical advice is staffed Wednesday to Sunday each week.

#### **OPENING TIMES**

Please always check the Centre website before visiting: www.nsbrc.co.uk for up-to-date opening hours

The Centre is open: Tuesday - Saturday 10:00 - 17:30,

Sunday 10:00 - 16:30 \*

\* Closed to the public on Mondays

 Closed to the public on Mondays for business conferencing/ Bank Holiday Mondays

#### About Team NSBRC

Since 2014 the NSBRC has been owned and operated by 'The Homebuilding Centre Limited' an employee-owned business.



Since opening our doors in January 2007, we have welcomed over a quarter of a million visitors, and we remain as excited now as we were seventeen years ago, about helping people create better homes. The NSBRC is a unique concept which has become the heart of the UK's homebuilding sector and over the years we have delivered many hundreds of shows, workshops, surgeries and courses, all designed to inform, inspire and provide the very best impartial advice.

2024 is another important year for our team – as we celebrate a decade of employee ownership!

Our employee-owned culture is incredibly important to us and we'll be taking the opportunity, throughout the year, to look back at our first ten years as an EO business – recognising personal achievements and remembering our favourite moments - while also looking at our ambitions for the future.

We can reflect on several award wins (and some we got close to), paying our first ever profit share, becoming a 'Real Living Wage Employer' and growing the proportion of shares owned by our colleagues from 65% in 2014 to 78% today.

We've welcomed many special guests to the centre and been able to support several local charities in recent times. We've navigated the pandemic and – in doing so - found a new way to engage with people via our online surgeries and courses, which have become a staple of our offering.

We offer our **sincere thanks to all our exhibiting partners** for their continued support. We are confident we offer the very best showcase of technologies, products, and expert services available and the centre is looking the best it has ever done – largely due to the excellent displays created by our exhibitors.

Finally, but most importantly, we **thank our wonderful visitors**. We love hearing about your plans and playing a small part in turning your ideas into reality. If you are looking for some inspiration, please do check out the Case Studies section of our website, which features some incredible projects, built by people just like you!

Here's to the future of building better, sustainable, homes. Enjoy your visit and good luck with your project.

#### Team NSBRC







Published by

# CONSTRUCTIVE MEDIA.

50 George Street, Pontypool NP4 6BY Tel: 01495 740050

Email: nsbrc@constructivemedia.co.uk

While every effort has been made to ensure the accuracy of this publication, neither Constructive Media Ltd nor The Homebuilding Centre Limited can accept liability for any statement or error contained herein.

Cover Image Courtesy of Potton www.potton.co.uk

© 2024 Constructive Media Ltd The Homebuilding Centre Limited

The home of Self Build Custom Build



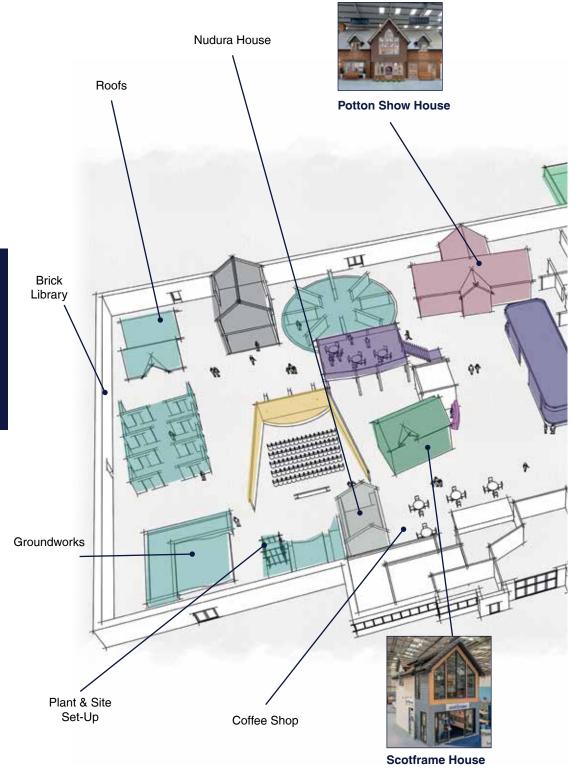
Lydiard Fields, Great Western Way, Swindon, SN5 8UB www.nsbrc.co.uk



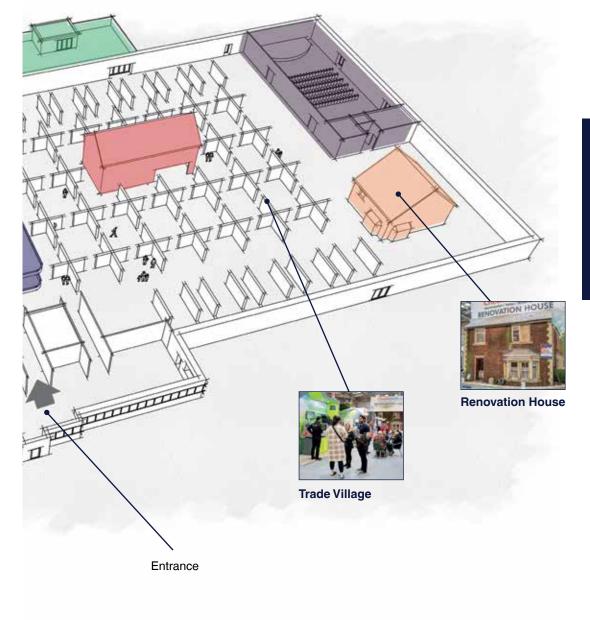


Page	Contents
4	Visitor Information
8	Centre Map
10	Events Calendar
12	The Festival of Sustainable Homes
14	Self Build Courses
16	Project Management Course
18	Heat & Energy Course
20	Renovation Course
22	Finding Land
24	Getting your Project Started
26	Eco Workshop
28	Ask An Architect
30	Passivhaus Workshop
32	Internal Finishes Workshop
34	<b>Building Systems Workshop</b>
36	Conferencing
38	Case Studies
44	Essential Elements
46	Land Services / Insurances
47	Mortgages
48	Sustainability
56	<b>Educational Journey</b>
58	Plant & Site Setup Zone
62	<b>Ground Works Zone</b>
72	Walls & Structures Zone (Building Systems)
78	Building Blocks
<b>79</b>	Roof Zone
88	Heating & Ventilation
98	Finishes Zone
106	Renovation House
110	Professional Services Hub
114	The Potton House
116	Planning
119	<b>Building Regulations</b>
122	Your Project
124	Outdoor Living Zone
125	A-Z Listina

# **Centre Map**

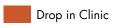


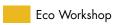












Passivhaus Workshop

Guide to Finding Land

Internal Finishes Workshop

	JANUARY 2024								
	Mon	Tue	Wed	Thur	Fri	Sat	Sun		
-	1 New Year's Day	2	3	4	5	6 Heat Pump Clinic	7		
ı	8	9	10	11	12	13	14		
	15	16	17	18	19	20	21		
_	22	23	24	25	26	27	28		
ĺ	29	30	31						

FEBRUARY 2024								
Mon	Tue	Wed	Thur	Fri	Sat	Sun		
			1	2	3	4		
5	6	7	8	9	10	11		
12	13	14	15	16	17 Design & Planning	18		
19	20	21	22	23	24	25		
26	27	28	29					

1	MARCH 2024							
-	Mon	Tue	Wed	Thur	Fri	Sat	Sun	
ı					1	2 Insulation Clinic	3	
1	4	5	6	7	8	9	10	
	11	12	13 **	14	15	16	17	
ĺ	18	19	20 **	21	22	23	24	
1	25	26	27	28	29	30	31	

APRIL 2024								
Mon	Tue	Wed	Thur	Fri	Sat	Sun		
1 Easter	2	3	4	5	6 Heat & Energy	7		
8	9	10	11	12	13 **	14 Easter		
15	16	17	18	19	20	21		
22	23	24	25 **	26	27	28		
29	30							

	MAY 2024								
	Mon	Tue	Wed	Thur	Fri	Sat	Sun		
_			1	2 **	3	4	5		
	6	7	8	9	10	11	12		
	13	14	15	16	17	18	19		
_	20	21	22	23	24	25	26		
l	27	28	29	30	31				

JUNE 202	JUNE 2024								
Mon	Tue	Wed	Thur	Fri	Sat	Sun			
					1	2			
3	4	5	6	7	8	9			
10	11	12	13	14	15	16			
17	18	19	20	21	22 <sup>Build Sys</sup> & PM	23			
24	25	26	27	28	29	30			

Please see our website for the most up to date course dates and information nsbrc.co.uk

Bank Holiday

Guide to Energy Efficiency

Guide to Renovation Projects

The Self

Build Course

JULY 20	JULY 2024									
Mon	Tue	Wed	Thur	Fri	Sat	Sun				
1	2	3	4	5	6	7				
8	9	10	11	12	13	14				
15	16	17	18	19	20	21				
22	23	24	25	26	27 **	28				
29	30	31								

AUGUST 2024								
Mon	Tue	Wed	Thur	Fri	Sat	Sun		
			1	2	3	4		
5	6	7	8	9	10 Heat & Energy	11		
12	13	14	15	16	17	18		
19	20	21	22	23	24	25		
26	27	28	29 **	30	31			

SEPTEN	SEPTEMBER 2024									
Mon	Tue	Wed	Thur	Fri	Sat	Sun				
						1				
2	3	4	5 **	6	7	8				
9	10	11 **	12	13	14	15				
16	17	18 **	19	20	21	22				
23	24	25	26	27	28	29				
30										

ОСТОВ	OCTOBER 2024									
Mon	Tue	Wed	Thur	Fri	Sat	Sun				
	1	2	3	4	5	6				
7	8	9	10	11	12	13				
14	15	16	17	18	19	20				
21	22	23	24	25	26	27				
28	29	30	31							

NOVEMBER 2024									
Mon	Tue	Wed	Thur	Fri	Sat	Sun			
				1	2	3			
4	5	6	7	8	9 Retrofit Solutions	10			
11	12	13	14	15	16	17			
18	19	20	21	22	23	24			
25	26	27	28	29	30 "				

DECEMBER 2024							
Mon	Tue	Wed	Thur	Fri	Sat	Sun	
						1	
2	3	4	5	6	7	8	
9	10	11	12	13	14	15	
16	17	18	19	20	21	22	
23	24	25 Christmas Day	26	27	28	29	
30	31						

# THE FESTIVAL OF THE SUSTAINABLE HONES FRIDAY 17<sup>TH</sup> & SATURDAY 18<sup>TH</sup> MAY OFFICIAL SPONSOR: GOOD ENERGY

The team behind the 'National Self Build & Renovation Show' have produced a brand-new event for 2024. The 'Festival of Sustainable Homes' is an exciting, family-friendly show, highlighting how we can all live more sustainably in our homes and communities. Offering the latest advice on improving the energy efficiency of properties – for both new builds & existing homes.

The two-day festival will avoid 'greenwash' and offer genuine inspiration for anyone interested in creating well-designed, healthy homes, through exhibits, seminars, live demonstrations and an unrivalled line up of experts on hand to share their knowledge. Our talks will be provide relevant, up-to-date, guidance for both newcomers to house-building and skilled housing professionals.

From planning to budgeting, plot finding and building regulations to ecological surveys and water conservation, our free talks are a great way to pick up a wealth of valuable information.

Over 200 exhibitors will be showcasing their solutions and technologies with experienced representatives on hand to demonstrate, answer questions and offer their professional advice.

Our free guided tours of the NSBRC's fantastic educational zones are the perfect way to help visualise how you will achieve your own perfect home, whether you are building on a fresh plot of land or improving or extending an existing property.

- Special guest presenters in our newly extended 'Sustainability Theatre'
- » Over 200 Exhibitors showcasing the latest products, technologies and services
- » Free, specialist 1:2:1 advice on Retrofit, Renewables and the Natural Environment
- » The Nature Zone Showcasing Trusts, Charities and not-for-profit organisations making a positive impact on our environment
- » Discover a range of Modern Construction Methods
- » Drop In Clinics on Heat Pumps, Insulation, Solar and more...
- » Panel debates hear experienced experts debating your questions live!
- » Exclusive Offers
- » NSBRC Educational Course Taster Sessions and Discounts
- » Free Fair-Trade Cotton Tote Bag for every visitor (while stocks last)

"An Aladdin's cave of information, inspiration and resources for those interested in self build or renovation. (1) have attended several workshops both in person and online and always found them exceedingly well researched and meticulously delivered. The ethos of the NSBRC is supportive and enabling, with the latest building materials and technology showcased, with an emphasis on sustainability credentials." – Linda \*\*\*\*\* Google Review Dec. 2023

"This centre is truly a national asset and a gold mine of information for self builders and renovators." – Martin \*\*\*\*\* Google Review Dec. 2023

"For many people the NSBRC is an important first step along the self build journey. It is particularly strong on build systems and energy systems where you can learn a huge amount. Highly recommended." – Mark \*\*\*\* Google Review Dec. 2023



# THE FESTIVAL OF SUSTAINABLE HONES

FRIDAY 17<sup>TH</sup> & SATURDAY 18<sup>TH</sup> MAY LYDIARD FIELDS, SWINDON, SN5 8UB (M4, J16)

BRAND-NEW EVENT FOR 2024 • EXCITING,
FAMILY-FRIENDLY SHOW • HOMES
& COMMUNITIES • RETROFIT - NEW
BUILD • RENOVATION • LATEST ENERGY
EFFICIENCY ADVICE • SPECIAL GUEST
PRESENTERS IN OUR NEWLY EXTENDED
'SUSTAINABILITY THEATRE' • OVER
200 EXHIBITORS SHOWCASING THE
LATEST PRODUCTS, TECHNOLOGIES
AND SERVICES • DISCOVER OUR
'NATURE ZONE' • COFFEE HOUSE AND
SUSTAINABLE FOOD OPTIONS • FREE
FAIR-TRADE COTTON TOTE BAG FOR
EVERY VISITOR • FREE TICKETS
FREE PARKING





More info & Free tickets at nsbrc.co.uk



Official Sponsor



We're delighted to offer a 3 day course for those contemplating a self build project.

#### Before you build your home, build your knowledge!

Covering 11 topics in total the informal workshops make use of the superb practical exhibits available in the Centre to provide attendees with a level of knowledge which guarantees their projects will run more smoothly.

"I have learned more in three days than I would have done in years on my own"





"This course has provided me with a wealth of information about all aspects of self building, with helpful and knowledgeable presenters. It's great value for money and I now have a self build bible. I highly recommend it!"



# Day 1

#### **Budgeting & Finance**

This first session is dedicated to methods of raising finance and the importance of setting a budget and controlling costs throughout the project.

#### **Finding & Evaluating Land**

Finding a building plot is never easy, but there are ways and means to find that elusive dream plot.

#### **Design & Specification**

This session will look at how to get the best design for your dream home.

# **Building Systems & Construction Methods**

We'll take you on a comprehensive tour of the build process, covering everything from clearing and setting up your site, laying the foundations and options for building the superstructure and roof.

# Day 2

# Planning Permission & Permitted Development

Our Planning Expert will explain the intricacies of the planning process and how you can optimise your chances of getting approval for your dream home.

#### **Building Regulations**

We'll explain about building control procedures and the importance of building regulations.

# Trades, Contracts & Tendering

We'll discuss the best way to find tradesmen, the trades you'll be hiring, when you'll need them and what they do.

# Project Management & Site Set Up

Starting with the basic principles of managing the people involved in your build, through to budgets, basic contracting techniques, buying materials and site management.

# Day 3

#### **Eco Fundamentals**

Our eco expert shows you how to lessen the impact your project could have on the environment; he looks at the incentives available and drivers for using various eco technologies, comparative fuel costs and helps you understand how to calculate the payback terms. He'll also consider the latest legislative requirements of Passive House, SAP ratings, and other potential incentives.

# Eco Design, Planning & Management

We will look at the different elements of the building to make sure they are designed, specified and installed to maximise their potential.

#### **Internal Services**

Our eco expert will discuss the usage of current eco-tech options in your new home

#### **Course Dates**

13<sup>th</sup> - 15<sup>th</sup> January 9<sup>th</sup> - 11<sup>th</sup> March

20<sup>th</sup> - 22<sup>nd</sup> July 5<sup>th</sup> - 7<sup>th</sup> October 16<sup>th</sup> - 18<sup>th</sup> November

#### For further information and to book:



This course is essential to anyone considering their first self build project. Covering everything from budgeting, insurance and site management through to health & safety, snagging and VAT reclaim.

# We're with you every step of the way!





"It was a great course. Although I am not actually working on a project at the moment, I have a potential project on the back burner. The course has given me some inspiration and if I decide to go ahead with it, I shall definitely be revisiting the course. Thank you very much."



# **Course Topics:**

#### **Project Management Basics**

- » Sequencing your Build
- » Project Management Options
- » Build Routes
- » Programme Management

#### **Budgeting**

- » Setting and Establishing a Budget
- » Controlling Expenditure
- » Insurances and Warranties
- » VAT Reclaim

#### **Trades and Materials**

- » Sourcing and Managing Trades
- » Getting a Price
- » Contract Options
- » Sourcing Materials
- » Quality Control

#### **Site Preparation and Set up**

- » Site Management
- » Avoiding the Pitfalls
- » Health and Safety
- » Completion

"A really good course, very professionally delivered and brilliantly illustrated with real life anecdotes by a highly credible presenter"

#### **Course Dates**

24<sup>th</sup> February

1<sup>st</sup> June

19th October

13<sup>th</sup> April\*

27<sup>th</sup> July\*

30th November\*

\*Virtual Courses

#### For further information and to book:



# Build your knowledge, Reduce your bills!

There are so many options for heating and energy efficiency services in our homes today - so where do you go for independent advice on what is right for you and your home?



This no-nonsense guide is presented by David Hilton who has a master's degree in architecture and is also an experienced active heating and ventilation engineer. David will cut through the jargon, green-wash and sales hype to help you define what you need in your home, what products make sense and which trades put them in.

"This course was superb, a masterclass from start to finish. Dave's knowledge is encyclopaedic and he shared it with such enthusiasm (and humour!) - who knew that heating could be such fun?! Thanks everyone, this course could not have been any better, it was an education in itself, all we needed to know and far far more."



- » WHY do I want an energy efficient home?
- » WHAT exactly is an energy efficient home?
- » WHICH products do I need?
- » WHEN do they get installed?
- » WHO puts them in?
- » Defining and Designing Heating & Ventilation Systems
- » Jargon Busting including: Types of Technologies: Boiler Replacement, Heat pumps, & much more!
- » Energy Sources, Fuel Costs & Relative Efficiency
- » Plumbing Systems & Dealing with Trades
- » Innovation & The Future

# This is the course you didn't know you needed - until now.

#### **Course Dates**

N.B. Under development – new dates announced soon – please register your interest by emailing courses@nsbrc.co.uk



For further information and to book:
Call **0345 223 4455** or visit **nsbrc.co.uk** 



# Renovate the past... build your future!

Our Renovation Course is delivered by NSBRC Helpdesk Expert Rob Bohm. Rob is an authority in sustainable building and energy efficiency, with extensive knowledge in building fabrics and heating systems.

The Course is classroom-based and discusses how you can effectively manage your project, the processes you will encounter and which trades you should use. Rob will also guide you through the NSBRC's own fantastic Renovation House where you can watch the theory come to life.

Our Training Courses are designed to build your knowledge and confidence so that you are equipped to make informed decisions during your project.



"It's a sign of how good this course is that we have no house to renovate but still found it hugely beneficial, full of information and know-how that we can now apply to the wider task of house-building. They were such a great presenter and communicator which made the whole experience come to life. A wonderful course, thank you!"



### The day covers many key subjects including:

#### Part one: Super structure:

- » Building Systems & Fabrics
- » Building Regulations & Legislation
- » Damp-proofing, cracking & subsidence

#### Part two: First and second fix:

- » Re-design and re-configuring
- » Plumbing & Services
- » Kitchens & Bathrooms

- » Can I do it?
- » What's the disruption?
- » What's the cost?
- » What's the time frame?

"An excellent course giving a thorough overview of eco renovation."

#### **Course Dates**

6<sup>th</sup> April

6<sup>th</sup> July

7<sup>th</sup> September

30th November

1 DAY
COURSE
£165
Per Person Including VAT
£85
Per Device for Virtual Course
Including VAT

#### For further information and to book:



# The NSBRC Guide to Finding Land & Appraising a Plot

This extensive in-depth and informative Masterclass will delve deeper into the challenging world of plot hunting to give you the expert advice and knowledge you need to find and determine the suitability of your ideal plot. This course is run by industry expert, Mark Stevenson.

You will leave with advice and tips on how to find and appraise a potential building plot.

"This was a FANTASTIC course, a goldmine of wisdom, you did a brilliant job, Mark – I've learnt so much and am now super eager to put it all into practice! Thanks Katy too, you make a great team!:)"

#### **Course Dates**

2<sup>nd</sup> February
25<sup>th</sup> April & 2<sup>nd</sup> May\*
22<sup>nd</sup> June
29<sup>th</sup> August & 5<sup>th</sup> September\*
Friday 25<sup>th</sup> October
\*Virtual Courses





#### **Course Contents:**

#### Why are plots hard to find?

- » The Right to Build legislation
- » Competitors in land buying
- » Understanding the competitor advantage

#### How to get started

- » Understanding the difference between land and a building plot
- » How much land do you really need
- » What to look for when looking for a plot - different plot types
- » Plots to avoid
- » Specialist planning policies for exception plots

#### Top 20 ways to find a plot

- » Case study examples
- » How to identify plot ownership
- » Replacement dwellings
- » Replacement dwelling appraisal / Checklist
- » Custom build plots
- » Using online maps and plans
- » How to make your own plot
- » Live example of using online mapping to find a plot

#### The plot buying process explained Legal considerations explained

- » Option agreements explained
- » How to assess the viability of a plot
- » How to make sure you pay the right plot price
- » Plot valuation excel model
  - live demonstration

# Assessing the planning potential of a plot

- » Planning appraisals
  - detailed considerations
- » Obtaining pre-application advice
- » How to prepare for a pre-application meeting
- » Identifying plot construction risks
- » Plot construction risks, detailed examples

# Land yourself the perfect plot!

#### For further information and to book:



# Manage your budget, manage your build!

Managing a construction project can be a challenging task, especially when it comes to keeping your project on track and within budget. However, with careful planning and management, you can ensure the build progresses on time and reduce the potential for any major setbacks. Discover how with industry expert, Mark Stevenson.

In this Course you'll learn how you can get started with a building project using checklists, tool & examples. The session covers various topics including appointing a professional team, understanding planning permission, project management, legal issues, completing the design, managing finances, preparing to start on-site, & more.

#### **Course Dates**

3<sup>rd</sup> February 13<sup>th</sup> & 20<sup>th</sup> March\* 21<sup>st</sup> June 11<sup>th</sup> & 18<sup>th</sup> September\* 26<sup>th</sup> October \*Virtual Courses





## **Course Contents:**

#### **Appointing your professional team**

- » Professionals, who are they and when should I use them?
- » Professional fees and what you get for your money

# Understanding your planning permission

- » Different types of permission
- » Dealing with planning conditions
- » Planning obligations dealing with CIL

#### **Project management - the basics**

- » Choosing a routes to build DIY, PM or Builder
- » Tips for managing your team
- » Importance of communication

#### Dealing with legal issues

- » Covenants
- » Rights of access
- » Off site works
- » Party wall arrangements

#### Completing the design

- » What's needed and who does what
- » Site investigations and surveys
- » Building regulations
- » Energy efficiency
- Choosing a structural build system
   what's the options
- » Warranties

#### **Managing money**

- » Mortgages and raising finance
- » Using the help to build fund
- » Financial roles and responsibilities on a building project
- » Putting together a build budget

- » What construction costs
- » Managing VAT
- » Contingency and abnormal allowances; what are they
- » Avoiding financial disputes and claims
- » Money saving ideas (checklist)
- » Financial tools (Excel based)
- » Budget tracking
- » Cash flow management
- » Variations and extras

#### **Managing time**

- » Scheduling the prestart activities
- » Planning and programming
- » Example programmes (Prestart, built, short term)

#### **Managing procurement**

- » Choosing and appointing suppliers and contractors
- How to put an enquiry together
- » Defining the scope of work and specifications and why these are important
- » Comparing quotations and how to work out which is best
- » Understanding contracts and appointments

#### Preparing to start on site

- » Prestart Checklist
- » CDM and health and safety
- Setting up the site
- » Site access and storage arrangements
- » Site security
- Dealing with demolitions and contamination
- » Dealing with services and diversions
- » Insurances
- Managing information

For further information and to book: Call 0345 223 4455 or visit nsbrc.co.uk



Whether your motivation is saving the environment or saving money, our programme of Eco Workshops should have the answers you're looking for!

We've cut through the 'greenwash' to bring you a wealth of independent and informed advice and information on the latest energy-efficient technologies, products and services; sustainability; environmentally responsible building principals and retrofitting of existing properties.

Each of our Eco Workshops focus on a particular phase or aspect of energy-efficient homebuilding, so you can pick and choose which Workshops to attend that are most relevant to your particular project – or come along to all four, as you're bound to discover something new each time!

Industry experts will be on hand throughout the day to provide you with the opportunity to discuss your green ideas, designs and any plans you have for your home.

Lifting the lid on eco issues!

#### **Workshop Dates**

17<sup>th</sup> February 6<sup>th</sup> April

22<sup>nd</sup> June

10<sup>th</sup> August

9th November



# **Workshops:**

# Eco Design, Planning & Sustainability

#### 17th February

Our experts will explain how your designs, lifestyle and specification choices could impact on your home's energy performance.

This focused workshop will introduce sustainable building materials and the importance of air-tightness and insulation, particularly when considering heat-pumps and ventilation. We'll explore investing in solar – with an introduction to the primary design requirements, specifications & key ancillary technologies (battery storage & electric vehicle chargers) to maximise the solar contribution for new builds.

# **Building Systems**& Project Management

#### 22<sup>nd</sup> June

A key decision for any self builder is choosing what materials you will build your home with. When combining the desire to produce a comfortable, energy efficient home offering high performance and utilising natural materials there are many choices available. Our workshop will help you understand your options and ensure you end up with the home that delivers against your original design brief, budget and expectations.

We will also cover the role that the self builder plays in the construction process, whether it be self project managing, package managing or using sub-contractors – addressing the relative merits and drawbacks of each route.

#### **Heat & Energy**

#### 6th April & 10th August

Join us for one of our most popular events and get the answers that the salespeople might not tell you. We'll cover everything from heat pumps and solar panels to ventilation and building fabric; what's new, what works and what are the practical issues you need to consider.

This is your opportunity to get the facts straight from the experts. Hear what's happening with government incentives, and understand the green investment opportunities different technologies offer so you can balance upfront costs with the long-term savings they may provide.

#### **Retrofit Eco Solutions**

#### 9th November

This workshop covers one of the most important eco issues today: What practical measures can be taken with existing buildings to make them more sustainable and energy efficient?

With housing contributing 22% of the UK's carbon emissions it is essential that we find ways to reduce this impact if we are to meet our future carbon targets.

Our experts will explain the options available on everything from achieving air tightness, insulation requirements and design considerations, to ventilation issues and how to choose between the array of heating technologies that are on the market.

#### For further information and to book:



Have some self-build ideas but need some advice on putting them into practice?

If you have any of these issues, then you will be interested in the 'Ask an Architect' event at the National Self Build and Renovation Centre.

The Royal Institute of British Architects (RIBA) is offering attendees a free, personal consultation with an architect to discuss ideas for designing and building your own home or renovating or reconfiguring your existing home, in a strictly no obligation 25 minute meeting.

Undertaking a building project, whatever the scale, can be a daunting experience. By using an architect from RIBA Chartered Practice you know you are employing someone who has undertaken seven years of training and works to the highest standards in design, health and safety and quality assurance — no other building professional is trained in design and construction to such a level of expertise.

#### **Dates**

24th February

13th April

29th June

17<sup>th</sup> August

26th October





# **Discussion Topics:**

- » Designing and building your own self build home
- » Reconfiguring your existing home to maximise space
- » Creating extra storage
- » Introducing energy-saving solutions to save money
- » Adding value to your home

For example, a chartered architect can add value to your project both in terms of quality of design and longer term value:

- » Help you achieve your aspirations and vision
- » Add value to your project through good design and sound construction
- » Bring creativity to your project whilst keeping it on track
- » Guide you through the design and construction process
- » Give you peace of mind

All appointments will be held with an architect from RIBA Chartered Practice who adheres to the RIBA Professional Code of Conduct.

Sessions are by appointment only, please call 0345 223 4455 or email reception@nsbrc.co.uk to book.







We spend most of our time indoors, so buildings play an important part in our health and wellbeing. Join us at our **Passivhaus Workshop** as we explore how we can create homes that are designed to deliver comfort, quality and lower running costs, in any type of building.

Produced in partnership with the Passivhaus Trust, this workshop introduces the key concepts to passiv design and construction. This is a fantastic opportunity for professionals, trades and individual self builders to really understand Passivhaus.

Featuring: surgeries on design, airtightness, insulation, ventilation, windows & doors; a range of Case Studies; an interactive 'Question Time' session and much more.

#### **Workshop Dates**

19<sup>th</sup> & 20<sup>th</sup> April 23<sup>rd</sup> November





# 5 Reasons to consider building to Passivhaus standards:

- » Good for comfort comfortable temperatures are easily maintained whatever the weather using very little energy
- » Good for your health constant clean fresh air
- » Good for your pocket 90% reductions in energy needed for heating
- » Good for quality a rigorous quality control process requires craftsmanship and buildings that are built with care
- » Good for your future the Passivhaus seal of approval guarantees certainty of performance

The most successful and cost-effective way of achieving Passivhaus is by incorporating the standard before your designs are complete. It's also useful if the Passivhaus elements are included in your planning application.

Take advantage of free guidance and ensure you have the right team behind you by meeting Passivhaus accredited experts and suppliers at our Workshop.



Photo credit: PH 15 System from Passivhaus Homes Ltd.

# For further information and to book:



Once the main structure is completed the last stage of the build is traditionally called the finish or second fix, you'll have a huge choice of methods to complete the look and feel of your house. The NSBRC are pleased to host this workshop for self builders and home renovators to help you make these decisions.

The internal finish will give the impression, not only of your personal taste and preferences, but also the feeling of the quality of the build. From wall finishes, architraves and mouldings, floor coverings, doors and stairs a huge amount of thought will be given to the design, materials used and layout in the early part of any design project. This workshop will introduce you to just a few of your options and give you some excellent ideas on how to choose the best solutions for your home.

During the day, you can enjoy a range of seminars delivered by our experts, panel discussions, live demonstrations and guided tours.

#### **Workshop Date**

14th September





# **Expert Advice**

#### Our experts will offer free advice on:

- » The principles of kitchen and bathroom planning and design
- » How to prepare for a site survey
- » Space planning and ergonomics
- » Building regulations and practical considerations
- » Materials and Finishes
- » Preparing a specification
- » Colour and Lighting
- » Styles, Trends and new technologies





For further information and to book:



One of the most important decisions you will make during your self build journey is which building system to use. The building system is the method used to construct the superstructure of the house.

This **free workshop** is all about '**Building Systems**'. This is aimed at people at the early stages of a project, who have yet to decide what building method they are using.



#### **Workshop Dates**

16<sup>th</sup> March
7<sup>th</sup> December





# We will cover key issues such as:

- » The different building systems available in the UK
- » Pros & cons of each option
- » Performance factors Air tightness and energy efficiency
- » Cost implications
- » Time on site required
- » Impact on gaining finance and planning consent
- » Site access implications

Using our own unique educational zones, and working with a selection of NSBRC exhibiting partners, we'll explore each of the main options, including: Timber Frame

- Masonry Insulated Concrete Formwork Steel Frame Passivhaus
- Structural Insulated Panels Log homes Straw bale.

# Key features of the workshop include:

- » 'Battle of the building systems' Panel discussions
- » Exhibitor Presentations
- » Live Demonstrations
- » 1:2:1 consultations
- » Tours of the 'Wall Zone' in our new build educational area



#### For further information and to book:



As an employee owned company our team shares a passion for delivering a brilliant experience for our conferencing guests.

We promise you will always have a dedicated contact, from your first enquiry, up until the moment your delegates leave us, ensuring that you feel the difference in the experience we offer.

We have a number of conference and meeting rooms accommodating 1 to 240 delegates in a variety of layouts. All rooms have been fitted with the latest I.T and AV equipment. We also have the added benefit of the Piazza within the Visitors Centre, an open space with two timber frame houses as backdrops, suitable for catering; break out space; networking and temporary exhibition space.

We are flexible with opening and closing times, catering requirements, refreshment areas and event set-up. We are essentially your extended team and will work with you to ensure that all of your needs are catered for.







To make an enquiry contact the conference team on **01793 847 400** or **conferencing@nsbrc.co.uk** 





"Exceptional service and professionalism throughout."

"

"

"We recently hosted an event at NSBRC and couldn't be happier with the experience! The staff were incredibly supportive and professional, both leading up to the event and on the day. The venue's unique ambiance was a hit with our attendees, and its convenient location just off the motorway made it easily accessible for everyone. Highly recommend NSBRC for your next event!" Rachael Booth – Total Guide To

"

"

"The NSBRC is our venue of choice when booking an external conference facility in Swindon. The venue is excellent and the staff go the extra mile to ensure the event runs smoothly. Thank you."

"

- » A unique & inspiring venue
- » A dedicated & passionate team
- » Flexible meeting spaces
- » Available 7 days a week
- » Exciting menu choices

- » Free Wifi & AV Equipment
- » Free parking (inc. 8 EV charging points)
- » All with great pricing & no hidden fees!

### Maximum room capacities for meeting rooms

	Theatre Style	U-Shape with tables	Boardroom	Cabaret (tables of 10)	Classroom (2 per table)
Build It Theatre	240	45	55	120	48
Sustainability Theatre	150	22	28	60	24
Custom Build Suite	60	20	25	40	16
Renovation Suite	50	22	20	32 (tables of 8)	16
Dale Boardroom	N/A	N/A	12	N/A	N/A
Self Build Suite	N/A	N/A	10	N/A	N/A
The Think Box	N/A	N/A	4 (/6)	N/A	N/A



### **Fact File**

Names: Chris and Jenny Shepperd

Occupations: Retired Headteacher / Director of Education and Retired GP Practice Manager

**Project Location:**Upper Brailes, Warwickshire

What type of project did you undertake?: Self-build

What construction method did you use?: Timber Frame

How would you describe the style of your project?: Gryphon House is a stunning contemporary 5 bed, two-storey house set in a spectacular location in Warwickshire

When did you begin work?:
October 2018

When did you complete or when do you plan to complete if work is ongoing?: April 2020

What is the floor area of your project in sq. ft or sq. m?: House size: 370 sq m, 1.2 acres Jenny & Chris self built Gryphon House across 2018 - 2020. The property is a contemporary, two-storey, 5-bed timber frame house located in Warwickshire.

Could you tell us any interesting facts or remarkable features about your project? Frame Technologies'

TechVantage™ S system was used for the timber frame. This is a breathable closed panel system fully filled with 140mm 035 timber rafter batt in the factory. The system is lined on the inside with a 50mm PIR Liner and service batten and plasterboard with a Thermo breather paper on the outside. This delivers a 0.15 U Value through the walls, while a Superglass loft roll was used in the roof to achieve 0.13 U value. A Superglass acoustic insulation in the internal walls and floor zone delivered a well-insulated, energy-efficient and airtight new home.

The house is timber frame clad in stone, with some fibre cement cladding and a slate roof. As well as being highly efficient, it incorporates beautiful features, such as a floating, curved staircase, external balconies around the rear elevation, and a vaulted ceiling over the kitchen with a bridge to the bedrooms over the garage. Large triple glazed sliding doors in four rooms lead to

patio/balconies, providing a light, bright and sunny interior, and the incredibly popular inside/outside living feel. The curved staircase and external balconies provided interesting design challenges.

The complete house achieved a SAP rating of 99, which is exemplary, and achieved the highest Passive House standard when tested for air tightness.

Other features include: air source heat pump powering hot water and underfloor heating on both floors; heat recovery ventilation; rainwater collection for garden watering, washing machine and toilet reuse; triple glazing throughout; 11 kW PV panels supplying electricity on sunny days to store in 2 Tesla batteries; and daily release 80% back to the grid at high peak load times. These features, combined with the benefits of an airtight, highly insulated shell make a comfortable, cheap-to-run, elegant home.

### Jenny & Chris' Experience at the Centre

How many times have you visited The National Self Build and Renovation Centre before?

Three or four times.

What would you say is the most helpful feature or resource at the NSBRC? The opportunity to be updated on the latest available technologies and design features and the chance to listen and talk with experts in all aspects of self-build.

### Did you use any exhibitors at the NSBRC? If so, who?

- Frame Technologies Simon Orrells
- Staircase design consultants TSS -Meinholf Kloepping
- · Heat and Energy design David Hilton

What did you enjoy most about your visit to the NSBRC? Meeting specialists who were able to turn our ideas into reality.

Would you recommend the NSBRC to a friend, and if so, what aspects of the Centre would you recommend and why? We were able to talk to various contractors before we had even begun the project. It was all in one place and there were really great demonstrations of the new technologies we were interested in. We could see working systems and imagine them as part of our dream home. We were able to listen to people with real experience of finding land and dealing with planning issues, and to have advice on practical matters like site insurance.

### Jenny & Chris' Self Build Journey

What first inspired you to undertake project - what did you hope to achieve? We lived in four previous homes all of which we improved by extending/altering, insulating, improving heating technologies and also rewiring for better control. The additions tended to get more extensive in each successive home. We realised it was time to move onto the next step which was building our own 'forever' home and putting in all the things we really like and make it the house we wanted.

We worked with Frame Technologies' MD, Simon Orrells before as he had designed and erected the timber frame for one of our extensions. When we met him again, not only did his systems provide increased insulation properties which we planned for our self-build project, but we already had confidence in his abilities to deliver.





Simon's design skills helped us to realise our dreams of large connected internal spaces,

their meetings first would have ensured a quicker process.

large sliding windows for inside-outside living with cantilevered balconies and a feature curved cantilevered main staircase.

Why did you choose your method of construction? We had built in timber frame before and found it really quick because we could get the structure up quickly. We also liked that we could get the insulation built into the frame.

What was the cost & size of the land? 1.2 acres £450K.

How did you find the land? Do you have any tips for others currently searching for a plot? For the areas you want to live, get on the lists of all the estate and site agents and regularly revisit these to catch sites before others. Use the internet site search engines, drive around the area, talk to anyone who might know people who might have land available, and get to know local planning policies.

Building with timber frame offered a number of benefits to us. The lightweight and flexible nature of the material meant the project didn't need all the supporting foundational components that would be required for other build methods. The flexibility of timber also meant we could make adjustments easily during the build process. For example, after the frame had been erected, we decided that we wanted to alter the size of two of the bedrooms, make our ensuite larger, and create a larger access way onto the gallery. We simply moved the walls and Frame Technologies cut a bigger opening, quickly and easily, making adjustments that gave us a home that more closely fitted all our needs.

# Did you have any issues getting your planning permission granted or with building control? If so – why was this?

Yes, we had failed to discover that Warwickshire CC will not pass anything unless the parish council approve it, so attending









Timber's ability to integrate steel components which span long lengths across our home, like the supports above the sliding glass windows, allowed us to incorporate design features that would have been challenging with brick and block.

## Did you use a project manager, or did you choose to self project manage?

Chris undertook the role of project manager himself due to the increased prices he was getting from builders and ran the project very successfully.

We commissioned an architect, appointed sub-contractors, and project managed the build.

What was your budget and were you able to stick to it? What was the main

reason for the overspend? Our initial budget was around £700K, but we decided to spend a little more to get the specific features we wanted, such as the floating curved staircase and the flooring and glass balustrading for the floating balconies. We feel the eventual outcome was well worth it.

We also wanted to achieve an integrated control system so that heat, lights, blinds, audio and security were all easily accessible on one simple system, and this meant our budget needed to expand.

What is the value of the property now? The market value of the property exceeds what we spent on it, but we don't plan to move now, so it will be our children who realise its true value when we no longer have that worry.







Did you reclaim the VAT, and if so, how much were you able to reclaim? £25K.

What aspects of the process did you find stressful - and do you have any tips on how to avoid the pitfalls you encountered? It was difficult to find contractors who had the right mix of skills for some parts of the construction so we probably ended up doing more ourselves than we planned; installing most of the insulation, "SureCav"ing the frame ready for the stone cladding, fitting gutters and downpipes and noggins for plaster boarders, driving the Manlift to get supplies to first floor level, and dealing with a muddy site through a cold winter. However, these are pretty standard fare for self-builders and we so enjoy the results that the hardships are quickly forgotten.

What did you find most enjoyable about working on your project? We enjoyed working with the architect to design a house we would love and meet all of our requirements. It was great to optimise the

design working with Simon Orrells of Frame Technologies, as he always seemed to be able to find a solution when we asked for something special.

What is one of your favourite features about your project? The craftsmanship of the staircase and cantilever balconies are fantastic, and the end result looks effortless. The light and airy feel of the living spaces and the eco-energy aspects of the project all combine to give us a deep level of satisfaction.

How did you tailor your home to suit your lifestyle? We installed an air source heat pump, heat recovery system and 40 PV panels to maximise energy efficiency and reuse as much solar gain in our home as possible. Because of this insulation and efficiency, our whole house is well-equipped to resist the high energy costs the UK is facing now. We're lucky not to be greatly affected by price rises as the import and export rates with Octopus Tesla Energy are set at the same level, 11.3p per KWh at present. With the







Tesla battery system in place our annual total energy bill is around £700, and from April to September we received between £20 to £35 each month because of the value of the energy exported. The rainwater harvesting and water efficient taps and showers mean our monthly water bills are around £5.

Is there a possibility you would ever undertake another project in the future? This house is our 'forever home'.

Is there anything you would do differently? We would involve Simon Orrells from Frame Technologies even earlier in the design process as he has the skills to fine tune our design into a workable project. What would your top tip be for other NSBRC Visitors about to embark on their first self build or home improvement journey? We would encourage visitors to think about what really matters to them, including the spaces they want, how the rooms are put together and the technologies they want to incorporate. Then they should begin the research; look at the magazines and visit the shows. Once you start, be prepared to be flexible because the fine tuning makes it yours.

Don't get hung up on something you've thought you've always wanted because on your journey you may discover something even better.

Information compiled in November 2022.



### **Essential Elements**



Educational Journey - Walk through our educational zones, covering the six major stages of a building project. From footings and foundations to super-structure and services, our life-sized exhibits covering everything you need to consider when building your own house.



Professional Services Hub - The 'go to' hub for all your professional services and solutions. Including Architects, Project Managers, Surveyors, Building Control, Energy Assessors, Timber Frame Manufacturers, Design Solutions, Landscape Designers and Health & Safety.



Potton House - Artfully combining the best of tradition with modernity. The Ruskin House, from Potton's Renaissance collection, is sure to become a design classic.



Renovation House - The Renovation House is typical of a property built in the inter-war year and has clearly had very little maintenance done to it. Listen to the audio guide as you progress through the construction site.



Land Finding - PlotSearch is the UK's largest and most accurate database of genuine self build land, renovation and conversion opportunities.



**Financial Planning** - BuildStore Mortgage Services is the UK's leading provider of exclusive mortgages for self build, renovation and conversion projects.



**Trade Village** - Visit over 200 company stands showcasing their products and services to see how they can help you with your project. Simply scan the companies you want to hear from.



Help Desk - Our team of independent experts are on hand to offer free advice and support on every aspect of your project



### Ordering Product Information

Once inside the Centre you have access to vast amounts of information that will be useful to your project. Rather than picking up brochures you can collect what you need electronically. On entry to the Centre you will be issued with a bar-code scanner personalised with your visit ID – similar to the ones used in supermarkets.

There are product information signs and 'Visitor Information Points' (in the Trade Village) allowing you to select specific product information, request a brochure or get the exhibitor to contact you. Within 7-10 days the information you requested will be sent.

#### To operate the scanner:

- 1) Position it approximately 15cm (6 inches) from the barcode
- 2) Press the button on the device
- 3) A red line will appear

- 4) Move the scanner until the red line is fully over the barcode
- 5) The device will bleep and a green light will flash to indicate that the barcode has been read

If you think you have scanned the same barcode more than once, don't worry, the system will only log one request.



### LAND SERVICES

# LOOKING FOR A BUILDING PLOT?

Key to any self build project is finding the ideal plot of land on which to construct your new home. For stress-free searching, and success, sign up to any of BuildStore's unrivalled land services, available at the Centre or online today.

PlotSearch from BuildStore is the UK's premier land and property finding resource for self-builders, renovators and small scale property developers. With thousands of opportunities to choose from it won't take you long to find your perfect plot of land or project!

## THINK PLOTSEARCH SUBSCRIBE FOR FREE TODAY

Call 0345 223 4445 Visit plotsearch.co.uk





### SITE INSURANCE & STRUCTURAL WARRANTY

#### BUILDCARE SITE INSURANCE

You need site insurance as soon as your planning has been granted and you're ready to start your project, and lenders insist you have adequate insurance before releasing funds to you.

#### **BUILDCARE STRUCTURAL WARRANTY**

Only a 10 year structural warranty will protect your project against a defect in the design, workmanship or materials on your self build or renovation project.

Get comprehensive and competitive cover for your project with BuildCare from BuildStore.

Visit buildstore.co.uk



### After planning your budget and finding land, raising the finance is probably the most important aspect of planning a self build or renovation project.

While some people have enough cash to build their house, most people need to borrow. This could be long term in the form of a mortgage, or short term where you are looking to repay your loan when you sell your current house post build.

BuildStore has the mortgage for you whether you are building your own house, renovating or simply looking for a better rate on your existing house while you plan your project.

- Higher lending percentages up to 95% on your land and build costs (compared with 75% with most lenders)
- · Purchase land with just online planning permission
- · Better cashflow through every stage of your project
- Guaranteed stage payments based on your build costs in advance, or arrears
- Expert help with costings and planning
- Stay in your current home as you build
- Choice of leading lenders, products and competitive rates

### YOUR MORTGAGE OPTIONS

Did you also know that BuildStore has a whole of mortgage market team Your Mortgage Options?

Whether you are looking to buy a home, remortgage your current home, buy or remortgage a house to let, BuildStore's expert advisers can help. With access to all of the best mortgage deals in the market, including many exclusives, we'll help you make an informed decision saving you time and money.

# Call **0345 223 4888** to speak to an adviser Visit **buildstore.co.uk**

Your home may be repossessed if you do not keep up repayments on your mortgage.

For self and custom build mortgages, we charge a fee of £295. £95 is payable on application and a further £200 on offer. For all other mortgages a separate fee policy applies.

# Thinking Sustainability and Building Quality Homes



### What is Sustainability?

The most commonly accepted definition of 'Sustainability' was made in 1987 when referring to future world development: 'Sustainable development is development that meets the needs of the present without compromising the ability of future generations to meet their own needs'. The concept of 'Sustainability' in practice is a broad church within which a number of social, economic and environmental issues are included.

The building industry is usually responsible for around 10% of the UK economy and so represents a significant impact on areas of sustainability. The industry's key zones of accountability are: Global warming gases from the energy it uses; The quantity of material resources it extracts from the earth; The environmental damage caused by material extraction, processing and construction; And the damage to health caused throughout the extraction, manufacture, use and final disposal of building materials.

# How does the building industry achieve higher levels of sustainability?

The industry can be more sustainable through adopting better principles and practices in the way it designs and constructs buildings. The way we design and build using the principles of 'Green Building 'can make a significant contribution, not only to reducing our collective impact on the environment, but also to our health and wellbeing in the places we work and the homes we live in.

#### But....

Like many another large industry, construction is very slow to change. Economically, the industry is notoriously volatile, so it's no surprise that change is seldom welcome or implemented. Most change is legislation-led through the Building Regulations and industry-related initiatives such as BREEAM; but some change is thanks to individuals and companies taking responsibility for reducing their own environmental impacts.



www.ecomerchant.co.uk info@ecomerchant.co.uk 01793 847 444

LOW-IMPACT, NATURAL AND ECO-FRIENDLY **BUILDING MATERIALS** 



Airtightness membranes, tapes, boards & accessories . Natural paints, stains & treatments Sheathing, sarking & racking boards • Natural insulation, wood fibre, wool, cellulose, hemp Lime & clay plasters, renders, mortars, putty . Landscaping, groundworks, water & drainage **Building shell materials** ...and much more

## Sustainability, Quality and Self Build

The core of the construction industry is the 'volume' house-building sector. So critical is the role of the dozen or so companies that make up this group, that their economic role in the GDP (Gross Domestic Product), is regularly cited in economic reporting as the 'weather vane' of all industry. Key to their success is their efficiency of production. They buy materials and erect and sell homes on an industrial basis that maximises profits. That they manage to do this, whilst actually selling arguably poorly performing, indifferently constructed houses with abysmal space standards, is thanks to a well-oiled marketing machine that consistently succeeds at selling a premium on image, location and affordability. Notably, when the national economic output is bleak, so is that of the builders, who stop building until recovery. This chronic 'boom and bust' approach to housing is one of the reasons that the UK fails to meet the need for more homes.

In stark contrast to the anonymity and indifference of industry-produced housing, the self-build sector delivers for its members well-built, well-performing, high quality and spacious homes. Increasingly their houses are made from materials and designs that put people, their health and their future at the centre of the process.

There are between 10 - 20,000 self-builds in the UK every year. This is less than 10-15% of all the homes built annually but may constitute as much as one third of new detached homes - this compares with 60% in Germany and 80% in Austria where self-build is the norm.

Despite their number, self-builders have and continue to make significant contributions to advances in house design and technology. In particular, in recent years, they have been responsible for the dramatic uptake of 'Green' features such as renewable energy and low environmental impact building systems. Outside of the self-build market, these are features that take several years to filter through to commercial housing developments.

There is many a volume house builder who looks upon his self-build cousin with envy. Shorn of the profit motive, but instead equipped with a will to build exactly for his/her needs, the self-builder is at liberty to choose the type of construction and the materials that the building is made from. In particular, the self-builder is uniquely enabled to choose freely from the wealth of materials now appearing on the market that are not only of very high quality, but also representative of a quickly growing market in the UK for 'sustainable' and healthy 'Green' products.



#### 'Fabric first'

As part of the UK government's first initiative in 2006 to tackle climate change, it published a voluntary code requiring new homes to add renewable energy devices to the buildings. This kicked off thousands of new businesses dealing in the installation of wind turbines, heat pumps and solar panels was probably no bad thing, but it was responsible for sending house builders off in the wrong direction.

Critics soon pointed out that the adding of energy-generating technology was usually doing not much more than covering for the poorly performing buildings they were attached to. The analogy to the policy was that of a leaking bucket of water: to keep the bucket full, it was necessary to keep pouring water into it - rather than fix the leaks themselves.



The code didn't change and was eventually eclipsed and abandoned. Instead building designers and developers worked towards design standards of their own adoption. The most well known standard, imported from Germany, is the Passivhaus standard which ensures that the way a house is built will deliver a heating requirement of no more than 15 kWh/m²/yr. This very low figure is achieved by careful design and the building fabric alone. For many already built Passivhaus homes, their heating systems have become largely redundant.

This emerging (in the UK) methodology of designing buildings to reduce their energy usage through building technology rather than adding renewable energy systems is known as 'Fabric first'.

# Characteristics of a 'Fabric first' approach is:

- High performance and high quantities of insulation.
- Maximum levels of air-tightness.
- Use of heat given off by the occupants and their cooking and electronic devices to help the heat the spaces.
- Optimisation of natural ventilation.
- Optimisation of solar gain through appropriately located windows.

 Sometimes using the thermal mass of the building to absorb excess heat.

In addition to high degrees of energy efficiency, the 'Fabric first' method provides a comfortable environment that makes few demands of the building's occupants. Where renewable technologies place the reliance on the occupier to operate the sometime complicated controls, a well-built energy efficient building has already done all the work for them.

## What to look for when choosing 'Green' building materials

'Green' building materials are products that have a lesser environmental impact than other materials that might be used for the same 'job' in the building. Apart from environmental preferences, Green materials are also usually associated with high levels of performance and safe user-friendliness.

Of course, not all the building materials we employ have significant damaging effects on the environment. Those that do vary from severe to mild and to sort one from the other it's useful to consult the GreenSpec website which provides information about the environmental impacts of materials at

www.greenspec.co.uk

There are usually plenty of alternatives, but the golden rule is to ensure that the products eventually selected can do the job demanded of them in a way equal to or better than the materials they are replacing.

It is notoriously difficult to clearly identify materials with a lesser overall environmental impact. Experts can take a lot of time in examining and assessing the potentially wide range of environmental properties contained within even a single building product.

However, when specifying an appropriate product or material, these are some of the key low impact and beneficial aspects to look for:

- Products that perform well and are easy to build with
- Materials made from renewable crops such as timber, wool or hemp.
- Products manufactured from abundant resources such as lime, clay or rock.
- Products that minimize the use of fossilfuel energy in the manufacturing process (embodied carbon).
- Materials which, as a part of their function, improve a building's energy efficiency.
- Manufacturing processes that don't pollute.
- Materials that are safe to use and dispose of or recyclable.
- Products containing recycled materials.

### The Healthy Home

Whether it be sleeping, eating, relaxing or working, we spend most of our day inhabiting our homes. Because of that time in a familiar space, we become adept at managing its environment. We are familiar with controlling lighting, heating and ventilation through simply throwing a switch or opening a window. Though the technologies have changed, the basic control actions are as they have been for generations.

Though the basic provision of light and warmth is unchanged, the contents of the air we breathe has altered over the last 50 years. We could now be dealing with a raft of possible toxins that if not sufficiently

designed and built to avoid, could lead to serious health issues. Perhaps not surprisingly, these changes have been brought about through the way we build and the materials we use.

The principle drivers behind the need to improve the efficiency of our homes began with the oil crisis in the 1970's since when we have set out to reduce our dependence on fossil fuels. In the last decade climate change has been added to the agenda. The combination of the two has had aggrandising effect on building regulations and the techniques we use to design and build.

For our homes the two main methods of addressing energy conservation are insulation and airtightness. We are used to using insulation in our walls and roofs; but now house builders have to learn the techniques of sealing openings in the building fabric to prevent warm air leaking out.

The result of sealing buildings could be that for many of us opening a window or just relying on the leaky nature of our buildings might not be enough to deal with the smelly, oxygen-depleted or damp air caused by everyday living.

Air contamination from materials we use in our homes is relatively new and owes its occurrence to the growth of synthetic materials. Ordinary products such as paints, floor finishes, timber-laminates, furniture, synthetic textiles, plastics and foams can emit a chemical cocktail including volatile organic compounds (VOC's) like formaldehyde, xylene, isobutylaldehyde, and organochlorides, aldehydes and phenols. Emissions from materials are known as 'off-gassing' and can result in higher, more toxic concentrations without suitable ventilation.

Sadly the most familiar aspect of an unhealthy buildings, damp caused by condensation, continues to blight modern housing. Most buildings show the effects of condensation to some degree – from water

appearing on the glass of cold windows through to damaging mould found on walls and ceilings.

The asthma linked to inhabiting in these unhealthy conditions is on the increase, caused by damp and mould, house dust mites and chemicals in carpets and flooring materials.

The direct solution to damp air is adequate ventilation, but there is also a technique of building that has gained traction in recent years. The 'Breathing wall' is one that uses 'Hygroscopic' materials and membranes together to allow moisture to pass from the interior through the wall to the outside air.

# Summing-up, improving indoor air quality (IAQ) is achieved by:

- Designing a ventilation strategy that can include simply opening windows through to providing mechanical ventilation. Above all, whatever strategy is chosen, it is vital that it is easy to understand and operate by the user.
- Considering the use of 'breathing walls' that help migrate internal dampness through to the outside.
- Avoiding materials that are suspected of off-gassing toxins.
- Thinking holistically about combining techniques of reducing humidity and pollution and toxins - adding up to a whole that is more effective than the sum of its parts.
- Using Green building materials from suppliers like Ecomerchant.

...and not forgetting the potential of indoor plants to absorb toxins and carbon dioxide.



### Top Tips For Going Green

Whether planning to build new from scratch or refurbishing, this is the time to incorporate sustainability into your project through design and the careful choice of materials. Getting it right will insulate you against spiraling energy bills, provide a durable long lasting healthy home and leave a lighter footprint on the earth.

The building industry generally acknowledges that self-builders build better quality buildings; In building their own homes, they are often keen to explore proven and beneficial systems that would not necessarily be part of a developer or volume house builder's package.

### So what are the key aspects of building to green standards?...

### 1. Using enough insulation - most buildings are built with too little

The more insulation you incorporate into the walls, roofs and floors of your home, the more heat it will retain. Insulation is probably the main element to get right at the start, so it's important to ensure the appropriate materials are used in the right way and in sufficient quantity.

#### 2. Design-in airtightness and ventilation

- 'Build tight, ventilate right'
Fewer gaps in your home's structural envelope mean less heat lost. Good air tightness maximises the efficiency of insulation and reduces fuel bills. With airtightness, ventilation is essential and needs careful design. Ventilation can be passive, mechanical or both.

### 3. Use the buildings thermal mass to best effect

The idea of thermal-mass is difficult to understand for most of us – so it's wise to get advice before using it. Materials such as stone, brick, terracotta and concrete can provide 'thermal mass'. Used with care, it can help moderate the internal environment throughout the day by absorbing excess heat from the sun or other sources and then releasing the heat back into the interior during darkness.

#### 4. Design for overheating.

Increasingly hot summers are a climate feature we all need to design for. Use wood fibre insulation, particularly in rooms in the roof, but also in walls to slow down heat transfer from the outside. Think about using shading for windows exposed to the sun in summer, but make sure they're not shaded in winter.

#### 5. Make the best use of natural light

Maximising the amount of natural light in your home reduces the need for artificial lighting. Windows are an essential element of the building's performance. Modern windows can be very efficient with whole window U values as low as 0.8W/m²K. 'Solar gain' can help heat the home.

#### 6. Choose Green materials

Green materials have a range of features and benefits not usually present in synthetic materials. A majority are less polluting, safer and recyclable. Most too can significantly out-perform synthetic oil-based products in aspects that are becoming more important as the UK warms-up.

### 7. Structural systems - choose your system early in the design process

Most construction techniques can be adapted to meet high levels of energy efficiency, but some lend themselves more immediately to hitting the highest standards.

This is where you will come across the expression 'Fabric first 'where the building contributes significantly to overall energy efficiency.

### Some of the most popular systems for self-builders are:

- Timber frame with timber, brick or render cladding
- Monolithic clay blocks and render
- · Brick and block cavity walling
- Cross-laminated timber (CLT) and cladding
- ICF insulated concrete form work

### 8. Deploy renewable technologies only after your shell design is complete

Self builders have led the way in terms of adopting renewable technologies to best effect, the golden rule here is design the building to do the work then match your energy needs to that level.

## Thanks to our sustainability contributors Sandy Patience & Will Kirkman:



Sandy is an architect, journalist and speaker. He is the editor of GreenSpec at: www.greenspec.co.uk - a site dedicated to delivering information about the design and building of Green Buildings.



Will is a co owner of Ecomerchant (a sustainable builder's merchant), writer and speaker and has been involved in promoting green construction for over 25 years.

# BUILD BETTER. REALISE YOUR DREAM.





#### BECAUSE YOU ONLY BUILD ONCE

Building projects are exciting. But organising them is a complex process. It's often unfamiliar territory - with a huge number of complicated choices and technical details to navigate. Building is expensive too, and it can be hard to find expert, impartial advice to protect your financial interests. CLPM can be there to guide and support you throughout your project.

#### HELPING YOU TO BUILD SMARTER

CLPM are 100% independent and we can be on hand to help and advise you - so you always make the smartest, most informed decisions. Successful building projects are down to 2 things - thorough planning before going onsite and constant monitoring during the work. We can support your decision-making from the initial design stages - right up until completion and help make sure your building project is a success. With CLPM by your side you'll not only get a better result – you'll enjoy your build and save time and money too.

### YOUR FLEXIBLE, AFFORDABLE PARTNER

Every project, and client is different, so we have a variety of discrete services to help you along the way. Unlike some, our fees are not a fixed % of your build cost. Instead we only charge for the time you want us to support you. We have a set fee for each individual task, or a specific fixed monthly rate -

based on the level of support you require. So, you can choose exactly what you want us to do – and what you want to spend.

### **GET IN TOUCH**

Phone 01923 896550 Email info@cl-pm.com

#### Independent Energy Efficiency and Heating Advice

CLPM can help future-proof your home by advising you on how best to heat your property and make it more energy efficient.

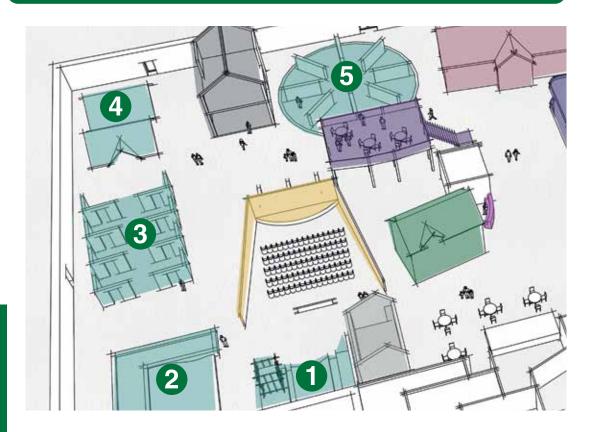
### • Estimating, Competitive Tendering, Contractor Appointment

Our Quantity Surveyors can produce detailed, bespoke estimates to help you budget for, finance or refine your plans. We can also help you find and appoint the best local team for your build.

### Contract Administration, Project Management and Ad-hoc Onsite Support

Once onsite, we can be there to support you and your build team. Our approach is extremely flexible and can be tailored to your needs and budget.

### **Educational Zones**







#### **PLANT & SITE SETUP**

Contains information on organising your site; providing good access; securing and storage of valuable equipment & materials.





#### **GROUNDWORKS**

This zone is split into three exhibit areas:

- Foundations and excavations
- **Underground Services**
- Basements





#### **WALLS & STRUCTURES**

Explore eight construction choices for the structure of your new home. Sponsored by British Gypsum.



#### **ROOF ZONE**

View four roof solutions and assess the range of external roof coverings on display.

- Green Oak
- Structurally Insulated Panel
- Attic Truss
- Fink Truss





#### **FINISHES ZONE**

View a wide range of internal finishes. Options include stair, floors, windows and doors. Sponsored by Pietra Wood & Stone.



### Plant & Site Set Up Zone

### Let The Building Begin!

When you have found your plot and obtained planning permission to build your dream home, the journey begins in earnest. Your plot will probably look quite daunting, either overgrown, scruffy or with an existing building that need to be replaced. You will be amazed at how quickly your site will progress, but it's important to plan ahead because things are going to get very busy very quickly.

Start as you mean to go on and ensure you run a safe and orderly site. Construction (Design & Management) (CDM) regulations covering health and safety in construction changed in 2015 to encompass domestic clients, previously exempted from the CDM regulations. If you are using and architect or designer and a main contractor, they will automatically pick up your CDM responsibilities but if you are hiring the trades and managing the project yourself, you need to read up on the regulations. Go to www.hse.gov.uk and download a free copy of The Absolutely Essential Health & Safety Toolkit (INDG 344).





Managing your own self-build? Need to stay organised and avoid common self-build pitfalls? No budget to hire a project manager? We can help with that.

**Four Steps Ahead** is a revolutionary new project management software designed specifically for self-builders. It condenses the knowledge, experience, and processes developed by Four Walls Group over two decades into a handy tool you can take with you anywhere.

Scan the QR code to find out more





Save on your build, buy Seconds



01544 260 501 • LD8 2UF

Plasterboard laminates



### **Site Preparation**

**SERVICES** - Speak to your service providers to arrange connection of water and sewerage, electricity, telephone and (if available) mains gas. A temporary supply for water and electricity will be very useful during the build and can be connected to the house as it nears completion.

**ACCESS** - Create a new access to the site if necessary and lay hardcore or chippings as a temporary hardstanding. Heavy vehicles will soon churn up bare earth.

**DEMOLITION** - If you are demolishing an existing structure, use a specialist contractor and make sure asbestos checks have been included in the contract. It's advisable to use the same contractor for demolition and groundworks.

**SITE OFFICE** - You will need a site office. Either hire a purpose built item or improvise by using a garden shed or an old caravan. **SECURE STORAGE** - Hire a suitable container to keep valuable tools and materials safe. Keep flammables in a separate safe store.

**SANITATION** - A Portaloo will be required. Agree with the builder who is providing this.

**TOP SOIL** - Keep the topsoil in a pile out of the way when the site is levelled so you can use it again. It's expensive to replace.

**FINANCES** - Make sure your finances are available and that you have access to the funds.

**ADVISE NEIGHBOURS** - Let neighbours know you are about to start and let them have your contact details and those of your site foreman so that any problems can be resolved quickly.

If you are using a main contractor, they will probably organise all of the plant, tools and services such as scaffolding and setting out equipment, but check that this is part of the contract to avoid delays. If you are providing the plant you will probably consider hiring the expensive items such as excavators, mixers and storage cabins but when it comes to hand tools, power tools and useful equipment like wheelbarrows and ladders, you will never have a better excuse to buy good quality equipment that will last for years.

Before you start, organise the site so you know where plant, materials and site offices can go. Remember to leave an unloading area where bulky items can be offloaded and think about how vehicles will access the site safely. A few sheets of ¼" steel plate can come in handy for bridging trenches or covering exposed manholes during the build.

Some sort of fencing, such as Herras fencing shown enclosing this zone is a good idea, especially if you are building in an urban environment. It won't keep out a determined thief, but it will show where the dangerous areas are to curious observers.

Before you start, make sure you have planning permission in place and that all conditions that must be addressed before work commences have been satisfied with you local authority. You must also notify building control at least 48 hours before you plan to start work on site.

One last thing: setting out the house is critical, so make sure it is in the right place according to the planning permission. Changing things after the foundations are in is expensive and time consuming!



### Site Management

**WASTE** - Disposing of spoil or demolition material off site is expensive. If you can use it on site for soakaways or infill, you can save considerable sums in landfill tax.

**DRAWINGS** - Keep a master copy of the construction drawings available in your site office and make sure old versions are kept well away.

**SITE DIARY** - A site diary is a useful way of noting down what's happening and when deliveries are scheduled.

PERSONAL PROTECTIVE EQUIPMENT

**(PPE)** - Buy a few hard hats, gloves, ear defenders and goggles for use by visitors to the site. Make sure everyone on site uses them.

**SUPERVISE CHILDREN** - Children love building sites, but they are dangerous places. Keep them closely supervised at all times.

**CLEAR UP** - One of the most useful things you can do is tidy up the site each day. Rescue usable materials and place rubbish in the skips.

**TRENCHES** - Keep out of trenches more than waist deep unless they are properly shored.

**CONCRETE** - Wet concrete burns if left in contact with skin. Wash off immediately – and don't let wet concrete get in your wellies!



### **Insurances and Warranties**

SITE INSURANCE - Check that your builder has his own employers and contractors allrisks insurance in place. You should also take out site insurance to cover loss due to theft, fire or weather, as well as public liability and employers liability to cover anyone working for you on site. Site insurance will usually cover the contents of site huts, caravans and offer legal expenses cover.

**STRUCTURAL WARRANTY** - Your mortgage lender will insist on you having a 10-year structural warranty in place. This is effectively an insurance policy that will cover defects arising from construction. Even if you are a

cash builder and have no plans to sell, if you do find you have sell the house in the first 10 years of its life to someone who does need to borrow, a structural warranty will be required. It makes sense to get one.

ARCHITECTS' CERTIFICATES - Some lenders will accept an architects' certificate as the basis for lending, but be aware that this is not the same thing as a structural warranty. If there is a defect, you will have to sue the architect or designer for negligence against their professional indemnity insurance, which can be a costly and protracted exercise.



# **@** Groundworks Zone

### Foundations & Floors

This zone will show you full-sized exhibits of the main foundation and flooring options available to you.

Ground works are a tricky part of your build because at the early stages, you have no idea what they are going to cost. The foundations you will require depend on a number of factors: what you are building, site conditions and what the soil conditions are like. The first step is usually to ask your local building control officer for advice as to what sort of foundations might be required in your area. They will have experience from other construction projects nearby and will usually have an idea what to expect. They may ask you to dig a 1m deep hole in the ground near to where the dwelling will be located so they can see what the actual conditions are like. Often, this is all that is needed but if there is any doubt, you may well have to engage the services of a soil investigation company to undertake a more in-depth investigation to determine what is down there.

The good news is that just about every soil condition has a foundation solution, but the solutions can vary greatly in cost depending on the stability and strength of the underlying soil or rock. In an ideal situation, the conditions are loamy soil, compacted sand or gravel which are ideal for simple trench foundations and you require no more than the approval of the building control inspector to proceed. However, on some sites the composition of soil is complicated with a variety of strata and materials that require detailed analysis and the creation of a bespoke solution by a foundation specialist.

The main things to watch out for are sloping sites, the presence of trees and what is generally referred to as 'bad ground', which might refer to shrinkable clay, made up ground like in-filled quarries or unstable ground caused by past excavation, mining activity or water levels.





### **Problem Sites**

**CONTAMINATION** - Some sites such as old petrol stations and industrial areas may have contamination issues and remediation may be required. Bioremediation using bacteria can be used to clear hydrocarbon contaminants. However, chemical or heavy metal contamination may require complete strip back, disposal and replacement of the contaminated soil.

TREES - The presence of trees, particularly thirsty varieties like willow and poplar combined with clay soils needs to be considered. Cutting trees down can also have an effect because water once taken up by the trees can be absorbed by clay soils and expand. The solution usually involves deeper trenches or, if trees are close, piling to avoid damaging root systems.

**CLAY** - Clay expands when it is wet and shrinks when it dries. This movement can put tension on concrete foundations, which can lead to premature failure. Some sort of compressible

barrier or slip membrane may be specified to line trench walls and mitigate any movement.

**MADE UP GROUND** - Usually refers to 'brownfield' sites containing old footings, drains and infill. Solutions can be as simple as using specially formulated concrete or as complicated as a fully piled foundation.

**SLOPING SITES** - Gentle slopes do not usually cause problems, but more severe slopes may require engineered solutions when building out of the slope and expensive retaining walls if cutting in.

**UNSTABLE GROUND** - Particularly found in areas of heavy mining activity. Usually countered by the use of raft type foundations.

**HIGH WATER TABLE** - A high water table means you will need pumps on standby when digging the trenches and you may need to dig deeper than usual or use a piled solution where concrete is poured as the auger is withdrawn.

In this exhibit, you can see examples of the sort of foundations you might expect to use on almost any self build project. In order of cost, these are the solutions you might consider:

### **Foundation Types**

STRIP FOUNDATIONS - 225mm of reinforced concrete is laid at the bottom of a 1.2m deep trench. Foundation blocks are built off this strip, then the external walls to the damp proof course. The cheapest solution.

**TRENCH FILL FOUNDATIONS** - The same idea as strip foundations, but the entire trench is filled with concrete. More expensive because of the extra concrete required, but arguably easier to use because external walls are built up from the top of the trench, rather than below ground. Probably the most commonly specified foundation type.

**DEEP TRENCH FILL** - If bad ground, clay or tree roots are found, you might have to dig deeper trenches until good bearing ground is found. Concrete is expensive, so the costs can rise significantly the deeper you go. If you need to go more than 2-3m deep, other solutions might be cheaper.

**RAFT FOUNDATIONS** - A large continuous reinforced concrete slab that sits under the entire building. If the ground moves, the whole house moves with it avoiding point loading on the concrete. Costs more because each raft must be individually designed and lots of concrete is required.

PILE AND RING BEAM - Holes are drilled with an auger to the required depth and filled with reinforced concrete. A concrete cap is fitted onto which a steel or concrete ring beam sits. The house is built off the ring beam. Often the most expensive option requiring engineering drawings and expensive plant. May also be specified to avoid damaging tree roots.

HELICAL SCREW PILING - A more costeffective piled option involves screwing immensely strong hollow galvanised steel screws straight into the ground. Can also be used to underpin buildings where the existing foundations have failed.

### **Flooring Options**

On top of the foundation exhibits you will see examples of typical flooring options that will form the oversite. The oversite is the flat horizontal surface on which the final flooring materials will be laid. The most common option used to be the ground bearing slab. whereby the area within the foundation walls would be filled with compacted hardcore, covered with a protective layer of sand called 'blinding' and then topped off with a layer of insulation and a poured concrete slab. However, it is more common these days to see a suspended 'beam and block' flooring system, which is quick and easy to dry lay (i.e. without the need for mortars or adhesives) on top of the foundation walls. Some of these suspended floor options incorporate high performance foam insulation blocks instead of standard foundation blocks to form the finished surface, greatly improving the thermal performance of the house.

#### **Services**

Think about where the services will enter the property and allow for suitable lintels or ducting through the foundations through which the services and drains can pass. Leave a drawstring in every conduit so cables and pipes can be pulled through when needed.



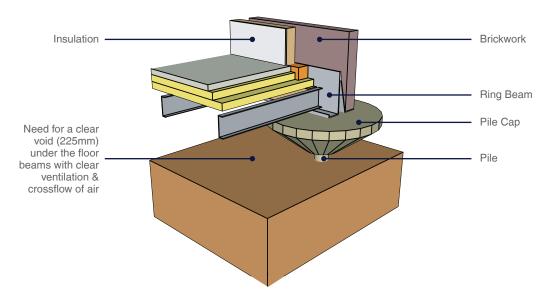


### Foundations & Floors

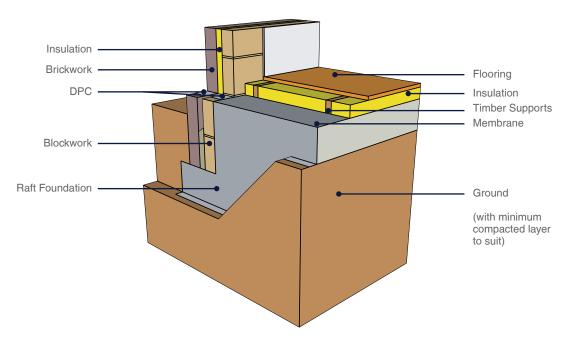
The exhibit shows four examples of foundation types. The strip, trenchfill and raft foundation exhibits each have two floor systems applied to them.

In the piled foundation exhibit there are three types of floor systems being demonstrated. The following graphics show see each of the foundation systems with one example floor type.

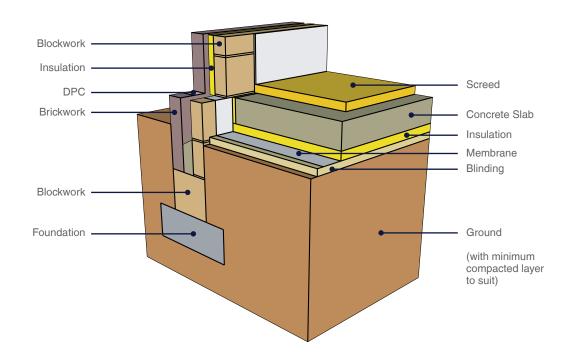
### Piled foundation with an insulated steel flooring system



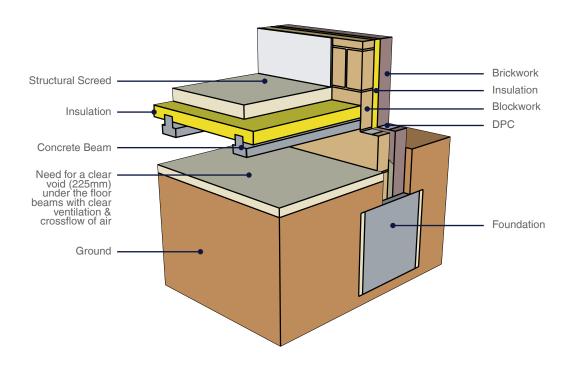
#### Raft foundation with a wooden floor



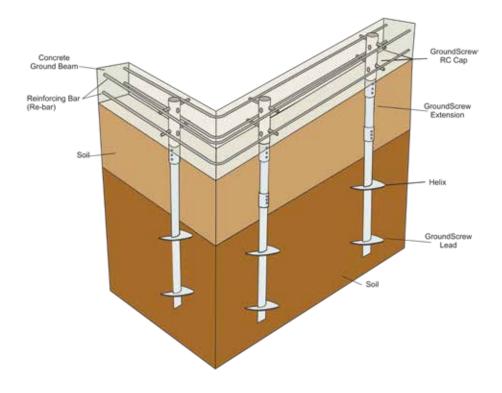
### Strip foundation using a ground supported screed floor



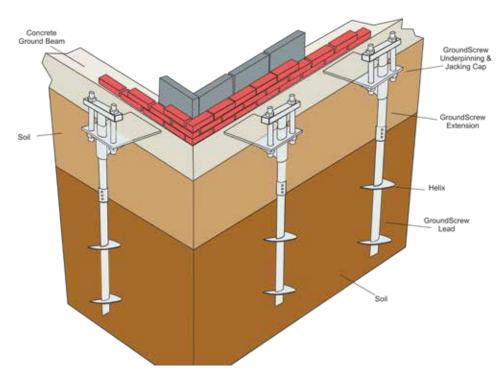
### Trenchfill foundation with a 'beam floor' structural screed floor



### **GroundScrew Reinforced Concrete (RC) Foundations - RC Cap**



### **GroundScrew - Remedial Underpinning - Jacking Cap**



### **Underground Services**

Underground services are an essential part of your home. A new house can't work without adequate drainage, energy and services connections, so you will need to think about where these will come from and how they will get to your property. In this zone, you can see how we have created a colour-coded 'underground map' of the services. At the far end of the exhibit, you will a large wall representing the external wall of a typical house. On one side, you can see the appliances commonly found inside your home and from here, you can follow each connection back through the wall and then underground through to where it connects with the incoming supply, tank or pipe.



### Using a Groundworks Contractor

Think seriously about taking on a specialist groundworks contractor, and you will certainly need Building Control approval for the design and works you intend to carry out. A groundworks contractor would usually be involved in the following areas:

- ✓ Creating entry to the area
- ✓ Clearing the site
- ✓ Setting up access roadways and storage areas
- ✓ Topsoil strip away and its storage for reuse
- ✓ Levellina
- ✓ Setting out the house (in conjunction with a surveyor)
- ✓ Excavating trenches for the foundations
- ✓ Pouring concrete or installing the chosen foundation system and floor system. This may be done by specialist contractors. ✓ Installing damp-proof layers
- ✓ Preparing all the trenches for the services and their backfilling once installed
- ✓ Installing drainage, manholes and other underground systems
- ✓ Landscaping, driveways, pathways, patios

### Drainage

If you have access to mains drainage, then you will be expected to connect to it where possible. Part H of the Building Regulations deals with drainage and details the sizes, depths and gradients (or falls) allowed, so your Building Control Officer will be able to

advise what will be required. They will want to inspect the pipes and

trenches before they are backfilled and will also want to test the drainage system to make sure everything works as it should.

Sloping sites can present a problem, but most issues can be resolved by the use of specialist pumps to move waste uphill, or by creating tumble chambers or drop-downs within inspection chambers where downward slopes are the problem. However, in some cases site conditions simply won't permit connection to a main sewer or the distances involved my be so great as to make connection uneconomic. In these instances, an off-mains solution might be a better answer.

Off-mains solutions are not new, and the basic cesspool has been used for centuries. However, while still an option for some, the modern cess pool tank requires frequent emptying and is therefore costly to run. A more desirable option is to install a septic tank or, even better, a treatment plant. Treatment plants use the anaerobic bacteria found in septic tanks, but also use a powered rotating paddle to introduce oxygen into the waste so allowing aerobic bacteria to thrive as well. This combination of friendly bacteria ensures that most of the waste is consumed within the tank so further maintenance is minimal. You do need to have free-draining ground and you have to be careful about what goes into the tank so that the bacteria that do the work are unharmed, but if installed correctly, these systems are hygienic, unobtrusive and comparable to being on the mains.

#### Surface Water

Surface water is not permitted to drain into foul sewers. Recent regulations aimed at reducing flooding also insist on using Sustainable Urban Drainage Systems (SUDS) for driveways and hardstandings. Permeable systems prevent surface water running back into the road and overwhelming public drains.



- H1 Foul water drainage
- **H2** Waste water treatment systems and cesspools
- H3 Rain water drainage
- **H4** Building over sewers (public & private)
- **H5** Separate systems of drainage (foul water and surface water)
- H6 Solid waste storage ("Bins" & "Recycling")

### **Rainwater Harvesting**

It's rather odd that we spend a fortune on buying treated drinking water then use it to flush our toilets with! Rainwater is a free and plentiful resource in the UK, so another popular option for self and custom builders is to fit a rainwater harvesting system. The water is held in underground tanks and pumped into the house where it can be used to flush toilets, run washing machines, water gardens or to wash cars. Water from driveways would not be diverted into these tanks as it risks being contaminated by oils and greases. Some high-specification sustainable houses extend this principle even further by reusing 'grey water' as well. Grey water is the lightly soiled water from sinks and showers and can be made reusable by passing it through a series of filters. Again, because of the risk of contamination from oil and fats, kitchen sink water would not be used for this. It is important that the water in these systems is clearly marked so as to avoid confusion with any potable water supply.

### **Energy**

We are slowly moving towards creating energy efficient houses that are so well insulated and airtight that the need for additional sources of heat is reduced dramatically. However, most new homes will need to have some form of central heating in the form of traditional radiators or warm-water underfloor heating, and that will require a boiler of some sort to supply the heat and domestic hot water on demand. Mains gas remains the cheapest and easiest energy source for most, but in

rural areas where gas is less common, an alternative energy source may be required. Liquid Petroleum Gas (LPG) and oil are the most common alternatives but fluctuating prices and concerns over environmental impact lead many self-builders to choose a greener option. Biomass boilers, air source and ground source heat pumps offer a popular and effective alternative but must be correctly specified and installed. If you are thinking of installing a ground source heat pump, then this will need to be planned at an early stage as you will need to establish where the underground pipes or boreholes required will be situated. Although these alternative energy systems often cost more to install than standard gas or oil systems, the government's Renewable Heat Incentive scheme (RHI) has been created to help offset the additional costs involved.



#### Definitions

**SUDS** - Sustainable Urban Drainage Systems. Legislation designed to prevent flooding caused by surface water entering public drains.

**FALL** - The gradient of a drain to ensure free running within the pipes.

**INVERT** - The depth of a manhole or inspection chamber.

**SOAKAWAY** - An underground chamber where surface water is collected and from where it can disperse into the ground. The simplest are simply pits filled with rubble and covered over with geotextile material and topsoil.

### **Basement Stats**

A basement can increase accommodation by an additional 50 per cent, permit a larger garden to be incorporated into your house plot and offer the builder an economic, speedy and thermally efficient solution to increasing your home's living space.

Because of the cost of land nowadays and because so many people choose to work from home, the choice of a basement to maximise the space within the footprint of your new home is becoming far more popular. Whilst this can be done retrospectively, the logistics and therefore the cost is astronomical. Even if the budget doesn't stretch to fitting out the basement with cinema, office, gym or swimming pool; it makes absolute sense to form the structure at the groundworks phase of your build.

Where ground conditions may otherwise have involved deeper foundations, a basement will capitalise on this. There are a variety of basement construction options such as masonry, poured concrete and pre-cast panel basements. There are all sorts of add-ons you can consider like light wells for natural illumination and ventilation or an external stairwell. Most are built on site but increasingly pre-fabricated options can speed up the process and provide specialist solutions.

With traditional construction methodology, a basement requires reinforced masonry or in-situ concrete walls plus internal plastering and external sealing (or tanking as it is known). Such a basement can take months to install, whereas a basement made from precast concrete panels can be installed in a few days, such as the one shown in our exhibit.



### Design Considerations

- ✓ External staircase? If the basement is designated as habitable space it must have a secondary means of escape.
- ✓ Getting light into the basement? Is it fully or partially underground? Is the site flat or sloping?
- ✓ How big? It is usually more economic to include a basement under the foot-print of the whole ground floor.
- ✓ Using the basement Cinema rooms, swimming pools, gym, home office, utility space
- ✓ Ventilating the basement. Windows, light-wells or mechanical ventilation.





### Basement Construction

MASONRY - The basement walls which have to retain the surrounding soil, are built in either solid or hollow concrete blocks reinforced and with a concrete in-fill.

**INSULATED CONCRETE FORM-WORK -**Hollow polystyrene interlocking blocks laid

to the shape and then filled with poured concrete, with reinforcement where necessary.

POURED CONCRETE - The walls can be shuttered with suitable form-work, usually plywood, before being cast in poured concrete with reinforcement rods set within it.

PRE-CAST CONCRETE PANELS - These are pre-fabricated off-site using waterproof concrete and then craned into place and sealed together to form the structure.

Some situations are so wet that water should be anticipated continually and your basement design will act like a reverse swimming pool.

All basements need to be waterproofed or tanked. Pre-cast concrete basements already have the tanking built in, but it is normal for a site application of additional tanking to be made. This can either be external or internal (occasionally both) and can be in the form of an applied liquid, proprietary tanking material or sticky sheets of bituminous material.

Alternatively, a corrugated lining to walls and floors can channel incoming moisture to a sump, from which it is then pumped to the drains. Both systems can be used in tandem.



### Information for Specialist Basement Suppliers

- ✓ Scale drawing or sketch of basement with full dimensions.
- ✓ Ground floor plan.
- ✓ Method of superstructure construction (traditional, timber frame etc).
- ✓ Site plan showing access, trees, pylons, overhead cables.
- ✓ Road access to the site for large. articulated lorries.
- ✓ Soil investigation report.
- ✓ Line loads on basement walls and floors.
- ✓ Status of planning permission, the timescale of the build, party wall issues etc.

New basement design can include continuous membranes underneath your structural slab, jointed with a vertical membrane around the perimeter of the basement. Porous material around them deals with ground water, which may also involve a pump.



### Basement Tips

- ✓ Basements should always be designed by a specialist company or an engineer.
- ✓ There is an argument that tanking can never be totally guaranteed and that a sump and pump system either alone or in tandem is preferable.
- ✓ Soil types and, in particular, water tables can have a profound influence on cost.
- ✓ Basements do not come cheaply they will always cost at least as much as any other part of the home.
- ✓ If the basement shows above ground level it may be possible to incorporate high level windows for light and natural ventilation.
- ✓ If the basement is completely below ground, then thought must be given to its ventilation by mechanical means.
- ✓ Basement constructions have a built-in thermal capacity, which may still need augmentation.
- ✓ If possible, consider the use of light wells to provide natural light, ventilation and means of escape.

# 3

### Walls & Structures Zone

### **Building Systems**



One of the main choices you will have to make is which building system to use. The building system is the method used to construct the superstructure of the house and is usually, but not always, made up of an inner and outer leaf. The inner leaf does the work, holding up the floors and the roof, while the external leaf is there to add aesthetic appearance and to keep the weather out. Some modern methods of construction use a 'monolithic' construction whereby a single waterproof wall does the job of both leaves.

In this section, you will see examples of 8 of the most popular building systems available, including some of the newest innovations.

There are no right or wrong choices, but there are systems that are more suitable for different projects and will have an effect on the planning, budget and performance of your new home. The vast majority of self builds are constructed using traditional masonry or a variety of timber framing, but as we move to requiring higher performing houses, there is more focus on the insulation and airtightness offered, leading to a rise in the use of modern methods of construction (MMC) such as Insulated Concrete Formwork (ICF) and Structural Insulated Panels (SIPS).

#### **External Finishes**

The external finish you choose will be subject to a number of factors, not least planning if you are building in a sensitive area such as a conservation area. Almost every external finish, from bricks, stone, tile, render and timber cladding can be used on any of the systems subject to obtaining planning consent. The monolithic systems often employ brick or stone 'slips' glued onto the external walls and pointed as for a standard masonry finish, making it almost impossible to tell the difference between a traditional method of construction and any of the MMCs on offer.

#### Off Site Fabrication

There has been a boom in self builders' options for pre fabricated buildings manufactured off site and delivered to your plot for erection in a matter of days. There is a price premium to pay for this option, but the quality, performance and speed of construction are often unbeatable. When using off-site prefabrication, you will need to do all your planning beforehand as it is difficult and often expensive to make changes once manufacturing has started.

#### **Intermediate Floors**

Any floor above ground level is called an Intermediate floor and one of the most irritating aspects of new mass-market homes is squeaking floorboards!

The good news is that we have several options to solve the problem. Squeaking floors are usually the result of shrinkage in solid timber joists as they dry out and change shape. By using engineered joists

made from laminated timber and fabricated boards or open web spacers you can banish squeaks forever.

If you are using a masonry building system, you can also consider using concrete beam and block flooring which has the added benefit of increasing acoustic insulation and allows more flexibility with upper floor room layout as the whole floor becomes load bearing.







# Stone wool: the natural choice for your project

When designing your home and thinking about energy efficiency, the building fabric is a great place to start, ensuring you choose the best performing materials so that less energy is needed to heat or cool your property.

Insulation is at the heart of a 'fabric first' approach – and for good reason. According to independent calculations by the Energy Savings Trust, fitting 270mm of insulation in a uninsulated loft could save up to 1310kg of CO<sub>2</sub> per year in a detached home.

#### The power of stone

Insulation can come in many forms and material types, so when choosing a product for your project, make sure you're clear on your priorities and what you want from your insulation material.

Stone wool insulation for example, is not only a great insulator but provides acoustic and fire protection too, as well as breathability. Made from volcanic rock, one of the most abundant natural materials on the planet, it can also be recycled and re-used.

#### Natural fire protection

ROCKWOOL stone wool is made from natural volcanic basalt rock that is inherently non-combustible. This means our insulation can withstand temperatures in excess of 1000°C and if exposed to flames, will not fuel or spread a fire, nor contribute significant amounts of toxic smoke.

#### Sound absorbent by nature

Stone wool insulation can be used to significantly reduce the noise transmission thanks to its open porous structure that traps sound waves. Suitable for both external and internal walls, stone wool insulation can limit noise from outside, but also between spaces, which is ideal for busy homes and hybrid working.

#### Solid as a rock

Just like stone, these inherent natural benefits and thermal performance are long lasting and don't degrade over time. In tests on materials from real-life construction sites, stone wool has shown to retain its insulating properties for more than 65 years without a drop in performance<sup>1</sup>. Stone wool is also unaffected by weather, humidity and temperature changes, meaning once fitted, you can simply get on with enjoying your home.

Learn more about ROCKWOOL stone wool insulation, including our products for a range of building systems, at rockwool.com/uk/self-builders or by scanning the QR code opposite.



# For a warmer, safer and quieter home



ROCKWOOL stone wool insulation goes beyond thermal performance, giving you natural fire and sound protection too.

Visit our dedicated self-build portal to:

- See, hear and learn about the benefits of stone wool through immersive demonstrations
- Discover our range of insulation for every area of the home and for a range of building systems
- Access tools and resources to help design, plan and build better

Visit now:



rockwool.com/uk/ self-builders





#### **Internal Partitions**

With timber frame, the usual option for nonstructural partition walls is timber studwork with a dry-lined plasterboard finish, although metal 'U' Chanel is becoming a popular and economic alternative.

In sound sensitive areas, consider allowing for additional mineral wool insulation or double skinning the plasterboard to improve performance.

If using a masonry system, like ICF or Thin Joint with beam and block intermediate floors, you can consider block partition walls upstairs for added acoustic insulation.

**Other Options** 

We don't have the space to show every alternative building system here, but some systems are gaining in popularity and becoming more mainstream. Straw bales can be used for natural insulation and can even be used for structural walling with additional preparation.

Traditional building methods such as cob and rammed earth are returning into use as they utilise natural materials found locally and epitomise the ethos of low-carbon construction. Traditional building also means a return to traditional finishes, so to keep these buildings healthy, breathable materials such as lime plasters and lime washes are used instead of modern gypsum plasters and renders.

For more information on alternative methods of construction, look out for one of the regular ECO days held at the Centre.





#### **Building Systems**

TIMBER FRAME – Perennially popular with self builders because of the low cost, speed of construction and ECO credentials. Good for hiding service pipes and wiring out of sight.

PASSIVE HOUSE – Our exhibit shows both a masonry and timber approach to achieving Passive House levels of construction. Passive House demands high levels of insulation, almost total air tightness and a mechanical ventilation and heat recovery system to meet certification standards.

**GREEN OAK FRAME** - Beautiful, natural and reassuringly expensive, green oak guarantees a unique home everytime. However, it's a challenge getting this traditional method of construction through modern regulations so careful planning is required.

ICF – 'Grown up lego' is a term often used to describe ICF. A monolithic method of construction using hollow polystyrene blocks filled with poured concrete, ICF offers incredible levels of insulation and airtightness together with a rapid, low-skill build process.

**DURISOL** – A more environmentally conscious version of ICF that replaces the polystyrene with recycled timber but retaining most of the benefits. External finishes and internal plasterboard are easily fixed to the finished wall making for a simple construction popular with DIY builders.

**STRUCTURAL STRAW PANELS** - take all the advantages of straw bale building to the next level, where its modular system is easy and fast to construct - insulated, passivH certificated

and healthy houses can be erected in just a few days. Exceptional thermal performance and exceptional environmental credentials.


TRADITIONAL MASONRY – We have two masonry exhibits on display, this one shows the traditional method using mortar and insulated blocks. While cheap and well known to all UK builders, it can be slow and messy and the quality of build is down to the skills of your builder. Take a look at the next exhibit to see how things have changed.....

THIN JOINT MASONRY – Look! No mortar! The thin joint system addresses the drawbacks of traditional build by using oversized insulated blocks and an adhesive rather than mortar bed. This speeds up construction times, increases the accuracy of the build but retains the solidity and thermal mass of traditional masonry.

SIPS – SIPS takes timber framing into the modern era by using cassettes of high-grade insulation sandwiched by Oriented Stranded Board (OSB) to make a strong, flexible and high-performing structure ideal for contemporary and ECO builds. SIPs roofs offer ready-made habitable living space in the loft.

#### CROSS LAMINATED TIMBER (CLT) -

Manufactured using sustainable softwood boards glued together to form a large-format panelised system (up to 12 x 3m). Typically, a watertight shell is constructed within 2 days (200m² house). Think high-performance: Thermal; acoustic; environment; speed; efficiency. Passivhaus standards are readily achievable.



#### **Building Blocks**

Bricks are the most commonly used material for external walls in the UK. The Brick Library provides a chance to look at nearly 300 types of bricks from a range of sources. There are also some tile and cladding displays.

#### **Bricks - A Quick Guide**

Modern metric bricks in the UK are sized to create a modular format. The standard brick size is 215mm x 102.5mm x 65mm (face x bed x end), which with a standard 10mm wide joint gives a working size of 225mm x 75mm. There are many types such as 'solid', 'perforated' and 'frogged'.

Bricks are categorised by use. Facing bricks present the external face to the home. Common bricks are a cheap 'fill' brick.



#### **Making Bricks**

There are different ways of manufacturing bricks:

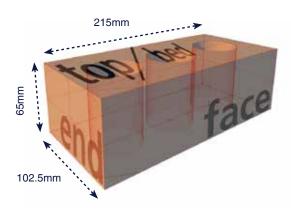
HANDMADE – Like stock bricks, hand-made bricks are made from a mould but as the process is not machine based, variations occur as the clay is less compacted and these bricks have distinctive creasings or 'smiles'! These types of bricks can be attractive but tend to be used on the higher end of the market due to cost.

#### **LONDON BRICKS OR FLETTONS -**

Made from Lower Oxford clay found in the South East. As the clay contains coal, the firing process is shorter and the resultant facing can show different effects. The shorter firing process reduces the costs of this type of brick.

**STOCK** – Manufactured by moulding from wet clay, dried and fired. Although the process is automated the bricks are generally more expensive than wire cut.

WIRECUT – Made on a continuous extrusion process and then cut with wire like a cheese cutter. There is a great variety in texture and colours; usually they are the cheapest as the manufacturing process is highly automated.



Engineering bricks are very resistant to the elements and are typically used below ground as well as retaining walls where strength is required. Other types include concrete or calcium silicate (used in areas where clay is scarce); reclaimed bricks (salvaged from old buildings and cleaned); and 'specials', which are basically anything that is not a standard shape. Bricks are further categorised by their durability. Their rating refers to their ability to withstand frost (F = frost rated; M = medium; O = not rated) and their soluble salt content, which affects colour over time.





#### **Roof and Roof Coverings**

Getting the roof right is important. You won't expect to be replacing a roof or it's covering for decades, so it's worth taking the time to research the very best options for your budget. In the Roofing Zone you will see examples of the most common type of roof construction, together with various options for roof coverings, rainwater goods, chimneys and flues. Don't forget to look on both sides of each roof section!

In the first Roof Zone section, you will see a green oak roof. This will be designed and manufactured off site for erection on site with the main frame of the house. An option for traditional masonry or timber framers is a cut roof, which is made on site from sawn lumber. While cheap on materials it is labour intensive, but using this method, it is possible to construct intricate roof profiles, dormers as well as creating living space if the roof is to be occupied.

Next you will see a SIPS roof. Structural Insulated Panels, known as SIPS, comprise a sandwich of high-grade insulation bonded between structural boards. These large panels are craned up to rest on longitudinal joists called purlins, making a ready-made room in the roof. Roof lights and windows can be incorporated during manufacture. Note how the whole of the triangular roof space can be used giving a contemporary feel.

Looking further along, if you are using prefabricated trusses but are considering using the attic as habitable space, think about upgrading to attic trusses. These are much stronger than standard trusses and are designed to leave the centre space clear and to take higher floor loadings. They cost a bit more, but installing these now can save thousands of pounds compared to converting a traditional loft later on.

Finally, you will see Fink trusses, easily spotted from their distinctive 'W' supporting framework. These are the cheapest option, and as such are not designed for habitation, but they are fine for light loft storage loads.







#### **Roof Coverings**

Your planning department will usually have the final say over what roof coverings you will be allowed, but there are many options to consider. We've shown some of the more popular options here, but you can choose from the following options:

**CONCRETE** - Large format concrete tiles are the cheapest option because they are inexpensive to buy and easy to lay. Small concrete tiles are also cheaper than plain tiles. They are heavy, though, so be careful when replacing a lightweight slate roof with these – check that the old roof structure is strong enough.

**PANTILES** - Clay pantiles are another inexpensive option. Cheap to buy and quick to lay, they are more curvaceous than concrete tiles and add an elegant look to a roof.

PLAIN TILES - Smaller format tiles in clay can be machine made or, at more cost, hand made. They are slightly more expensive per m2 and cost more to lay than large format because the work is more labour intensive. However, the effect is traditional and aesthetically pleasing. NATURAL SLATE - This traditional roofing material, made from metamorphic rock, will never go out of style. It is a natural product that has a lifespan of over 100 years. Whilst Welsh slate's reputation is well known in the UK, it is also possible to import quality natural slate at a good price from places like Spain, as they have the world's largest metamorphic reserves. STONE SLATES - This traditional form of roofing in the Cotswolds can be very expensive because each slate has to be selected, gauged and fitted by hand. The stone slates shown

**RUBBER TILES** - These ECO tiles are made from recycled car tyres and unless you touch them, you'd be hard pushed to tell them from real slate. Cost effective and ECO friendly, they will last for decades.

STEEL ROOF - Traditionally associated with industrial buildings, coated steel roofs have become very fashionable with the rise of contemporary design. Steel is the most economic material to use, but more expensive versions can use non-ferrous metals like zinc and copper.

**THATCH** - Still a popular vernacular material. Warm in winter, cool in summer. Thatching needs regular maintenance, particularly to ridgelines, to maintain integrity.

METAL TILES - Standard tiles can only work well down to a certain pitch, usually around 22 degrees. Metal tiles are coated sheets of steel that look like clay tiles, but are nailed to the battens to prevent water ingress and lifting in high winds.

**SEDUM** - For a truly ECO solution, you could opt for a sedum roof. Be warned that this is not just a case of replacing tiles with plants – green roofs must be carefully designed and constructed to avoid leaks while keeping the plants alive.

Sarking felt (or sarking boards in Scotland) will be fitted between the tiles and rafters, and these days, it is usual to install a quality breathable membrane that permits natural ventilation and allows moisture to escape naturally. This reduces the likelihood of condensation issues if the attic is used as a habitable space.

here are reconstituted stone - they look

fantastic but cost a fraction of the real thing.



#### THE BEAUTY OF NATURAL CEDAR

#### Without the maintenance!

It's only natural to want a roofing tile that looks just as good as traditional cedar shake roofing...
but performs even better! That's why DaVinci Select Shake is moulded from real wood to ensure an
authentic appearance. And why it's manufactured with our proprietary composite formula to
create beautiful, weather-resistant tiles that provide exactly the look and color you want for
years to come... without the hassle of maintaining natural wood!





















DaVinci Select Shake composite cedar roofing is available exclusively at:



255 AGED CEDAR
263 AUTUMN
263 AUTUMN



#### **Roof Terminology**

**APEX** - the triangular section above the window in a dormer.

**BARGEBOARD** - Timber masking the cut bricks or cladding at the top edge of the gable, and the gable ladder. Also keeps animals out of the roof space & cavity

**BINDERS** - Timbers fixed laterally through the roof timbers to provide stability

**BRACINGS** - Timbers fixed diagonally up the slope of a roof and within the trusses prevents wind deflection

**CARCASSING** - The main structural elements of the roof

**CEILING TIE** - The member forming the base of the roof triangle

CHEEKS - The sides of a dormer

**COLLAR** - The tie at ceiling level between the opposing rafters

**DORMER** - A window projection from the roof plane

**EAVES** - The lower edge of the roof where it meets the walling

**FASCIA** - The board masking the ends of the rafter feet

**GABLE** - The pitched end of a roof or building **GABLE LADDER SECTION** - Producing an overhang at the verge

**HIP** - The sloping junction between the outside angles of two roof planes

**PLATE** - A timber used to support other elements **PURLIN** - Support running laterally beneath joists or rafters

**RAFTER** - The member down the rake of the roof **RIDGE** - The point of the roof

**SARKING** - Boarding giving racking strength to rafters (Obligatory in Scotland)

SOFFIT - Area beneath the rafters at the verge

TRUSS - A sectional roof component

**VALLEY** - The sloping junction between the internal angles of two roof planes

**VERGE** - The edge of the roof at the gable **WALL-PLATE** - Longitudinal member fixed at the top of the wall to receive joists, trusses or rafters.

#### Flat Roofs

The days of constructing a flat roof using bitumen felt, hot tar and a bag of chippings are long gone. These days, better and much longer lasting alternatives are available. Options include non-ferrous metals like lead, copper and zinc which, while attractive, can be expensive and can be attractive to thieves, especially when fitted to single storey extensions.

Fibreglass is also a good option to consider. Fibreglass makes a solid waterproof layer that will not degrade, although some consideration must be given to protecting it if it is to be walked on if part of a roof terrace. Protective 'promenade' coverings and walkways are available to ensure the covering is not damaged and stays watertight.

A modern and cost effective option is singleply thermoplastic membrane. Highly flexible and UV stable, this material looks similar to lead when applied. Intricate contemporary curved shapes can be covered and the chemical bonding process means that joints are permanent and waterproof.

Roofs like this are always constructed as a 'warm roof' with the insulation layer uppermost, just below the membrane. Fitting by a specialist installer is always recommended as the work will comply with Building Regulations and be covered by a guarantee.







After

## COUNTY FLAT ROOFING Tel: 0800 09 88 271 www.countyflatroofing.co.uk



#### WE'LL DO MORE TO MAKE YOUR GRAND DESIGN AN ASSET

Kevin Hodge, Managing Director of County Flat Roofing, Crafted his first single ply flat roof back in 1986. It still looks as good today as the day it was installed.

Since he decided to specialise 35 years ago he has constructed singleply roofs and manifested every clients vision on everything from humble abodes to stately homes, to traditional extensions and avantgarde architect designs.

A great flat roof, terrace, or roof garden is the combination of both art and science. County Flat Roofing has pushed the boundaries of discipline, to be sure of what's possible for you.

Not all single-ply membranes are equal in quality. Only a few understand the art of its installation like County Flat Roofing. We recommend you contact us early in your planning so we can advise on the subtleties of roof design that few appreciate in advance. Architects consult with us before they put pencil to paper as they are seeking certainty we can pull off their grand designs.

Choosing a company to build or refurbish a flat roof should be done with the same care you would choose your architect, building contractor, or landscape designer. Our policy is to consult with you from inception to order with no pressure. As well as from installation to after sales service with total care. A COUNTY FLAT ROOF IS NOT

JUST PRODUCT... IT IS AN EXPERIENCE!

- Members of the National Federation of roofing contractors (NFRC) Competent Roofer Programme...
- Key Personnel are Members of institute of Roofing (IoR)...
- Holders of SMAS Worksafe Certificate in relation to health & safety practices...
- Manufacturer approved installers of the highest quality single-ply membranes...
- Plus we have expert knowledge of **Building Regulations and guarantee** your installation will comply.









#### **Roof Furniture**



Guttering

Guttering makes sure that water is cleared away safely, either to a soakaway or to a rainwater harvesting collection tank. The cheapest guttering is usually plastic but will eventually fade and weaken with exposure to sunlight. More expensive systems that will last much longer and stay looking good are made of pressed steel, extruded aluminium or for the very best quality, cast iron. Steel and aluminium gutters can be anodised or resin coated in any colour you like to match your windows and doors and if you want the cast iron look but not the cost, heavy-duty plastic moulded gutters and hoppers are available. If you are in an exposed area, high capacity gutters may be required.

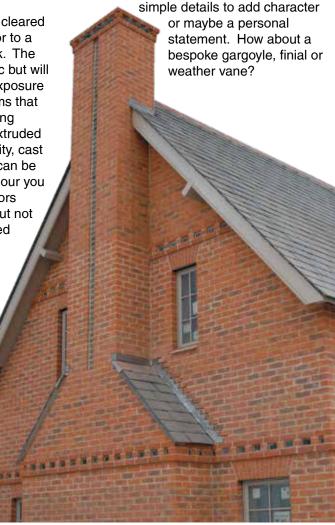
Chimneys

The need for chimneys has reduced as we rely more on central heating and flueless fireplaces. However, many of us like the idea of a fireplace as a focal point and while traditional open fireplaces are in decline, wood burning stoves have never been more popular so chimneys and flues are still much in demand. The

chimney is the external structure and the flue is the tubular sleeve within. When considering any chimney, flue, stove or hearth, seek the advice of a HETAS registered installer. And don't forget to cover the top of your chimney pot with a bird guard cowl. Jackdaws love building nests in chimneys!

#### **Features**

Various designs of fascias, soffits and bargeboards in MDF or low maintenance uPVC are available. If you really want the light to flood in, then you might consider a roof lantern like the one on display. You can also personalise your roof with











#### Cascade

#### The original alternative

At a fraction of the cost of cast iron, Cascade is the original alternative to a historic rainwater system, and is suitable for both refurbishment and new build projects. Ask us for samples today.

#### **Glass Rooflights**

#### Daylight for living

Fill your living spaces with natural daylight. Our sophisticated range of glass rooflights includes flat glass, circular glass, glass link and glass lanterns which are designed with energy efficiency and safety in mind, and engineered to your individual project needs.



#### **Dormer Windows**

Dormer windows add interest and character to a roof and are a great way of creating additional space following a loft conversion. On new builds, they can add considerably to the cost of a roof because most are made on site and are labour intensive. To save on costs, prefabricated dormers are available and examples can be seen on our exhibits. You can also see an extended rooflight that opens up to create its own balcony. If you don't need a full dormer but do need additional light, roof lights are a fantastic addition. Unlike vertical wall mounted windows, roof lights let in much more light as the Sun's rays can enter from all angles, not just from above so even a small roof light can have a significant impact. They are relatively inexpensive and are very easy to install, even in an existing roof.

When adding a dormer window to an existing roof, you may be allowed to do so under permitted development rights, but these vary from council to council and there are often strict rules on what can be done without formal planning approval, so always



#### PLANNING ISSUES MAY ARISE IF:

- You are in a conservation area. Most alterations in conservation areas require prior planning approval
- ✓ The proposed dormer extends above the general roof line
- ✓ The proposed dormer faces the highway. Dormers to a rear elevation are more likely to be allowed under permitted development
- ✓ The proposed increase in volume is incompatible with the existing house design.

#### **DESIGN CONSIDERATIONS:**

- ✓ Compliance with Building Regulations
- ✓ Insulation and impact on the overall performance of the house
- ✓ Waterproofing leadwork and flashings
- ✓ Drainage how will guttering and downpipes fit in with the existing house
- ✓ Sympathetic integration with the style of the original house, especially the existing roof.
- ✓ Ventillation. Trickle vents and eaves ventilation to avoid condensation issues.





Start your #myresidence journey today!

# The Original Timber Alternative

The Residence Collection can be the perfect solution for your self-build or renovation project; beautiful windows and doors that complement your home, whilst performing to the highest standards. A low maintenance alternative to timber and aluminium.

Find us on stand 206 & 207



PROUDLY MADE



IN BRITAIN

#### **Heating and Ventilation**

#### The Conversion of Fuel to Heat

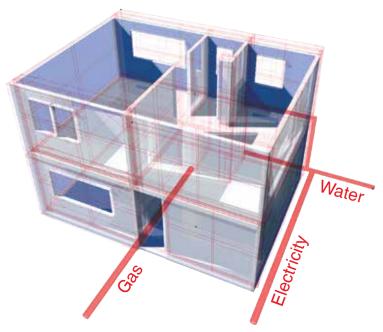
At the heart of any home is a boiler system, which may be a simple gas or oil boiler but also could be a ground source or air source heat pump or possibly even infrared electric heating. Your choice of boiler and system can have a significant impact on the efficiency rating and running costs of your new home and must ideally be designed, specified and commissioned to compliment the fabric of the building and the lifestyle of the occupants. Gas and oil boilers are given a percentage rating according to their efficiency in converting fuel to heat. The lowest ratings fall into Band D and the highest in Band A (+90%). Heat pumps have an efficiency of over 300% but they are not burning fossil fuels, they instead us electricity to drive a compressor that moves heat from the source (Air, ground or water) to a more useful place. The higher the temperature is that you are trying to create the harder the compressor must work and therefore the lower the efficiency. It is therefore prudent to design the fabric of the home to be as efficient as possible before specifying the appropriate technologies to optimise the property.

#### **Hot Water Systems**

Before deciding on the boiler and the hot water system it is useful to have assessed your hot water needs correctly — how many people are living in the house, how many bathrooms etc. For a quick calculation this can be assumed as the number of bedrooms plus one.

The typical system in the UK uses a copper or stainless steel hot water cylinder heated by coiled tubes from inside which transfer heat from the boiler to the hot water. The domestic hot water never passes through the boiler at any time — this is known as an indirect system.

The main water feed usually has a very good pressure these days so it is no longer required to have a gravity feed tank in the loft. The expansion of the water, as it heats up, is also accommodated by an expansion vessel plumbed close to the cylinder. This is known as an unvented system.





#### **Biomass**

Biomass boilers are often used for space and water heating as and alternative to oil or Lpg where high grade heat is required in larger properties or renovation projects where insulation is not feasible to install, and there is no piped gas. They use either logs, pellets or wood chips as the fuel and then store this heat in a large water tank or solid thermal mass. Logs require a degree of manual labour to load and clean and if sized correctly you would expect to burn one batch every 3 days, depending on the heat load. Pellets and Wood chips can be automatically fed into the boiler for a steadier heat supply. First check that you have a good source of fuel before installing a biomass boiler.





#### **Boiler Types**

- ✓ COMBI-BOILERS heat your home by hot water through radiators and heating circuits. These boilers instantaneous hot water only when water tap, shower, washing machine dishwasher is turned on, doing away with hot water storage cylinders and cold storage tanks.
- ✓ CONVENTIONAL BOILERS provide central heating by circulating hot water radiators and under-floor heating circuits. Hot water is provided by the boiler to a hot water storage cylinder; with the appropriate programme installed, your hot water requirements can be planned to suit your life-style.
- ✓ ELECTRIC BOILERS are quiet, easy to service and work by hot water passing electric heating elements. Some examples provide central heating and domestic hot water with the same degree of comfort and control as a gas boiler.
- ✓ BACK BOILERS usually found on 'Aga/ Rayburn type cookers or log burners they combine a lifestyle look with a boiler, or 'wet-back' heat exchanger behind and they provide hot water and heating depending on the plumbing design. It is critical to get the design of these systems right to avoid overheating and wasted heat.





#### Renewable energy, solar PV and related options

Solar technology is being developed all the time and there are now more options available than there were 5 years ago. As well as in-roof based panels (in a moulding) or on-roof panels (mounted on aluminium rails), or solar tiles - you can install a static ground based array in your garden, or a higher output solar tracking system which will generate power from sunrise to sunset. You may find it helpful to ask an installer for advice, but some systems are available as self install up to the electrical wiring stage.

For optimum results / output, you will need either an unshaded south and west facing roof, or an unshaded area in your garden. (A small amount of shade can be mitigated by the use of micro inverters.) Once you have analysed your current energy usage requirements (heating, hot water, lighting, cooking, EV charging, home working and leisure technology etc.) you can start working out how many solar panels might meet your energy requirements; possibly used in conjunction with other renewable energy technology options eg a heat pump, solar immersion diverter, ceramic core radiators, thermal storage and batteries.

#### Photovoltaic Cells (PV)

PV panels generate electricity from light, as opposed to solar thermal panels that need heat from the sun to make hot water. PV panels have no working parts, so they are very low maintenance installations, and have an average life expectancy of around 20 years. PV is the easiest way to generate renewable electricity in the home but due to the installation cost you need to make sure that you use the electricity generated in the normal running of the home.

As the technology advances, we are seeing PV tiles and integrated PV roofs. There is also the development of PV glass, which could replace large glazed areas. This technology currently benefits from the Feed in Tariff whereby the electricity produced is sold by you to the grid. Rates are continually changing and you only get the tariff that is current on the day the system is commissioned. It is therefore important to know what the tariff will be for your project before committing.

#### **Solar Thermal Water Heating**

Often referred to as Solar Thermal, Solar water heating systems use the heat from the sun to heat your domestic hot water. There are two types of solar thermal collectors/panels: flat plate and evacuated tubes. The evacuated tubes are more efficient but they are also more expensive. The rest of the system comprises a transfer unit (a high-recovery coil), a hot water cylinder to store the hot water and a controller that manages the flow through the panel and accommodates heat expansion. In the UK we use indirect solar thermal systems to protect them against freeze damage and also to pump the water through the system. In hotter countries the pump is not required because the power of the sun circulates the water in a thermo-syphon system.





#### **Underfloor Heating**

Underfloor heating has become extremely popular with self builders but it must be understood that it is not a one size fits all solution and also needs to have some early consideration to make sure it is deigned to work properly and also will fit into the space discretely.

There are 2 types of underfloor heating: electric and water. Electric underfloor heating is effectively a lot of electric wires (or film) that are laid in the floor and through resistance they create heat. The water systems have a lot of pipes buried in the floor and the pipes then get connected in a loop to a manifold and warm water can then flow through the loop.

On the ground floor the underfloor heating pipes get buried in the screed and your floor finish goes on top. The harder the finish the better. As the pipes are in the screed you only need to be sure that the screed is thick enough (and strong enough) to cover the pipes and not crack when heated. On the upper floors the pipes can be either under the decking and between the joists or installed as an overlay system where the pipes are placed in a grooved panel that is on top of the floor deck. You then put your floorboards on top of the deck. This method will improve efficiency but will take up space and could result in an increase to the floor level of around 45mm. This must be specified early so that the door frames can be adjusted and the stairs can also be fitted correctly.



#### Find us on Stands 141 and 142

- Triple glazed windows & doors
- MVHR
- Airtightness products

We've worked closely with homeowners, self-builders, architects and developers in the low energy field for over 30' years. Offering a wide range of products and services we can help make your low energy home build a reality.



greenbuildingstore.co.uk 01484 461705

#### Taking indoor air comfort to a higher, healthier level

Specialists in new build and strip back renovation projects. We'll design, install and maintain your home's HVAC solution. Giving you optimal indoor air comfort and energy efficiency all year round.

From heat pumps to solar PV, air conditioning to comfort cooling, intelligent hot water to battery storage, ventilation systems ... and so much more. Our team has the expertise and experience to select and install the best technology for your self-build project through our partnerships with leading manufacturers.



0800 001 6123 www.acsouthern.com sales@acsouthern.com Stand 73, NSBRC, Swindon



#### Infrared

Infrared radiant heating can be used as a target heating solution for specified areas or potentially as a whole house solution. Infrared radiant heat is an even heat that heats up objects rather than the air around objects. The radiant infrared energy passes inertly through the air and heats up people or objection contact thus creating radiant warmth (just like the sun) but at a slightly lower air temperature which is ideal for localised heating. Radiant heat reaches temperatures very quickly so warm up times are shortened thus saving energy. Radiant heaters can be used either indoors or outdoors and can be mounted on the walls (as pictures, mirrors or coloured panels) or the ceiling, such as in bathrooms.

#### **Radiators**

Central heating radiators are common features in our homes and it is important to make sure that they will do their job which is to heat your home. Radiators are available in many different shapes and sizes and there is a science behind specifying the right one. You may be forgiven for thinking that radiators were simply chosen according to the size of the window under which they were installed but each radiator has an output rating which is set according to

specific guidelines. If you buy a 2kW radiator then that is usually specified to give 2kW of heat if the average temperature in the radiator is 50 degrees hotter than the room temperature. Therefore, if the target room temperature is 20 Celsius then the average temperature in the radiator should be 70 Celsius. If the average temperature is lower, then you won't get 2kW. As an example, if the average flow temperature was 40 Celsius (20 degree temperature difference) then you would only get 600 Watts from the 2kW radiator. The temperature difference is referred to as Delta ( $\Delta$ ) T on the radiators and may have a kW or Btu rating. If you are planning to run the radiators cooler to save money then you will need to oversize them. The shape, size or design of the radiator does not really matter if the kW rating is correct. On older systems it is important to make sure that the radiator circuit is regularly serviced to make sure that the right additives are in the system to stop corrosion as well as making sure that the radiators are hydraulically balanced to ensure even flow of heat to all radiators in the circuit. For more information on this, you can enrol on the NSBRC Guide to Heating your Home at the NSBRC where we explore this in more detail.



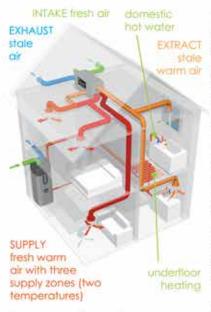
### CENTRAL HEATING IS SO YESTERDAY... THE FUTURE IS HPV TECHNOLOGY

THE HPV SERIES, SEES A HIGHLY ENERGY EFFICIENT SYSTEM REDEFINING LEVELS OF COMFORT, GIVING CONVENIENT DELIVERY OF HEATING, COOLING, HOT WATER & HEAT RECOVERY VENTILATION, WITH UNPARALLELED LEVELS OF RESPONSIVENESS.



The HPV system is a quiet heat pump located in your home, providing convenient space heating through rigid metal ducting to valve terminals in your ceiling. It requires no gas or oil, pellet storage space, ground-drilling, radiators or underfloor heating. It has two different heating zones for different floors and even has a third individually controlled supply duct if you want a bedroom at a cooler temperature, for a more pleasant night's sleep.

If more heat is required in certain rooms than others, additional heat is supplied through the filtered air in supply rooms, either via PTC terminals (heated valve elements) or radiant heating panels, so that you can have convenient, responsive individual room temperature control.



In summer the system reverses, providing cooling and it reduces humidity, so that you could feel a 4-5°C temperature difference.

HPV - efficient heating, cooling & heat recovery ventilation



heated ceiling elements/racliant heating panels for effective control



In an airtight and well insulated home, you need a healthy indoor environment to breathe. The HPV Series also ventilates your home by exchanging stale air, for fresh filtered air without traffic noise, pollutants, and pollen entering; useful if you're a light sleeper or Asthma/allergy sufferer.

During cold weather 90% of the heat is recovered from stale air and transferred to the fresh air, meaning you no longer lose heat through open windows or trickle-vents. Room temperatures remain pleasant and you save about a third on heating bills.

The HPW 300 unit is a 300L cylinder with integrated heat pump to provide all your hot water requirements. It can heat up to 20m² of underfloor heating, or accept it from solar thermal panels.

This heating and ventilating system can be over 600% efficient in comparison to a gas boiler at only 90% efficiency! Isn't it time to open your mind to a different way of heating?

#### main benefits

- energy efficient heating with typical COP of 3-61
   energy efficient cooling
- with EER of 4.5

  C 300L domestic hot wate
- Convenient control of heat with instant effect
- C constant fresh air filtered for pollen and allergens down to 0.01 microns
- heat recovery ventilation
- no separate heating system required

The HPV Series and HPW 300 are suitable in very well insulated and airtight homes. We will complete a room-by-room heat loss appraisal to check whether the HPV Series is right for you and your home.

Send us floorplans, sections, elevations and the U-values for the building envelope so you too can have the future of heating... now!



#### Our other products:

- heat recovery ventilation
- air-source heat numps
- compact service unit
- central vacuums

See our products on stand 58 and the attle of the Renovation House.

- +: 0345 260 0123
- e: Info@totalhome.co.uk
- v: totalhome.co.uk
- witter: @TatalHomeEnviro

#### AIR SOURCE HEAT PUMPS (ASHP)

With an air-source heat pump, you can reduce your heating bill by a third, slash carbon emissions and get a £5,000 grant! This is a heat source that can be 350% efficient, which doesn't need gas or oil to run and in well insulated renovations, can replace an inefficient boiler.

#### How does an ASHP work?

An air source heat pump sits outside and uses the heat from ambient air for heating and domestic hot water rather like a fridge, but in reverse. A pair of pipes from the ASHP serve your heating system via a buffer vessel and your hot water needs via an indirect cylinder. It is suitable for homes with a heat loss of approximately 5kW to15kW. An MCS certified specifier can advise you on the correct size ASHP as a house with a heat loss of 9kW would need a 12kW ASHP to produce enough heat at -7°C from a cold start.

#### What is the best heat emitter for an ASHP?

ASHP's run at a lower temperature than a boiler, so the best heat emitter to combine with an ASHP is underfloor heating (UFH) because it has a much larger surface area than radiators (see p96). However, in a renovation project where you might not be digging-up floors, or upstairs timbers might not be suitable to hold the weight of wet UFH, you can use fan-assisted radiators as heat emitters. If you already have standard radiators in your house, they could be large enough to provide sufficient heat, if not, then you may have to install radiators that have three times the heat output.





#### How efficient is an ASHP?

Efficiency is measured by the Seasonal Co-efficient of Performance (SCOP); how many units of electricity used, compared to the units of heat produced. With a typical boiler, the SCOP would be 0.9, whereas an ASHP typically produces SCOPs of 3 & 4!

#### **Government Grants for ASHPs**

To aid the decarbonisation of buildings. the government is encouraging selfbuilders and home owners (replacing existing fossil fuel systems), to install low carbon heating systems. They will provide £5,000 to overcome the upfront costs of installing an ASHP (or ground-source heat pump) under the Boiler Upgrade Scheme (BUS). Schemes entitled to support from the BUS must be in England or Wales and commissioned from 1st April 2022. To apply you will need to be the homeowner and have a valid EPC (Energy Performance Certificate) with no outstanding recommendations. The system must be correctly sized and fitted by a Microgeneration Certification Scheme (MCS) accredited installer who will also apply for the grant on your behalf.

#### Air to Water Heat Pumps

There are also air-to-water heat pumps which can take energy from the outside air and put heat energy straight into a water tank especially for your domestic hot water requirements. These units would normally be located in a plant or utility room, where the heat pump is integral to a tank of water. These heat pumps are so effective at the higher temperatures required for hot water, that COPs typically come out at 4.3.

#### VENTILATION

As you seal up and insulate your home more, so the indoor air quality in your home deteriorates. A constant cocktail of chemicals is emitted from curtains, sofas, laminates, cleaning detergents etc. Radon Gas, (the second biggest cause of lung cancer in the UK) mould, (caused by moisture from cooking and bathing) and Carbon Dioxide (from breathing) – all contribute to the air inside your home possibly having more pollutants, than the air next to a busy road.

#### Why Heat Recovery Ventilation?

Ventilating your home by poking holes through the skin with unfiltered tricklevents in window frames and noisy extractor fans in kitchens and bathrooms will not be adequate if you're really sealing it up. There are various methods of ventilating your home including Passive Stack Ventilation (PSV), Positive Input Ventilation (PIV) and Mechanical Extract Ventilation (MEV), but all of these are either uncontrollable, rely on air leakage, lose you heat or won't guarantee you enough fresh air. Still, these may be your only option to get some fresh air in your home should you be completing a renovation project.

However, Heat Recovery Ventilation or Mechanical Ventilation with heat recovery (HRV/MVHR) continuously extracts stale air out of wet rooms and draws fresh filtered air from outside whilst recovering up to 95% of the heat that you would normally lose through other types of ventilation.

#### What to look out for in an HRV system

Good HRV systems will be Passivhaus certified, have an automatic summer bypass (no heat recovery in summer months), trap pollen and allergens and save about a third on heating bills. They should also have CO<sub>2</sub>/humidity sensors and a controller ensuring the system is perfectly set up for your house and lifestyle with options such as a 24/7 timer, temperature monitor, boost function, data card, mobile app, cold weather reduced supply-rate function etc.

The best form of ducting is rigid-metal safe-seal, as it's naturally anti-bacterial, crush-proof, air-flows on paper happen in practice and mice can't nibble through it. Smaller bore plastic radial ducting is useful in renovations where ducting may be less easy to hide.

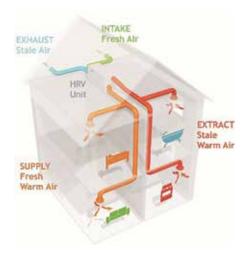
#### **Heat Pump Ventilation**

Even with the best HRV systems, there is still heat available to recycle. If you make your house airtight and well insulated, you may be able to take advantage of Heat Pump Ventilation (HPV) to provide a low energy heating solution as well. HPV integrates a micro heat pump within the HRV unit to harness even more energy from the outgoing air. It provides responsive individual room space heating, domestic hot water and some cooling too.

#### **Can't Install Whole House Ducting?**

If getting whole house ventilation ductwork into a renovation project is going to prove challenging, you can just extract air out of kitchens and bathrooms and connect ducting up to an air-water heat pump (on previous page). This will recover the heat and harness the energy in the air extracted to provide hot water, so there is at least no heat wasted from these rooms.

These units can also act as Mechanical Extract Ventilation (MEV) under Building Regulations Part F system 3.



How a HRV/MVHR system works

#### 5 Fin

#### Finishes Zone In partnership with



#### **Finishes Zone**



Once your main structure is completed the last stage of the build is traditionally called the finish or second fix, hence the name Finishes Zone. It is split into two main areas – the main one comprising of door, floor and wall finishes and then there is the stairs exhibit, off to one side.

The finishes to your house are very important and will give the impression not only of your chosen style but also the feeling of the quality of the build.

#### Windows & Doors

The choices of your doors and windows may to some extent be dictated by planning and performance considerations. However, a house that features a large amount of glass will be scrutinised to ensure that the insulation performance of the home is not compromised.

It is impossible to outline the choices here but consideration as to material, performance and desired finish is a factor – for example softwood windows are now pressure impregnated and treated to last around 30 years. Alternatively hardwood is more expensive and is often stained for effect rather than painted. When choosing metal, aluminium or steel windows, care must be taken to ensure that a thermal break is considered, to prevent what is known as cold bridging, which compromises the insulation of your house.

PVCu windows are popular as they offer a low maintenance solution, however you need to watch for discolouration and brittleness that can occur over time in cheaper varieties.



# Design Print Publish

# CONSTRUCTIVE MEDIA.



Studio • 01495 239 962 studio@constructivemedia.co.uk

**Production • 01495 740 050** production@constructivemedia.co.uk

www.constructivemedia.co.uk



The main entrance door is of key importance, and a sympathetic design to your house style is an obvious thing to get right. Issues to consider are the amount of glass, thermal sealing, acoustic insulation, security and maintenance.

#### On the Inside

Interior doors are split between two basic types – solid and hollow. Hollow doors are effectively sandwiches with a centre fill similar to egg boxes. The areas where the handles are fixed are solid – so hanging them the right way round is essential. Hollow doors often feature some sort of veneer. Solid timber doors fall into two further categories – stainable and paint only, which are cheaper. Hardwood and glazed doors

are also available – these are at the top end of the market.

Door furniture is everything to do with doors other than the door itself. Handles are the most visual and the only piece you might touch but some things you are not going to see, such as locks, seals and security also need to be thought about and chosen according to function.



#### Wall Finishes, Architraves and Mouldings

This area is mostly concerned with style. Skirtings, mouldings and architraves are purely cosmetic.

Costs can vary enormously depending on the materials; MDF features heavily in these areas as it is easy to engineer, however you may choose to go for plaster mouldings, which are more expensive but should not be discounted as an option.

Internal wall finishes – a basic choice is plaster or dry lining. The finish can be a simple paint where the options are between matt or silk. Don't forget the ceilings – artex has been very popular but it will need painting as well.



Wallpaper does not seem as fashionable as it was but it may have a place in your home depending on style – it is relatively inexpensive and if used over emulsion paint throughout the house will only add a small premium to decorating costs.

#### **Floors**

There are a vast amount of choices in floor finishes and it is a huge area. The floor finish is likely to be related to the area you are designing for. Tiles in kitchens and bathrooms are very popular as they are practical. Note that most finishings are zero rated for VAT when used for new build purposes, – that is apart from carpets and curtains which are designated as movable items. Curtain rails and blinds however are!

There is quite a range of quality and materials for carpets, but you need to also factor in underlay – which can cost more than the carpet. Carpets in bathrooms need to be treated with care – woollen carpets can go mouldy.

Tiles come in all sorts of material options – vinyl, cork, ceramic or quarry tiles. Laying costs can be relatively expensive in some cases and with stone or colder types of finishes some form of under-floor heating is useful to take the chill off the surface. Also with certain types of tiles you will need treatment after laying, in order to properly seal the material to prevent liquid spills from staining your beautiful finish.

Timber floors are currently very popular in contemporary style houses. Hardwoods although expensive are widely available. Slightly cheaper options will use a veneer which incorporate a 4-5mm layer of hardwood glued to a composite backing with the primary motive being strength and stability. Shrinkage is a factor on all wood floors and needs to be checked to avoid unsightly gaps appearing – this is less of a problem with certain types of hardwoods.

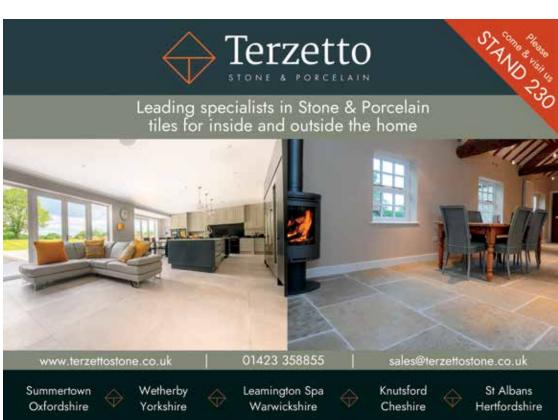
Whatever floor you choose, the substrate and preparation is important. With wood floors you don't want drafts coming through and with tiles you need to ensure they are bedded properly to prevent cracking.

#### **Stairs**

In a modern multi-level house the staircase is an essential structural component, which should also fulfil an important aesthetic function. The most simple form of staircases are those that go straight, however often there may be space or design issues to work around and there are a variety of options available from split stairs with half landings, turning the staircase with some 'winder' treads or even a full spiral staircase.








In addition there are other considerations such as galleries, handrails and balustrades.

Thoughts on the design, materials and layout need to be included in the early part of any design project. Clearly stairs need to be able to safely transfer people between floors with the minimum of risk as well as keeping the environmental and structural integrity of the house design intact. It is necessary to adhere to the building regulations. Consider:

- The structural integrity and robustness of the construction design
- The safe access to the accommodation
- Safe means of escape
- Sufficient headroom
- Fire protection
- Tread and riser (step) conformity







#### DRYSEAL

# DRYSEAL® THE TRIED AND TESTED GRP FLAT ROOFING SYSTEM

Dryseal\* GRP roofing is robust, durable and guaranteed "leak free for 20 years". Being ideally suited to both new-build and refurbishment projects, Dryseal is the cost-effective lightweight system which can be relied upon.



WWW.DRYSEAL.ORG | WWW.DRYSEAL.IE T: 01327 701 930 E: SALES@HAMBLESIDE-DANELAW.CO.UK



#### DESIGN SHIPDIV INSTALL





#### Make a feature out of your home

Whether you prefer beautifully crafted sweeping curves or the striking angular edges of a modern balcony, Glass & Stainless can supply you with a unique feature that achieves both form and function for your home.

With an extensive range of modern glass and stainless steel designer feature products available to elevate your home it's not surprising we are the first choice for architects, designers and home owners throughout Cheshire and the rest of the UK.

- Bespoke Glass
- Canopies
- Balustrades
- Glass Floors
- Balconies
- Staircases

And we don't just supply, our experienced team can also design and install too, for total peace of mind!

**GLASS + STAINLESS** 

#### **Renovation House**

#### **Turning Back Time**

Renovating a house can be one of the most rewarding experiences of your life and with careful planning, can also be one of your best investments. The heady days of ever-rising house prices are gone and, whilst many people still managed to make money from renovation (despite making some questionable decisions) because of the rising market, the opportunity to make a profit while restoring an older property still exists. Of course, rather than profit, your motivation may well be to turn an ancient wreck into a family home for a minimal outlay. In either case, a tour of the Renovation House is a must. Using our audio tour, you can find out exactly how to go about bringing an old property back to life whilst learning about the problems you might encounter and getting top tips on how to make your own project a success.

The Renovation House is typical of a property built in the inter-war years and has clearly had very little maintenance work or modernisation work done to it. As a result, just about everything needs work to bring it up to standard. As you move through the house, you will be guided through identifying and resolving most of the common problems encountered during a renovation project from failing brickwork, dry rot through to a leaky roof. Using the advice of specialist surveyors, builders and other tradesmen, you can see the original dilapidated house magically transform into a modern and up-to-date home with added space from basement and attic conversions.



Before buying a renovation project like this, either at auction or on the open market, a full structural survey is absolutely essential. A proper survey will help you to determine exactly what work needs to be done, and therefore whether the project is economically viable. Knowing what needs to be done will help you to set your price limit at auction, or to negotiate a fair price for the property so that you can avoid buying a 'money pit' that will cost more than its market value to restore. It will also give your builder a good idea of what work needs doing, so he will be able to give a far more accurate price for the work to be done.

#### **Assessing the Property's Potential**

Renovation is primarily concerned with making the existing dwelling into a better one. Conversion turns a property that was not previously used as a dwelling into something habitable. This may also encompass extending the living spaces and using attic or basement developments.

Much of the new build processes covered in the rest of the Centre can be applied to renovation, but a big difference is that you will need to assess the true state of the property and plan accordingly.

For any project you need to work out the possibilities, calculate the costs and understand the value your work can yield

As in calculating the potential for a plot of land, you will need to get to know the local area; all the principles that apply to assessing the development value can be applied to renovation. Be wary of overdeveloping or specifying too high a quality home for the typical values in the neighbourhood.

The actual assessment of the property and its existing condition is likely to be a specialist task for a building surveyor and a full structural survey is always advisable. However even a surveyor may not be able to foresee all the problems once the strip-out of the property is underway. Unlike a new build, renovation costs are less precise and budgeting for potential issues is advisable from the start.

When assessing the economics it is advisable not to rely on house price inflation. Never build it into your figures other than as a possible up side. It is more often the case that this is eaten into by under-budgeting of contingencies. So in short ensure the development stacks up financially at current prices.



#### ECISIONS... DECISIONS, D



we'll help you to take the right road from an informed choice



After having completed new builds and renovations ourselves, we know the plethora of decisions you have to make on such a project. We are happy to guide you on your sustainability journey and rest assured, we will only specify the solution that we would choose ourselves.





after all, if you do more of that, you can afford more of these! see our products on stand 58, or for a quote send plans to info@totalhome.co.uk





















One last thing is to allow for VAT. Unlike new build projects where VAT can be reclaimed against materials, this is not the case for most renovations. However, a change to the VAT rules allows a reduced rate of 5% VAT on materials and labour to be charged by a VAT registered builder if the house to be renovated has been unoccupied for 2 years or more before the work commences.

#### **Doing the Work**

A large part of good renovation redevelopment is about spending wisely. It is not necessary to spend a small fortune to make an impression or create a top-quality home. However, you may decide to install the latest technology in your home such as hi-tech audio and control systems for your own enjoyment.

With a high degree of strip-out and renovation there is a great opportunity to improve the performance of the property and reduce the running costs for energy by using improved insulation, solar power and and other renewable technologies such as air source heat pumps.

#### **Choices**

While not a complete blank canvas like a new build, major renovation projects will throw up similar choices and many of the options available in a new build can be applied to a renovation project. Not only will you have to decide on finishes but you may also want to look at different options for boilers, plumbing and fixtures, underfloor heating and so on.

#### Stages of Renovation

The Renovation House shows the 4 main stages you will need to follow, namely:

- Assessment and design
- Strip out/build down
- Renovation first fix
- Final finishes

Once you have completed the purchase of your renovation project, typically the stages to follow are:

 Secure the property – if vacant you need to prevent vandalism



#### Structural Survey

A detailed or structual survey can help you uncover hidden pitfalls and give you a better idea of what the potential for your property is.



- Full survey and assessment
- Apply for planning, Building Regs and listed building consent (in some cases)
- Prevent further deterioration especially if water ingress has been a problem making it watertight
- Secure and isolate the services for works to commence
- Strip back and salvage what you are planning to re-use
- · Site organisation and set up
- Stabilise the building if any works are needed to the foundations (underpinning or underbuilding)
- Damp Proof Course (DPC)
- Sub floors damp proof membranes may need to be installed
- Stabilising the wall structures may involve new brick and blockwork, re pointing and installing purlins and steel RSJs where the structure is being modified
- Plumbing wiring and underfloor fix in some instances where layouts change the drainage will need modification
- Internal floors, staircases and first fix carpentry
- Roofs may require re-roofing, insulation, installation of solar panels and even replacing parts of the structure
- Doors windows and openings roof lights, doors, frames, double glazing, lintels and arch replacement in some cases
- Services new heating, boilers or heat pumps and lighting and security
- · Re-plastering wall finishes and ceilings
- Floor finishes, tiling
- · Fixtures and fittings, decoration.

#### **Professional Services Hub**



#### **House Design**

#### **Professional Services Hub**

An exciting aspect of any self build project is the chance to get 'hands on' and have a direct input into the building work. However, there are several areas where it is advisable to engage a professional. The hub features Architects, Project Managers, Surveyors, Building Control, Energy Assessors,

Timber Frame Manufacturers, Design Solutions, Landscape Designers and much more. The Professional Services Hub is a unique resource showcasing a wide range of specialist expert service providers, all available to advise and guide you through your build project.



#### Kitchen Design

What goes on in your kitchen today? What would you do with the kitchen of your dreams? These are the sort of questions you have to ask yourself when it comes to deciding on the design for what will be for many people the centre-piece of their home.

Because kitchens have the potential to be incredibly practical and versatile spaces, no two households use them in the same way. To help shape your thoughts here are some questions posed by many kitchen designers:

- Do you want to use the kitchen for dining?
- Will you want to use it for homework or socialising?
- Do you need an area in which you can work in the evening, prepare food quickly and also entertain?
- Do you want to add extra facilities like laundry, storage or even a wine cooler.



#### **Design Checklist**

#### **UNDERSTAND YOUR REQUIREMENTS:**

- ✓ How you want to use it?
- ✓ Who will use it/how much of the time?
- ✓ What special features do you want to include?
- ✓ What are your must-have appliances?
- ✓ Consider the triangle between cooker, fridge and sink.
- ✓ How many power points do you need and their key locations?
- ✓ What sort of lighting do you want?
- ✓ What about audio?
- ✓ How much storage will you need?
- ✓ Consider plumbing issues.

#### PLANNING THE DESIGN:

- ✓ Consider the style options.
- ✓ Use free design services from suppliers to evaluate options.
- ✓ Review storage innovations.
- ✓ Be inventive about sink location don't just stick it under the window!
- ✓ Be critical of dead space check all the space has a function.



#### **Bathroom Design**

The bathroom is usually one of the smallest spaces in your house but also needs to deliver one of the highest levels of functionality. If you are building your own house you have the luxury of planning the bathroom of your dreams. You can incorporate whatever features you desire to make your bathroom a haven of tranquillity and relaxation, a sanctuary for you to escape the outside world. You have the opportunity to include the perfect heating, lighting and storage systems from the beginning. Plumbing can be installed exactly where it needs to be and you could even incorporate entertainment such as a built-in television or music system.

#### What do you want?

There are actually a number of different types of bathroom – family bathroom, en-suite, shower room and cloakroom, and each will have specific functional requirements. Good planning is the key to designing your dream bathroom, then assess your needs and see what the options are. Ask yourself:

- How much space should you allocate?
- How can you maximise existing space?
- What is its primary purpose?
- What is your budget?
- What functionality is required?
- Is it relaxational or functional?
- What style suits the house?



### Design Checklist

**FIXTURES & FITTINGS** - These will depend on how you use the bathroom, how much space you have and how you want it to look and feel.

HEATING & VENTILATION - Options for heating the bathroom would be under-floor heating, towel radiators (either as part of your central heating or electric) or radiant heating panels. Good ventilation will prevent mirrors steaming-up and condensation leading to mould growth. Basic ventilation would be extractor fans and trickle vents, but you lose a lot of heat this way and suffer the noise. Heat Recovery Ventilation is now considered the best ventilation in your home and removes all moisture from wet rooms whilst recycling the heat back into the habitable rooms of the house.

**LIGHTING** - An important feature to create atmosphere in your bathroom, transforming the room from bright to softly lit at the touch of a button.

**STORAGE** - This can be fitted or freestanding units, bespoke built-in cupboards and shelving systems. Plan in free-standing items from the beginning.

**WATER SAVING** - Try dual-flush WCs, delayed flush cisterns, low capacity baths, shower restrictors, ceramic disc cartridges or tap flow restrictors.













# Thermal insulation block for the base of walls



- Low Thermal Conductivity (0.050W/mK)
- Guaranteed Low Ψ Values
- Ultra-High Strength (9.0N/mm²)
- Unaffected by Moisture





See our products on stand numbers: 36, 167 and 8

01634 835290

www.marmox.co.uk

# POTTON 'RUSKIN' SHOW HOME

#### NOW WE ARRIVE AT ONE OF THE HIGHLIGHTS OF THE CENTRE -THE RUSKIN SHOW HOME FROM POTTON.

The external appearance is inspired by the Arts and Crafts movement and boasts traditional features. The 2,300 ft2 interior gives you a real feel for a house of this size.

#### STEP INSIDE TO TAKE A TYPICAL SELF-BUILD JOURNEY WITH POTTON.

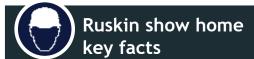
The exhibition space inside the show home will demonstrate how Potton can help you achieve your dream home, from finding land to design, planning and finishing your build. Information boards in each room will give you a real insight into working with Potton every step of the way. Head upstairs to explore Potton's range of timber frame and SIPs build systems.

Finish your journey by browsing inspirational customer case studies, from traditional to contemporary, Potton can design a bespoke home to suit you.

#### THE RUSKIN WILL INFORM AND **INSPIRE** IN EQUAL MEASURE.



STEP INSIDE TO TAKE POTTON'S SELF-BUILD JOURNEY



**FLOOR AREA** 

2,300 Sq ft / 214 Sq m

RIDGE HEIGHT

8m

#### 4 Bedroom family home

- Open-plan kitchen diner
- Large family lounge
- Utility, WC and study area
- 2 ensuite bathrooms
- 1 family bathroom
- Spacious hall and landing area

GUIDE BUILD COST £470,000 - £570,000



### **DESIGN AND BUILD** YOUR **NEW HOME** WITH POTTON

With over 50 years' experience and having designed thousands of homes, Potton is one of the UK's leading self-build companies. Potton can design your self build, gain planning permission and help build your finished home, offering you a one-stop-shop solution.

Potton's expert team of architects, designers and planning consultants are on-hand to help you realise your dream home.

If you already own or have identified a building plot then get in touch to see how Potton can help 01767 676400 sales@potton.co.uk

### VISIT POTTON'S **SELF BUILD SHOW CENTRE**...

Potton has five other show homes at their Self Build Show Centre in St Neots, Cambridgeshire which are fully furnished so you can experience the feel of a Potton home first-hand. Visit Potton.co.uk/ inspiration/show-centre to find out more



#### Planning - A Quick Guide

#### Planning Section compiled in conjunction with Mark Doodes Planning

If you are intending to build a new home, or looking to add a significant extension on your existing home, then you will likely need to obtain planning permission from your local authority. You may not need to apply for permission for minor works and small extensions under what are known as "Permitted Development Rights". The Planning Portal has an excellent Interactive House Visual Guide, but there are a number of ways that these rights can be removed so it is always best to seek advice from your local authority before you start work. In nearly all cases, Building Control approval will still be required.

When considering a new build, particularly on a green field site, much has changed in the national policy arena in the last decade. Most notably, the National Planning Policy Framework (NPPF) was published in 2012, and updated in 2021, and streamlined much of the national guidance and introduced the concept of a 'presumption in favour of sustainable development'. That said, planning remains a policy led system and each local authority will have an adopted local plan that details the strategic and specific policies that all submissions will be assessed against. The local plan can be one of a number of often competing factors at play; the NPPF, case law, nearby planning appeals, supplementary planning documents, housing land supply status and

written ministerial statements all form part of the decision making process. Indeed, the weight that is assigned to such policies can vary over time and this is why taking professional planning advice early on in your project is also advised as timing can be important too. Statistically around 90% of all applications are approved, but remember number can be misleading as it includes many side extensions and other minor works.

Planning is concerned with how your new house or extension will sits in its environment and the impact on neighbouring properties and the street scene, amongst many other factors such as access, flooding and ecology impact. Planning can also be a subjective process, so trying to do something out of the ordinary needs to be handled carefully and be well argued to avoid running the risk of refusal. Architects and Planning Consultants can be a real help with difficult sites and often work together to form a strategy and present the best possible case. Exercise great caution if contemplating buying land without planning permission, if you intend to build on it. The underlying agricultural value of land is around 5% of the value of a plot with permission, often less. Therefore, always offer to buy 'subject to achieving the satisfactory consents' required. Never take the word of a vested party in what the



planning merits of a site are as it is not the role of a Conveyancing Solicitor to advise on planning prospects; talk to a Chartered Town Planner. A planning (feasibility) assessment can cost between £500-£1500 depending upon the level of research required. MDP charge around £800 plus VAT in most cases. In England and Wales, full planning permission exists in two main forms and lasts for 3 years from the date of approval. Once a lawful start is made, you can take as long as you like to complete the build. There are some differences to the rules in Scotland and Northern Ireland, so check with your local authority if you are planning to build in these areas. Planning can take the following forms:

#### Outline Planning Permission (OPP)

OPP grants consent to develop a piece of land, here usually only the "principle of development" is addressed (often also with the means of access but other combinations of details can be provided up front also such as landscaping). The consent must indicate the use or uses proposed for the land and the amount of development and usually includes an illustrative plan showing what is proposed and where. Outline permission, on its own, doesn't mean you can start works. You need to make a separate submission to cover the matters reserved from consideration at the outset called a "Reserved Matters Submission" (see below). Most of MDPs submissions are made in Outline.

#### **Approval of Reserved Matters**

This clarifies the details omitted at the outline stage and, when combined with an outline, forms (in effect) a "full" planning permission. Once granted, and conditions have been discharged, the project can lawfully start. Once applied for, the works must start within two years of the granting of the Approval of Reserved Matters.

#### **Full Planning Permission**

Effectively, this is a combination of OPP and Reserved Matters rolled into one application. A householder application is a sub-set of Full Planning Permission as it handles the

principle and the detail simultaneously. It grants permission in principle and covers all of the required details. This process is cheaper as only one fee is payable, so if you know what you want to build, this is a popular route for Self Builders. However, most Developers will use outline permission so as to avoid preparing detailed plans if there is to be a dispute about the principle of development. Full planning permission lasts for three years.

#### **Planning Conditions**

The time, cost and expertise required to prepare and see approved conditions is a matter often overlooked by applicants. For example, a condition requiring further bat surveys to be submitted to the LPA on a consent granted in October may mean months delay, since bat surveys can only be undertaken at certain times of the year, starting in May. Allow time and budget for this important work. A start to works is not (in many cases) a lawful start without the conditions being dealt with first. Take advice and build a timeline. Don't leave this until the last minute.

#### **Pre Application Meetings**

If you are looking to establish the viability of a plot of land, or you need guidance as to what sort of home you might be permitted to build in a certain area, it can be a good idea to arrange a pre-application meeting with your local authority. This will not grant permission or constitute a refusal in itself, but will give you an opportunity for you to discuss your plans and to ascertain the chances of gaining approval for what you want before paying for a planning application. Be prepared to argue your case, but also have a back-up position because some form of compromise may be required. The opinion of the local authority is important but may not take into account some of the wider, perhaps national, issues such as case law. For this reason, seeking the input of a Chartered Town Planner can give a different perspective and perhaps a stronger steer as to the probability of success.

# Common Failures With Planning Applications

- Application contrary to the adopted local planning policy.
- 2. Failure to include the necessary documentation, including ecology or tree surveys.
- **3.** Failure to address problems of access, visibility splays etc.
- **4.** Insufficient on plot parking or turning space.
- **5.** Design/scale/choice of materials ajar with surrounding properties.
- **6.** Poor quality plans which don't adequately show the merits of your scheme.
- Failure to make the right consultations with neighbours, local community groups etc.
- 8. Adverse effect on neighbouring amenities, including open spaces, listed buildings, conservation areas etc.
- Failure to demonstrate the above via sections, drone images, CGI or artists impressions.
- **10.** The expiry of the original consent or not discharging conditions.

#### **Building Regulations**

While planning is all about what a house looks like, Building Regulations (often shortened to 'The Building Regs') are all about how a house is built. The Regulations ensure that new homes and extensions are safe, accessible and energy efficient. The regulations have evolved over many years and have become increasingly complex over time. The Regulations take the form of a series of 16 Approved Documents, each covering a specific area as can be seen on the panel elsewhere on this page. They are amended at regular intervals and because each is a hefty document on its own; they are best viewed online through The Planning Portal. The good news is that you, as the client, will not need to be familiar with the Regs, but your architect, designer and Builder most certainly should be. In Scotland, the Regs are known as Building Standards and will result a Building Warrant being issued on successful completion. The Standards cover similar topics but cover 8 categories from Parts 0 to 7 with 3 covering appendices.





#### **Building Regulations**

#### **England & Wales**

Approved Document A Structure
Approved Document B Fire Safety

Approved Document C Site Preparation

& resistance to Contamination and Moisture

Approved Document D Toxic

Substances

Approved Document E Resistance to the Passage

of Sound

Approved Document F Ventilation

Approved Document G Hygiene (inc Hot

& Cold Water)

Approved Document H Drainage &

Waste Disposal

Approved Document J Combustion

Appliances and Fuel Storage

Approved Document K Protection from

Collision, Falling

& Impact

Approved Document L Conservation of

Fuel & Power

Use of Buildings

Approved Document P Electrical Safety

Approved Document Q Security

Note: Part N (Glazing) now subsumed into Part K

While you will have had some drawings produced to get through the planning process, these will likely be of little use to a Builder. They will need to know the details of what is involved – what materials are being used, dimensions and where everything should go. Essentially they are a set of instructions to erect the house, a good quality set of drawings can assist in comparing like-for-like quotes and ensure the onus is on the Builder to demonstrate the plans were flawed in some way to justify additional building costs.

It is important to note that some work to your home that may not need planning permission will require Building Regulations Approval and, to a less common degree, vice-versa. If in doubt, always check with your local authority as regularising mistakes can be time consuming and costly. For a new dwelling or a significant extension, your plans would be sent to Building Control for approval and once they are happy. they would agree an inspection schedule to check on the build as it progresses. A Building Control Inspector acts in your interest, no one else's. For smaller jobs, such as converting an integral garage into a home office, you may carry out the work under a Building Notice but whichever route you use, you must give 48 hours' notice of your intention to start work.

Building Regulations Approval has been deregulated, so you have a choice as to whether to use the traditional service offered by your local authority or to use the services of an Approved Inspector working for one of the private providers. Both routes have their merits: your Local Inspector will have local knowledge of ground conditions and will be able to drop into the site at short notice whereas an Approved Inspector can price the work based on risk which can be cheaper and they can also carry out structural warranty inspections so reducing the number of visits to the site. The choice is yours.



#### **Energy Efficiency**

The Approved Document that gets the most attention is Part L because it is all about insulation and energy efficiency. This Approved Document has become more stringent in recent years as the energy efficiency aspects of the Code for Sustainable Homes (CSH) have gradually been incorporated into Building Regulations to the point where CSH has been phased out. All new dwellings must now be at least 44% more energy efficient than a home built in 2006 and that has meant a radical change in the way we build and assess new homes.

As we strive to lower energy bills and reduce carbon footprint, traditional methods of building have been eclipsed by modern methods of construction (MMC) such as Structural Insulated Panels (SIPs) and Insulated Formwork systems made from polystyrene or recycled wood. While traditional methods like timber frame and brick and block remain popular, they need help to keep up with the inherent efficiencies of modern systems and may require significant extra work to meet the new standards. The modern approach to construction can be summed up by the phrase 'Fabric First'; in other words, get the insulation and airtightness right and the rest will follow.

Airtightness is a new tool in assessing energy efficiency. The idea is that heat will stay in a house unless it escapes, so by making the house more airtight by sealing joints properly and filling in the gaps around pipes doors and windows, more heat is retained and less energy is needed to replace it. This is tested at the end of the build when a big fan is placed over the front door aperture and air sucked out. The rate at which the air is replaced is measured to reveal how airtight the house is. Single houses currently have an exemption so airtightness testing is not yet mandatory, but in reality, the default settings used if you don't have one done makes complying with the regulations much more difficult so it's worth having one done anyway.

#### **Standard Assessment Procedure**

The main method for assessing energy performance of your new home under Part L of the Regs will be through a Standard Assessment Procedure (SAP). This document will be created by an approved SAP Assessor and submitted with the building regulations application at the start of your build. The SAP looks in detail at how the house is constructed, how airtight it is predicted to be, what materials have been used and what heating system or renewable energy sources have been specified. The end result is called the Dwelling Fabric Energy Efficiency (DFEE) rating and will be a number between 1 and 100, with 100 being the highest level of performance. This figure will be matched against one of a number of reference values on the Assessor's database based on a notional house of a similar size but built in a way that would pass the test. This reference value would, again, be a number between 1 and 100 and is referred to as the Target Fabric Energy Efficiency (TFEE) rating. The proposed DFEE rating you provide must be as good as or better than the TFEE number specified. If it fails, then you will need to look at improving your design (possibly by increasing the level or quality of insulation) until you meet the required standard.

#### **Passive House**

Passive House (or Passiv Haus in its native German) is a building standard developed to enshrine the principles of airtightness and insulation. Coupled with a Mechanical Ventilation and Heat Recovery system to allow fresh air to enter the house without compromising airtightness (see Ventilation on p99), a Passive House is so efficient that it requires no additional heating systems. meaning incredibly low bills. Other build systems are available such as the Canadian Super E Standard, but Passive House has become the byword for energy efficiency and ECO building. Passive houses must be carefully designed and built from the very start and can cost much more than a standard build as a result, but it can be argued that the almost non-existent running costs justifies this expense over time.



#### Cavity Walls

Cavity walls are associated with insulation, but their main purpose is to stop water passing through the outer walls to the inside of the house. Here are some examples of how a cavity wall might be specified:

#### ICF -

Some modern monolithic structures, like Insulated Concrete Formwork do not require a cavity at all because the structure is waterproof and contains its own insulation.

#### TIMBER FRAME -

The cavity on a timber frame structure should always remain unfilled. The frame must be kept dry, and the cavity prevents the passage of water to the timber. With timber frame, the insulation is placed within the frame itself and there is usually room for lots of it.

#### MASONRY -

Modern masonry construction still demands that a cavity is used. Cavities of 50mm or less would normally be left unfilled, but as the Regs become more stringent, cavities have become wider to allow greater levels of insulation to be fitted. A 150mm cavity is not uncommon. There are usually two options to consider:

#### **FULL FILL -**

With full fill, the entire cavity is filled, typically with slabs of mineral wool called batts. This is usually specified in temperate areas inland where weather is less extreme. Any moisture that permeates the external walls will quickly evaporate.

#### **PARTIAL FILL -**

Where high levels of intense weather may be experienced, such as in coastal areas, a partial fill may be specified. Here half the cavity will be filled with a high performance insulant like foil backed PIR foam while the rest of the cavity remains open. This allows any moisture that penetrates the external walls in severe weather to drain away while still achieving high thermal performance.



#### **Your Project**

### Handy hints to ensure that your project is a success

There are a number of ways to set a self build or large scale renovation project up, almost all of which involve you taking on a management task.

Should you choose the route of employing a builder, depending on the size and scope of the work then they would invariably manage a large part of the project. However, you will (and should) manage the accounts, administration and take an active role in the decision making process.

Alternatively you may decide that you can manage the whole project – virtually a full time job – as you will need to manage the many trades people and sub-contractors that are required throughout the process. You also need to take responsibility for the site and draw on a high degree of technical

knowledge to manage the many decisions that have to be made through the project. The buck stops with you so clearly this option is one only for those with both time and expertise.

The difficult part of any house development is to get to the roofed-in and water-tight stage. As many as five separate trades and many materials have to be co-ordinated by the day and sometimes hour, you have to keep the building inspector happy too. For those of you with less time, this can make a strong argument to go down the main builder route until at least that point. Managing the remaining works is not easy, but is more realistic for the average self-builder with a bit of expertise.



#### Spotting a Good Builder



- ✓ Keeping sites tidy
- ✓ Able to relate to the self builder (who tends to be quite involved)
- ✓ Looks ahead and provides timely advice
- ✓ Passes on knowledge (very useful on any future builds)
- ✓ Is up to speed on regulations, innovations and modern technology
- ✓ Open and helpful self builders have a thirst for knowledge
- ✓ Good management ability often keeping a number of jobs and trades going at once



Choosing builders is one of the most important management decisions and before you engage them, make sure you follow up references, talk to previous clients and see their work. Always try and obtain a fixed price and avoid letting the builder pass on measured rates that he may have been given from his sub contractors – if he is any good he should be able to add up the cost of the respective jobs properly.

There are two ways to arrange a builder to build a house for you – by using an architect to establish and supervise the contract (often after a tender process managed by the architect); or to do it directly and save around 10-20 per cent.

Negotiating the contract with the builder in an amicable way can be challenging. However you can use a standard contract for the home owner/occupier from a variety of sources including the Federation of Master Builders (FMB) or the Joint Contracts Tribunal (JCT). They clearly set out the work, price, terms of payment and

various conditions. In addition it sets out how extras (extra work elements outside the initial scope) should be handled. The downside of this route can be over specifying the job and missing important things, so setting out a general set of work tasks and establishing a good working relationship is often more effective. Some self builders keep it simple with an exchange of letters, plans and drawings no more detailed than those needed for building regulation approval.

Whilst you are at the Centre, try to find the time to talk to any of the experts who are on hand; if you are yet to decide which method of construction will suit your project best then take the opportunity to listen to the advice of people who have been there and done it. Increasing the degree of off-site manufacture will often increase the speed of the build and potentially improve the quality of the finish. Time on site costs money and if you're building through the winter, weather delays are potentially very damaging to progress, if one trade falls behind it can often cause a snowball effect of delays to several other trades; there is a good

argument for getting a 'weatherproof' shell up as quickly as you can, work can then continue both inside and outside at the same time without any conflict between tradesmen.



#### **Outdoor Living Zone**

Stepping outside the centre you'll find the Outdoor Living Zone; split into several sections. Here, you'll find design ideas for the hard landscaping of your project, with displays of paving, fencing and other finishing touches all in situ, helping you understand how the different elements work together.

#### Veranda & Garden Rooms

Transitioning from the Centre into the Outdoor Living Area, you will move through the Veranda which was installed by Ultraframe to demonstrate how they can transform light and space in the home. Supply only or fully fitted, their accredited dealers can install stunning aluminium/timber windows as well as traditional conservatories, orangeries and glass extensions. The garden room features a working air source heat pump installed by Earth Save Products.

#### **Retaining Wall Systems**

The retaining wall system, is an ingenious, space saving solution for the retention of earth for a wide range of retaining, force protection, landscaping and flood protection applications, it's also partially manufactured from recycled materials.



#### **Hard Landscaping**

With displays of artificial grass by Easigrass, paving and gravel retention by Core Gravel, the hard landscaping area in the Outdoor Living Zone will help you understand how the different elements all work together. When considering your driveway and paving options, bear in mind that legislation now requires any paving areas to be water permeable, unless the surface water is drained to ground within the curtilage of the property.



#### Abet

#### **ABET LAMINATI**

#### Stand 90

70 Roding Road London Industrial Park London E6 6LS Tel: 020 7473 6910 Email: sales@abet.ltd.uk Web: easymeg.co.uk

EASY MEG cladding range designed for the professional, DIY and self-build markets. Quick and easy to install it is maintenance-free and impact-resistant and designed to withstand rain, salt, wind, humidity and UV Light. The 8mm thick boards come with a comprehensive 10-year warranty in a choice of finishes.



### Ablectrics Stand 35

Tel: 01179 922977 Email: sales@ablectrics.com www.electricsandlighting.co.uk

#### Addagrip Terraco Stand 53 & Outdoor Living Zone

Tel: 01825 761333 Email: sales@addagrip.co.uk www.addagrip.co.uk

# Aero Barrier Stand 2

Tel: 01432 513 499 Email: enquiries@aerobarrieruk.co.uk www.aerobarrieruk.co.uk

#### **AC Architects**



Allan Corfield



Allan Corfield

# Stand 63 & Professional

Services Hub Dunfermline and Swindon.

Tel: 01383 737101 Email: info@acarchitects.biz www.acarchitects.biz Email: info@acstructures.biz www.acstructures.biz

ACA are an award winning RIBA Chartered Practice. Since 2009 we have worked on over 500 projects across the UK. We specialise in Custom & Self build projects but also work on extensions and renovations utilising timber frame, SIPS and ICF construction to create stunning energy efficient designs based on the Fabric First approach.

Allan Corfield Structures (ACS) was established in November 2020 to strengthen our parent company (ACA) and operates as a stand-alone professional Structural Engineering company. ACA and ACS work together from the very start of your project, share offices and resources, and most importantly combine our complementary professional expertise from the conception of your project.

Email, call or visit our stand to arrange your free initial consultation or site review service.



# All About Bricks Stand 51

Tel: 0845 2300 941 Email: info.aab.build www.aab.build

#### **ADM Systems**



Independent Heat Recovery Ventilation Specialists

#### Stand 62b

Suite 3, Unit A Briar Rhydding House, Baildon, Shipley, West Yorkshire BD17 7JW

Tel: 01756 701 051

Email: info@admsystems.co.uk

Operating nationwide, ADM Systems are one of the UK's longest established independent specialists in MVHR pioneering this technology back in the 90's. We offer a wide range of services including, 2D and 3D design, surveys, supply, installations, commissioning and servicing as well as hands-on support on site utilising our "Buddy Service".



# Airflow Developments



#### **Stand 152**

Aidelle House, Lancaster Road, Cressex Business Park, High Wycombe, HP12 3QP Tel: +44 (0) 1494 525252 Email: info@airflow.com www.airflow.com

Airflow supply Mechanical Ventilation with Heat Recovery units certified by the Passive House institute. With more than 90% thermal efficiency and quiet, low energy fans they can help enhance indoor air quality and reduce energy bills. Combined with our Airflex Pro "zero leakage" semi rigid air ducting system the whole installation is installed quickly and easily, even in refurbished properties.



#### Air Craft



#### Stand 73

Air Craft (Southern) Ltd.,
National Self Build
& Renovation Centre,
Lydiard Fields,
Great Western Way,
Swindon, SN5 8UB
Tel: 0800 0016 123
Email: sales@acsouthern.com
www.acsouthern.com

Specialists in new build and strip back renovation projects. We'll design, install and maintain your home's HVAC solution. Giving you optimal indoor air comfort and energy efficiency all year round.

From heat pumps to solar PV, air conditioning to comfort cooling, intelligent hot water to battery storage, ventilation systems... and so much more. Our team has the expertise and experience to select and install the best technology for your self-build project through our partnerships with leading manufacturers.



#### Aldas Professional Services Hub

Tel: 01452 244160 Email: enquiries@aldas.co.uk www.aldas.co.uk

#### Allwood Windows & Doors Stand 149

Tel: 01483 662651 Email: enquiries@allwoodwindows.co.uk www.allwoodwindows.co.uk

# Aluminium & Glass Verandas



Unit 34A, Ganton Way Swindon, Wilts. SN2 8ES Tel: 0800 644 4426 Email:sales@rainclear.co.uk www.rainclear.co.uk

Our new range of UK Manufactured Veranda and Garden Rooms are available as standard with a 110 x 110mm Aluminium frame with Integral Drainage in RAL 7016 Anthracite Grey or RAL9016 White

Laminated Glass or Poly Carbonate panels in a range of shades

Standard sizes online from 3 x 3m to 6 x 3m.

Uniquely there is no requirement for a centre post on Verandas up to 5m wide.

Delivered direct from factory to your point of installation in 2 to 3 weeks. Easy to install by competent DIY enthusiasts, saving the additional cost of installation.



#### Aperio Audio Visual Ltd



#### The Potton House & Professional

#### Services Hub

Aperio Audio Visual Ltd, Basepoint Business Centre, Swindon, Wiltshire, SN5 7EX Tel: 01793 220 525

Email: info@aperio-av.co.uk Web: www.aperio-av.co.uk

SPECIALIST AUDIO-VISUAL CONSULTANTS AND INSTALLERS
// HOME CINEMA

// HOME CINEMA
// HOME AUTOMATION
// SMART HOME
// MOOD LIGHTING
// WIRED & WIRELESS NETWORKS
// MULTIROOM VIDEO
// MULTIROOM AUDIO
// BILINDS & SHADES

// SURVEILLANCE
// HEATING INTEGRATION
// PRE-WIRE PLANNING
// DESIGN & CONSULTANCY



### Appeal Group Stand 166

Tel: 0117 963 7734 Email: info@appealshading.com www.appealshading.com

#### Archi-Scape Stand 44 & Professional Services Hub

Tel: 01606 654983 Email: c.brearley@archi-scape.net www.archi-scape.net

### **Artis Doors Finishes Zone**

Tel: 01603 980558 Email: info@artisdoors.co.uk www.artisdoors.co.uk

#### Association for Environment Conscious Building (AECB) Professional Services Hub

Tel: 0845 4569773 Email: contactus@aecb.net www.aecb.net/

### Avivo Lighting Stand 14

Tel: 07771 332515 Email: info@avivolighting.co.uk www.avivolighting.co.uk

#### Beam Central Vacuums

# BEAM

CENTRAL VACUUM SYSTEMS

#### **Stand 58 &**

#### **Renovation House**

Swallow House, Cotswold Business Village, Moreton in Marsh GL56 0JQ Tel: 0345 260 0123

Twitter: @TotalHomeEnviro Email: info@totalhome.co.uk www.totalhome.co.uk

Quiet, quick and easy to use with no heavy awkward kit to lug around. More suction power than a portable to remove dustmites, dirt, pollen and pet hair with no re-circulation. Uses less electricity than a portable and performs effectively for 20 years or more. Empty annually.



#### Bel'm Entrance Doors Stand 129

Tel: 02 40 78 57 55 Email: contact@belmdoors.com www.belmdoors.com

#### Bison Frames UK Stand 134 & 165


Tel: 01226 715250 Email: sales@genesiscollection.co.uk www.genesiscollection.co.uk

#### Blindspace Finishes Zone

Tel: 0208 798 3945 Email: sales@blindspace.com www.blindspace.com

#### Beco Products Ltd

### BecoWallform



#### Professional Services Hub & Walls/Structures

#### Zone

Albert Street, Brigg, North Lincolnshire DN20 8HQ Tel: 01652 653844 Email: info@becowallform.co.uk www.becowallform.co.uk

BecoWallform is the award-winning building system for energy efficiency and a comfortable lifestyle. Developed over forty years, and made in the UK, it is a quick and practical way to build any design to the highest standards.









LOW ENERGY BUILDING

#### Bee Solar Technology Ltd



#### Stand 179B

Tel: 0333 303 4366 Email: sales@beesolartech.co.uk www.beesolartech.co.uk

Bee Solar Technology manufactures the innovative, multi award winning Heliomotion dual axis ground mounted solar tracking systems in the UK, and supplies them worldwide. Our systems rotate and change angle all day generating solar power from sunrise to sunset. This can be around 40% - 45% more than an equivalent static roof top system.



# Bradfords Building Supplies Self Build Educational Zone

Tel: 01935 314460
Email: bbs.trowbridge@bradfords.co.uk

www.bradfords.co.uk

# Bob Nicholls MCIAT Chartered Architectural Technologist Professional Services Hub

Tel: 01793 770329 Email: bob@bobnicholls.co.uk www.bobnicholls.co.uk

## **Brill Sawmills Stand 28**

Tel: 07783 535591 Email: sales@brillsawmills.co.uk www.brillsawmills.co.uk

### Build It Magazine Piazza

Tel: 01442 820580 Email: buildit@webscribe.co.uk www.self-build.co.uk

#### **BuildStore**

#### Piazza

Tel: 0345 223 4888 Email: enquiries@buildstore.co.uk www.buildstore.co.uk

#### Catnic Urban Stand 76 & Roof Zone

Tel: 029 2033 7900 Email: catnic.sales@tatasteeleurope.com www.catnic.com

# Carpenter Oak Professional Services Hub & Walls/ Structures Zone

Tel: +44(0)1803 732900 Email: hello@carpenteroak.com www.carpenteroak.com

#### Cascade Cast Iron Effect Rainwater Systems



#### Stand TV33

Brett Martin Ltd Speedwell Ind. Estate, Staveley, Derbyshire, S43 3JP Tel: 01246 280000 Email: building@brettmartin.com www.castironstyle.co.uk

#### CASCADE CAST IRON EFFECT RAINWATER SYSTEMS

Brett Martin's Cascade cast iron effect rainwater is an affordable alternative to cast iron gutters and downpipes and is easy to install and maintain. Cascade comes in four gutter profiles in eight heritage colours and is suitable for both new build and refurbishment projects. Personalise your project with a date-stamped or motif hopper, or add a complementary soil system to finish the look



#### CDI Innovative Construction Materials Ltd



#### Stand 171

Unit 48C, Avenue 4, Chilton Industrial Estate, Co Durham DL17 0SQ Tel: 01388 728833 Email: info@cdi-icm.co.uk www.cdi-icm.co.uk

As part of a joisted floor construction, LEWIS® Deck provides a first class solution for Acoustics, Fire Protection and works exceptionally well as an Underfloor Heating system. LEWIS® Deck is used in new-builds,

LEWIS® Deck is used in new-builds, renovations and conversions, including brick+block, timber frame, steel frame and ICF.

All the benefits of a solid concrete floor, but up-stairs.



# Chisholm Design & Consultancy Stand 13

Tel: 01252 794 826 Email: hello@chisholmdesign.co.uk www.chisholmdesign.co.uk

# Chamberlain Doors Ltd



#### Stand 211

Scot Lane, Blackrod, Bolton BL6 5SG Tel: 01942 832355 Email: info@chamberlaindoors.co.uk www.chamberlaindoors.co.uk

Chamberlain Doors is the UK's largest independent garage door specialist distributor and installer providing complete home survey, advice and installation service for garage doors. They're the garage door professionals you can trust. Chamberlains garage doors meet exacting standards and are backed by reputable manufacturers with comprehensive warranty and support packages.



#### Classic Water Softeners Stand 54

Tel: 01869 327 294

Email: enquiries@classicwatersofteners.co.uk www.classicwatersofteners.co.uk

#### Clivet Group UK Stand 146 & 147

Tel: 0239 9238 1235 Email: info@clivet.it

#### Coastal Group Stand 210

Tel: 01726 871025 Email: sales@coastal-group.com www.coastal-group.com

#### **CLPM Ltd.**

# **CLPM**

#### Professional Services Hub

Tel: 01923 896550 Email: info@cl-pm.com www.cl-pm.com

Practical advice and support for your self-build, extension or renovation project from initial design stage to completion.

All tailored to your needs and budget.

Independent energy efficiency and heating advice. Estimating, budgeting, cost-engineering, tendering and contractor appointment. Onsite project management support.

Call today for a free, no obligation quotation.



# Concrete Block Association Professional

Services Hub
Tel: 0116 2325165
Email: info@britishprecast.org

www.cba-blocks.org.uk

#### Cool Energy Stand 127

Tel: 01472 867497 Email: sales@coolenergyshop.com www.coolenergyshop.com

# Cotswold Heating Solutions Stand 162

Tel: 01453 368030 Email: info@cotswoldheatingsolutions.co.uk www.cotswoldheatingsolutions.co.uk

#### Cornerstone

# Property MoT∘

# Stand 25 & Professional

Services Hub

Hussar Court Waterlooville PO7 7SQ Tel: 023 9200 1374 Email:

propertymot@cornerstone-ltd.co.uk www.propertymot.uk

The unique periodic or planned process embracing Health assessments of the exterior and interior in line with current British Standards and Building Regulations, is designed to secure a Certificate of Condition with any advisories for the Health of a structure be it under development, for sale, void, occupied or repaired. Surveys can also be undertaken by trained members of the D.A.M.P Alliance.



### Cotswold Steel Stand 201

Tel: 01666 504889 Email: sales@cotswoldsteel.co.uk www.cotswoldsteel.co.uk

## **Custom Basins** Stand 5

Tel: 07762 500932 Email: info@custombasins.co.uk www.custombasins.co.uk0

#### Custom Build Homes

Piazza

Tel: 0345 223 4452 Email: enquiries@custombuildhomes.co.uk www.custombuildhomes.co.uk

# County Flat Roofing

#### Stand 164

Tel: 0800 09 88 271 www.countyflatroofing.co.uk

Specialising in flat roof construction and refurbishment for over 35 years.





#### **Cupa Pizarras**



#### 125 & Renovation House & Roof Zone

Tel: 020 3318 4455

Email: uk@cupapizarras.com www.cupapizarras.com/uk

CUPA PIZARRAS is a market leader in producing high-quality natural slate for roofing and cladding. CUPA PIZARRAS supplies 1 in every 2 natural roofing slates around the globe.

Natural slate is the

ultimate cladding product:

- Durable with a life span 100+ years
- · Weather resistant
- · Timeless aesthetic
- Naturally fire-resistant, certified A1 (EN 13501-1)
- Minimal maintenance required
- Sustainable

Adding to your project's sustainability credentials, CUPA PIZARRAS is a certified carbon neutral company, according to the PAS 2060 standard.

Our team of UK-based Technical Sales Managers and our online resources offer you all technical advice and support you need on your self-build and renovation journey.



#### **Dale Joinery**



#### The Dale House

First Floor 85-87 Shrivenham Hundred Business Park, Watchfield, Swindon SN6 8TY Tel: 0800 030 2222 Email: sales@dalejoinery.co.uk www.dalejoinery.co.uk

Combining beautiful design with high quality manufacturing technology, Dale's range of beautiful made to measure timber

windows and doors set the standard.

Whether you are replacing your existing windows and doors, are refurbishing or extending your property or are undertaking a new build, Dale Joinery is the perfect choice.



Visit the NEW Dale showroom to see our full range

# Door Canopies Aluminium & Glass



Unit 34A, Ganton Way, Swindon, Wilts SN2 8ES Tel: 0800 644 44 26 Email: sales@rainclear.co.uk www.rainclear.co.uk

Rainclear, the UK's leading online retailer and stockist of metal rainwater systems also bring you Door Canopies Next Day Aluminium, Glass, Stainless Steel & Acrylic.





#### Dantherm Stand 140

Tel: 01621 856 611 www.danthermgroup.com

### Dreadnought Tiles Roof Zone

& Brick Library
Tel: 01384 77405
Email: sales@dreadnought-tiles.co.uk
www.dreadnought-tiles.co.uk

# Discrete Heat Stand 6

Tel: 01942 880066 Email: info@discreteheat.co.uk www.discreteheat.com

#### Dryvit (Construction Products Group) Piazza

Tel: 0800 014 8901 Email: sales.uk@cpg-europe.com www.dryvit.co.uk

#### Earth Save Products Stand 42 & 212

Tel: 01865 598158 Email: infoesp@esavep.com www.earthsaveproducts.com

#### East Brothers Timber Stand 215

Tel: 01794 340 270 Email: mail@eastbros.co.uk www.eastbros.co.uk

#### Eco Design Consultants Ltd



ecodesign consultants.

Architects & Environmental Consultants

### Professional Services Hub

South Pavilion, MK Art Centre Parklands, Great Linford Milton Keynes MK14 5DZ 01908 886854 design@edc.eco www.ecodesignconsultants.co.uk

Architects designing beautiful, comfortable and sustainable buildings. Specialising in new build and retrofit homes to Passivhaus standards

Call 01908 886 854 today to book your free consultation

design@edc.eco
ecodesignconsultants.co.uk

#### Eco Massive House (Velox) Walls/Structures Zone

Tel: 01483 511255 Email: info@velox-systems.co.uk www.icfsystems.co.uk

#### Eco Tiffin Stand 75

Tel: 01442 819332 Email: enquiries@eotiffin.co.uk www.ecotiffin.co.uk

# Eco Energy Environment Ltd



#### Stand 116 & 109

Unit 20, Regents Trade Park, Barwell Lane, Gosport, PO13 0EQ Tel: 0800 970 34 74 Email: info@eeelimited.com www.eeelimited.com

Solar & Battery Storage Specialists dedicated to the Self Build & Renovation sector. The consultancy for expert advice, design and installation with trained technical consultants, no Call Centre or Sales Reps!

Offices in London, Swindon & Southampton covering Southern England from Kent to Cornwall up to Yorkshire including Wales, Ireland & Scotland for specialist projects.

If Aesthetics, Quality and Attention to Detail are paramount to your project then please contact us on **0800 970 3488**.





# Ecomerchant Natural Building Materials Ltd



#### Stand 189 & Outdoor

Living Zone Tel: 01793 847 444

Email: info@ecomerchant.co.uk
Web: www.ecomerchant.co.uk
Office Hours:
Monday to Friday 8.00am to 5.00pm

Located in the NSBRC we are the UK's Leading Sustainable Builder's Merchant.

Ethical: healthy: sustainable building materials from foundation to ridge. Your one-stop shop for all things green.

UK wide delivery direct from stock. Next day on many items.

We supply a complete range of building materials for all building applications, come and see us and talk to our expert friendly staff about your project.

The most comprehensive range of sustainable, natural and energy efficient building materials anywhere in the UK from insulation to landscaping, from airtightness to roofing we have it all in one place.



# Eleven Consulting Group Stand 172 & Professional Services Hub

Tel: 01945 429689 Email: consult@elevenconsultants.co.uk www.eleven-consulting.co.uk

#### Elite Balustrade Systems Mezzanine

Tel: 08000 385185 Email: sales@elitebalustrade.com www.elitebalustrade.com

#### **English Brothers**



#### Professional Services Hub & Stand 61

Timber Frame Division, Salts Road, Walton Highway, Wisbech, Cambridgeshire PE14 7DU Tel: 01945 427 985 Email: ad.enquiry@eb-bespoke.co.uk www.eb-bespoke.co.uk

- Award-winning self-build specialists
   Insulation options from 0.10–0.18 W/m2K
- Nationwide architectural partners
- Oak framing options/oak hybrid systemsPart or full project management optional

Email us your plans now for a free quotation and appraisal: ad.enquiry@eb-bespoke.co.uk or call 01945 427985



#### ecoHaus Internorm Stand 130

Tel: 0800 612 6519
Email: sales@ecohausinternorm.com

#### EcoTech SIPs Stand 151

Tel: 01635 888818 Email: hello@ecotechsips.co.uk www.ecotechsips.co.uk

#### Ecological Building Systems UK

Stand 159 & 160

Tel: 07507 187829 Email: info@ecologicalbuildingsystems.com www.ecologicalbuildingsystems.com

# ET Architects + Passivhaus Designers Professional Services Hub

Tel: 01285 701540 Email: ed@etarchitects.co.uk www.etarchitects.co.uk

# EnviroEcoWall Stand 97

Tel: 01304 842555 Email: sales@envirograf.com enviroecowallpanels.com

#### **EnviroVent**

#### Stand 121

Tel: 0345 27 27 807 Email: innovation@envirovent.com www.envirovent.com

#### Euroclad Group (VIEO) Stand 99

Tel: +44 (0)2922 010101 Email: enquiries@eurocladgroup.com www.euroclad.com

#### Fable Kitchens Stand 199

Tel: 0333 050 2793 Email: enquiries@fablekitchens.co.uk www.fablekitchens.co.uk

#### Federation of Master Builders Professional Services Hub

Tel: 0330 333 7777 Email: membership@fmb.org.uk www.fmb.org.uk/nsbrc-fab

#### FH Brundle Stand 155 & 175

Tel: 01708 25 35 45 Email: sales@brundle.com www.fhbrundle.co.uk

# Finesse Fireplaces Stand 179A

Tel: 01225 783558 Email: finessefireplaces@gmail.com www.finesselimestonefireplaces.co.uk

#### Firepower Stand 50 & Roof Zone

Tel: 0844 332 0155 Email: sales@firepower.co.uk www.firepowerheating.co.uk

# Fleming Homes Timber Frame



# Stand 231 & Professional Services Hub

Head Office: Station Road, Duns, Berwickshire, TD11 3HS Tel: 01361 883785 Swindon Office: NSBRC Email: hello@fleminghomes.co.uk www.fleminghomes.co.uk

Fleming Homes is an award-winning team of timber frame specialists manufacturing bespoke, one-off homes which are designed to the exact requirements of the self-builder. We also offer heaps of helpful services from architectural design, planning and building regs, and construction design and engineering, through to erection to the wind and watertight stage. You'll find us at Stand 231 next to the exit





#### **Four Walls Group**



### Professional Services Hub

Tel: 07544 853907 Email: enquiries@fourwallsgroup.co.uk www.fourwallsgroup.co.uk

Four Walls Group specialise in construction project management of residential projects offering remote or comprehensive project management services depending on our client's requirements. We work hard to save you money and time whilst delivering quality. We are here to support, guide and answer any questions or concerns you may have.



#### Gaia Energy Eco Stand 188

Tel: 07782 192124 Email: office@gaiaenergy.uk www.gaiaenergy.uk

# Gapotape Stand 1b & Renovation House

Tel: +44 28 4377 0505 Email: paul@gapogroup.com www.gapogroup.com

# From The Anvil Stand 193

Tel: 01597 823822 Email: info@fromtheanvil.co.uk www.fromtheanvil.co.uk

# Garden On A Roll Stand 174

Tel: 01707 372296 Email: enquiries@gardenonaroll.co.uk www.gardenonaroll.com

# Frame Technologies



SELF-BUILD TIMBER FRAME

#### Stand 103 & Professional Services Hub

Broadaxe Lane, Presteigne, Powys, LD8 2LA Tel: 01544 267124 Email:

enquiries@frametechnologies.co.uk www.frametechnologies.co.uk

#### TURNING YOUR VISION INTO A PREMIUM QUALITY HOME

Specialising in beautiful bespoke homes, Frame Technologies is at the forefront of innovation in timber frame construction.

Our extremely experienced team works closely with you at every stage, to turn your dream home into a reality. We offer a truly personal, end to end service, with one point of contact from initial enquiry to completion.

We follow best practice and were the first company to achieve Gold status for the STA's membership and quality standards scheme. STA Assure.



# Gartec Home Stand 135

Tel: 01296 397100 Email: sales@gartec.com www.gartechome.com

#### GB Sol Stand 200

Tel: 01443 841811 Email: info@gb-sol.co.uk www.qb-sol.co.uk

#### **Glass Rooflights**



#### Stand TV33

Brett Martin Ltd Sandford Close, Aldermans Green Industrial Estate, Coventry, CV2 2QU Tel: 024 7660 2022 Email: daylight@brettmartin.com www.brettmartin.com

#### DAYLIGHT FOR LIVING

Brett Martin's extensive range of glass rooflights are the ideal way to fill your living spaces with natural daylight. Suitable for both new-build and refurbishment, our glass rooflights are designed with energy efficiency and safety in mind and engineered to your project's needs.



# Glass & Stainless Limited

GLASS + STAINLESS

#### Stand 39

3 Martins Court, West Street Congleton, Cheshire CW12 1JR Tel: 01260 281748 Email: sales@glassandstainless.com www.glassandstainless.com

Glass and Stainless Limited was born from a desire to combine extensive technical knowledge, high quality service with a premium quality product.

Focused on optimised delivery and service we really do lead the market.

Due to the expertise of our team we only specify the highest quality products to the most stringent safety regulations looking at each project individually.

We listen to the demands of our clients and adapt to suit your project ensuring we advise the right products for you!



# Glen Dimplex Flame

Stand 66 & 67

Tel: 0344 879 3588 Email:

gdhv.customersupport@glendimplex.com www.dimplex.co.uk

#### Good Energy Professional Services Hub

Tel: 0333 016 4500 www.GoodEnergy.co.uk

# Green Building Store (MVHR)

®

### green building

store

#### Stand 142

Heath House Mill, Heath House Lane, Golcar, Huddersfield HD7 4JW Tel: 01484 463334 Email: info@greenbuildingstore.co.uk www.greenbuildingstore.co.uk

Facebook: Green Building Store

The best MVHR system....is the one you don't even know is there. Find out what makes our MVHR heat recovery ventilation systems different.



# **Green Building Store (windows)**



#### Stand 134 & 141

Heath House Mill, Heath House Lane, Golcar, Huddersfield HD7 4JW Tel: 01484 463336

Email: info@greenbuildingstore.co.uk www.greenbuildingstore.co.uk Facebook: Green Building Store

View our range of high quality, costeffective triple glazed timber windows and doors for low energy and Passivhaus homes.



# Green Planning Studio Professional Services Hub

Tel: 01743 709364 Email: admin@gpsltd.co.uk www.greenplanning.co.uk

# Green Space Architects Professional Services Hub

Tel: 01691-623889

greenspace@greenspacearchitects.co.uk www.greenspacearchitects.co.uk https://www.facebook.com/greenspacearch

#### Green Sustainable Products Stand 10

Tel: 0845 269 7137

Email: enquiries@greensustainableproductsco.com www.greensustainableproductsco.com

#### Greens Carpentry & Building Services Stand 52

Tel: 01792 368778 Email: enquiries@greensltd.co.uk www.greenscarpentry.co.uk

# Halcyan Water Conditioners



#### Stand 180

E: info@halcyanwater.com T: 0345 5040 656 W: www.halcyanwater.com

Protect your vital new equipment and fittings, save energy on hot water bills and enjoy easier cleaning and gentler water. Halcyan's unique, proven design, stops new and removes existing limescale, protecting your home and family.

Halcyan units use no salts or chemicals, need no maintenance or power, and benefit from a 30-year warranty.



# Hambleside Danelaw Ltd

#### DRYSEAL

#### Stand 106

Hambleside Danelaw, Long March, Daventry, Northamptonshire, NN11 4NR Tel: 01327 701900 Email:

dryseal@hambleside-danelaw.co.uk www.dryseal.org

The Dryseal roof waterproofing membrane system differs from 'wet lay' GRP membranes in that it is manufactured off site, making it less susceptible to poor weather during installation. Dryseal is ideal for 'green roof' installations and all domestic applications including garages and extensions. Another unique application is on Heritage buildings, as an alternative to lead, zinc or copper.



#### Homes England Professional Services Hub

Tel: 0115 852 6934 Email: helptobuildapply@homesengland.gov.uk www.ownyourhome.gov.uk/scheme/ help-to-build/

#### Honka Stand 82

Tel: 01271 325516 Email: uksales@honka.com www.honka.com/gb/en/

#### **HD Services** Limited



Stand 185
Thorne Barton Farm Chesham Road, Ashley Green, Chesham, Buckinghamshire, HP5 3PQ Tel: 01494 792000 Email: enquiries@thehdgroup.co.uk www.hdservicesltd.co.uk

H.D. Services specialise in the construction and development of boreholes and soakaways and the installation of independent sewage treatment systems and open-loop ground source heat pumps in South East England. We offer a one stop solution for selfbuilders, providing waste and drainage solutions, independent water supplies and renewable heating options - all tailored to individual needs







#### Helical **Systems Ltd**



#### **Stand 89 &**

#### **Groundworks Zone** The Old Police Station, 195 Main Road,

Biggin Hill, Kent TN16 3JU Tel: +44(0)1959 541148 Fax: +44(0)1959 540841 Email: enq@helicalsystems.co.uk www.helicalsystems.co.uk

The GroundScrew screwpile provides cost effective engineered foundations for newbuild applications. Suitable for any type of construction, loads and soils. Used in conjunction with a Jacking Cap, GroundScrews can also be used for underpinning.

Our HeliTie range of helical stainless steel products provides solutions for new build and remedial specifications



#### **Home Protection Trusts**

#### Who Will **Inherit Your** Home?

#### **Professional** Services Hub

Tel: 01225 230025 Mob: 07775 557933

Email: jerrywalsingham@outlook.com

What have you done to ensure your family home ends up in the right hands? And the rest of your estate too.

A Will alone is not enough. A bit like single glazing really - it's no longer fit

You can take control today. Book a chat with me. It's free.

I can save your family £000's and thousands of tears.

You have nothing to lose. Your family however, have a great deal to gain!

Find me in the Ask the Expert arena or please scan my display in the Hub



#### **Hunter Stoves** Stand 112

Tel: 01932 440019 Email: info@hunterstoves.co.uk www.hunterstoves.co.uk

#### **Hybrid MMC** Walls & Structures Zone

Tel: 03300 111 283 Email: quentin@hybridmmc.co.uk www.hybridmmc.co.uk

# **HPV Series Heat Pump Ventilation**



#### Stand 58

Swallow House, Cotswold Business Village, Moreton in Marsh GL56 0JQ Tel: 0345 260 0123 Twitter: @TotalHomeEnviro

Twitter: @TotalHomeEnviro Email: info@totalhome.co.uk www.totalhome.co.uk

Heat Pump Ventilation provides a highly energy efficient heating system redefining levels of comfort. It gives convenient delivery of heating, cooling, hot water and heat recovery ventilation, with unparalleled levels of responsiveness. Typical COP's of 7.5, why would you ever want to go back to traditional heating methods? Suitable for super-insulated and airtight homes.



#### IIIbruck (Construction Products Group)

Piazza

Tel: 0800 014 8901 Email: sales.uk@cpg-europe.com www.illbruck.com

#### Infraheat Stand 55

Tel: +44(0)1942 565000 Email: info@infraheat.co.uk www.infraheat.co.uk

#### Input Joinery Stand 56

Tel: 01264 771900 Email: info@inputjoinery.co.uk www.inputjoinery.co.uk

#### Integraspec Stand 84

Tel: 02895 906508 Email: admin@integraspec.co.uk www.integraspec.co.uk

#### iGarden Vision Stand 187

Tel: 0333 577 1553 Email: hello@igardenvision.co.uk www.igardenvision.co.uk

#### JML SIPs



#### Stand 74

5 Strathearn House Maidenplain Place Aberuthven Perthshire PH3 1GX Tel: 01764 663271 Email: info@jmlsips.co.uk Web: www.jmlsips.co.uk

JML SIPs design, supply and manufacture Structural Insulated Panel kit systems for your new build home. SIPs are a high-performance building system offering excellent thermal efficiency. We are an award-winning company delivering well-designed, low energy kit homes for almost twenty years. Our expert team offers innovative, sustainable, and energy-efficient solutions across the UK. We are committed to quality and the delivery of excellent customer service – every time.



#### Ketley Brick Roof Zone & Brick Library

Tel: 01384 78361 Email: sales@ketley-brick.co.uk www.ketley-brick.co.uk

#### Kensa Heat Pumps



### Stand 68 & Groundworks Zone

Mount Wellington, Chacewater, Truro, Cornwall TR4 8RJ Tel: 0345 222 4328 Email: enquiries@thekensagroup.com www.kensaheatpumps.com

The UK's leading ground source heat pump brand Design | Supply | Support

Kensa Heat Pumps has been manufacturing award-winning ground source heat pumps since 1999.

Kensa provides reliable, renewable heating and cooling systems as alternatives to polluting fossil fuels.

Every ground source system is crafted by experts to deliver low-carbon, affordable and sustainable comfort all year round. Made in Britain, especially for UK buildings.



#### Kindly Professional Services Hub

Tel: 07767 485376 Email: designers@studiobinteriordesign.co.uk www.bykindly.co.uk

#### Kingspan Timber Solutions The Potton House

Tel: 01352 716100 Email: info@kingspanpanels.com www.kingspantimbersolutions.co.uk

#### Kloepping TSS Finishes Zone

Tel: 01622 541077 Email: info@kloeppingtss.co.uk www.kloeppingtss.co.uk

#### Kloeber



#### Stand 204

Showrooms in Cambridgeshire, Buckinghamshire, West Sussex and Middlesex. 01487 740044 Email: info@kloeber.co.uk www.kloeber.co.uk

Award-winning Kloeber is a marketleading manufacturer and supplier of bespoke doors and windows including the FunkyFront entrance door, bifold, sliding and French doors, windows, rooflights and fixed glazing in timber, aluminium and alu-clad. From detailed site surveys to installation services, Kloeber offer the complete package to the self-builder and home improver.



#### Leka Systems Stand 79 & Outdoor Living Zone Tel: 0800 773 4040

Tel: 0800 773 4040 Email: sales@lekasystems.co.uk www.lekasystems.co.uk

#### Level Access Lifts Stand 132

Tel: 023 8081 4924 Email: info@levellifts.co.uk www.levellifts.co.uk

# LG Electronics UK Limited Stand 123 & Professional Services Hub

Tel: 0344 847 5454 Email: HVAC.marketing@lge.com www.lg.com/uk/heating

# LifesTiles Stand 181 & Roof Zone

Tel: +44 (0) 1787 237057 Email: sales@lifestiles.co.uk www.lifestiles.co.uk

# Mark Doodes Planning



#### Professional Services Hub

130 High Street, Marlborough, SN1LZ Tel: 01672 539517

Email: info@markdoodesplanning.co.uk www.markdoodesplanning.co.uk

Mark Doodes Planning (MDP) are Chartered Town Planners offering a full range of professional services to self-builders, property developers, homeowners, and small businesses. MDP advise clients on all property and land decisions from small developments to whole new housing estates including the drafting, proofing, and submission of all necessary documentation, including the preparation of drawings.

All advice is professionally insured and most work is undertaken on a fixed fee basis. MDP cover projects all over the UK and overseas and are not restricted to "local" projects and can work as part of a wider team or as managing consultants.

MDP has a successful track record in providing robust advice to clients resulting in around 75% of all new work being from referral. Some examples of MDP's work can be seen under the projects tab, and can be provided references (subject to client agreement) from delighted customers or have a look at MDP's 44 five-star Google Reviews.



#### Marmox (UK) Ltd



Marmox gives you more!

#### Stand 8, 36 & 167

101-103 Hopewell Drive, Chatham, Kent ME57NP Tel: 01634 835290 Fax: 01634 835299

Email: sales@marmox.co.uk

Marmox manufacture Multiboard, a lightweight, waterproof, insulating tile backer board which can also be used for dry-lining. Multiboard can be used in conjunction with our shower formers to create walk-in shower areas.

Marmox UK also supplies Marmox Thermoblock, the load-bearing thermal bridging block.



#### **Mayfair Worktops**



#### Stand 78

Tel: 0800 432 0267 Email: info@mayfairworktops.co.uk www.mayfairworktops.co.uk

We are now proudly the UK's largest supplier of Granite, Quartz and Porcelain worktops for homes and businesses. Operating nationwide for over 25 years means that we have installed granite worktops in every postcode in the country.





#### Marsh Industries Ltd Stand 148

Tel: 01933 654582 Email: sales@marshindustries.co.uk www.marshindustries.co.uk

# NaCSBA Professional Services Hub

Tel: 07387 725 106 Email: info@nacsba.org.uk www.nacsba.org.uk

#### Northcot Brick 62a, Brick Library & Finishes Zone

Tel: 01386 700551 Fax: 01386 700852 Email: sales@northcotbrick.co.uk www.northcotbrick.co.uk

#### MBC Timber Frame Stand 93 & Walls & Structures Zone

Tel: 01452 346499 Email: info@mbctimberframe.co.uk www.mbctimberframe.co.uk

#### Metal Solutions (SSAB GreenCoat Colourful Steel) Stand 122

Tel: 01204 491800 Email: sales@metalsolutions.uk.com www.metalsolutions.uk.com

#### Millworks Stand 205

Tel: 01223 967733 Email: info@millworks.co.uk www.millworks.co.uk

#### Mixergy Stand 105

Tel: 01865 884 343 Email: enquiries@mixergy.co.uk www.mixergy.co.uk

#### Modern Masonry Professional Professional Services Hub / Walls & Structures Zone

Tel: 01162 325 170 Email: info@modernmasonry.co.uk www.modernmasonry.co.uk/

#### Niko Home Control

#### MOSSTECH

Home Control

#### Stand 77

Unit 8 Green Court Village Farm Industrial Estate Pyle, Bridgend CF33 6BN Tel: 01656 746766 Option 2 Email: niko@mosstech.co.uk www.homecontrol.uk.com

Changing the way you live in your home. A multi award-winning intelligent home automation system like no other. Beautifully streamlined design, easy to use and cost effective. Niko Home Control enables you to control and automate heating, lighting and music as well as shading and ventilation seamlessly through touchscreen technology and a huge range of led switches.



# Nordic Garden Buildings Stand 65 & Outdoor Living Zone

Tel: 0800 160 1710 Email: info@nordicgardenbuildings.com www.nordicgardenbuildings.com

#### Norrsken Stand 157 & 158

Tel: 01202 632777 Email: hello@norrsken.co.uk

#### Novoferm UK Stand 177-178

Tel: 01582 563777 Email: marketing@novoferm.co.uk

#### Nudura (Construction Products Group)

Piazza

Tel: 0800 014 8901 Email: sales.uk@cpg-europe.com www.nudura.co.uk

#### Nu-Heat Underfloor Heating & Renewables



#### **Stand 91 &**

#### Renovation House Heathpark House, Devonshire Road,

Heathpark Industrial Estate, Honiton, Devon, EX14 1SD Tel: 01404 540650 Email: info@nu-heat.co.uk Web: www.nu-heat.co.uk Twitter: @nuheatuk Facebook: www.facebook.com/nuheatuk

Award-winning underfloor heating (UFH) systems and customer service, unbeatable expertise in integrating renewables, bespoke system design and the very best technical knowledge makes Nu-Heat the chosen supplier for thousands of UK homeowners. View our specialist UFH and renewable solutions on stand 91 and upstairs in the Renovation House.



## Oxon Energy Stand 219

Tel: 01491 410110 Email: info@oxonenergy.com www.oxonenergy.com

#### Palmer + Partners Stand 218

Tel: +44 (0) 1787 237057 Email: studio@palmerandpartners.co.uk www.palmerandpartners.co.uk

#### Partel Stand 88

Tel: 02037 401918 Email: sales@partel.co.uk www.partel.co.uk

#### Passivhaus Homes Stand 110 & 111

Tel: 0345 257 1500 Email: jae@phhomes.co.uk www.phhomes.co.uk

## PBT Installations Stand 143

Tel: 01242 323923 Email: info@pbtinstallations.co.uk https://pbtinstallations.co.uk/

# Pietra Wood & Stone Finishes Zone

Tel: 01225 783527 Email: info@pwasltd.com www.pietrawoodandstone.com

# Potton Professional Services Hub & The Potton House

Tel: 01767 676400 www.potton.co.uk

# PKOM 4 Compact Service Unit



#### Stand 58

Swallow House, Cotswold Business Village, Moreton in Marsh GL56 0JQ Tel: 0345 260 0123 Twitter: @TotalHomeEnviro Email: info@totalhome.co.uk

www.totalhome.co.uk

The PKOM 4 is a compact service unit providing heat recovery ventilation, energy efficient space heating, space cooling and 212 litres of domestic hot water. It has two heat pumps so that it can simultaneously heat or cool the air, whilst heating water. Suitable for airtight, well insulated flats and small townhouses.



#### Pura® NFC

PURA®

performance panels

#### Stand 96

Tel: +44 (0) 300 303 5874
Email: support@pura-uk.com
Web: www.pura-uk.com
Facebook: @puranfcuk
Instagram: pura\_nfc\_uk

Transform your dream home exterior with Pura® NFC.

This complete cladding solution will leave the exterior of your home looking stunning for decades as well as being durable and low maintenance.

Whether it be for a new build or a renovation, Pura® NFC enables you to create a visually stunning home that has character, personality, and individual style.

By incorporating Pura® NFC into your design, you can have peace of mind, knowing that your exterior cladding keeps its vibrant beauty year after year, without the worry of maintenance.



# Premier Loft Ladders

**Roof Zone** 

Tel: 0345 9000 195 Email: sales@premierlanternroofs.co.uk www.premierloftladders.com

#### Project CURV Stand 48

Tel: 0800 061 2145 Email: enquiries@projectcurv.co.uk www.projectcurv.co.uk

# Quantiv Professional Services Hub

Tel: 07811 475193 Email: tim@quantiv.uk www.quantiv.uk

#### Radix Base Systems Stand 217

Tel: 01382 819 458 Email: sales@radixgroup.co.uk www.radixgroup.co.uk

#### Rainbow International

#### Stand 186

Tel: 01623 422488
Email: enquiries@rainbow-int.co.uk
www.rainbow-int.co.uk

### Rawington Stand 86

Tel: 01452 764875 Email: info@rawington.com www.rawington.com

# Roseview Windows Stand 133

Tel: 01234 712 657 Email: info@roseview.co.uk www.roseview.co.uk

#### Rainclear Systems Ltd



Unit 34A, Ganton Way, Swindon, Wilts SN2 8ES Tel: 0800 644 44 26 Email: sales@rainclear.co.uk www.rainclear.co.uk

Gable End

The UK's leading online retailer and stockist of metal rainwater systems – effective and long-lasting guttering and downpipes to protect and enhance your property. We've a friendly and knowledgeable team available from 8am -5pm on a Freephone number offering quotes, advice and take-off from architect drawings; Next day delivery on a huge range of stocked products; Free delivery on orders over £600 net and secure online payment by credit card or PayPal.



#### RGB Communications Stand 104

Tel: 01488 73366 Email: info@rgbcomms.co.uk www.rgbcomms.co.uk

#### RK Door Systems Stand 30

Tel: 01872 222300 Email: info@rkdoorsystems.co.uk www.rkdoorsystems.co.uk

#### RK Steel Stand 46

Tel: 01872 261260 Email: info@rkdoorsystems.co.uk www.rksteel.co.uk

# Royal Institute of British Architects (RIBA)

### Professional Services Hub

Finding an architect: 020 7307 3700 All other enquiries: 020 7580 5533 www.architecture.com/UseAnArchitect

#### Rumbold Ayers Professional Services Hub

Tel: 01722 714443 Fax: 7801 340253 Email: svend@rumbold-ayers.co.uk www.rumbold-ayers.co.uk

#### **ROCKWOOL**



#### Stand 176

Tel: 01656 868 400 rockwool.link/nsbro

ROCKWOOL is a leading manufacturer of stone wool insulation offering a full range of products widely used by self-builders to make homes quieter, safer and warmer.

Made from volcanic rock – one of the most abundant natural materials on the planet – stone wool provides thermal, acoustic and fire protection, plus it can be recycled and re-used indefinitely.



#### SA Energy Stand 57

Tel: 01329 595283 Email: hello@sa-energy.co.uk www.sa-energy.co.uk

### Safeguard Europe Stand 24

Tel: 01403 210204 Email: info@safeguardeurope.com www.safeguardeurope.com

#### Sage Cottage Studio Professional Services Hub

Tel: 07595391938 Email: info@scstudio.co.uk www.scstudio.co.uk

#### Rainwater Harvesting Stand 144

Tel: 01733 405 111 Email: info@rainwaterharvesting.co.uk www.rainwaterharvesting.co.uk

### Rationel Stand 101

Tel: 01536 315023 enquiries@dovista.com www.rationel.co.uk

#### Scandia-Hus Stand 52

Tel: 01342 838060 Email: sales@scandia-hus.co.uk www.scandia-hus.co.uk

# Scandinavian Homes Professional Services Hub & Walls & Structures Zone

Tel: 0845 299 6337 / 01274 866831 (9am-5pm) Email: info@scandinavianhomes.com www.scandinavianhomes.com

#### Scandinavian Trading Stand 197, Finishes Zone & Renovation House

Tel: 01932 645050 Email: sales@scandinaviantrading.co.uk www.scandinaviantrading.co.uk

#### Scotframe Piazza

Tel: 01467 624440 Email: swindon@scotframe.co.uk www.scotframe.co.uk

#### Seconds & Co



#### Stand 60

Presteigne Industrial Estate Presteigne, Powys LD8 2UF Tel: 01544 260201 Email: sales@secondsandco.co.uk www.secondsandco.co.uk

The ONLY approved seller of Kingspan & Kooltherm Insulation Board, SECONDS. Delivery normally within 10-15 working days from your nearest branch to Mainland England, Wales and most of Mainland Scotland. We have supplied the trade and end users for over 20 years with our Insulation Boards.



# Self Build Assist Stand 4 & Piazza

Tel: 0330 043 7364 Email: info@selfbuildassist.com

# Simpsons Strong-Tie Stand 202 & Outdoor Living Zone

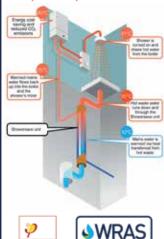
Tel: 01827 255 600 Email: uksales@strongtie.com www.strongtie.com



Email: sales@showersave.com www.showersave.com

Wonderfully simple, cost effective energy saving. Why wouldn't you?

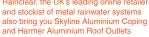
- ✓ Save £s as you shower
- ✓ Easy to install✓ No maintenance
- ✓ No maintenance
  ✓ 100.000+ installations
- ✓ Compliments heat pumps
- ✓ Embodied carbon recovery <4 years
- / Reduces home energy costs
- √ 30+ year product life
- 5 year warranty



#### SkyGarden Stand 179

Tel: 01242 620905 Email: enquiries@sky-garden.co.uk www.sky-garden.co.uk









# Shutters Factory Finishes Zone

Tel: 0148 392 3825 Email: silviu@shuttersfactory.co.uk www.shuttersfactory.co.uk

# Squaredeal UPVC Stand 163

Tel: 0800 731 2092 Email: info@squaredealupvc.co.uk www.squaredealupvcshop.co.uk

#### Solar-Shield



#### Stand 69

The Byre, Sutton Farm, Claverley, WV5 7DD Tel: 03302 020 701 Email: info@solar-shield.co.uk www.solar-shield.co.uk

Solar-Shield offers complete exterior shading solutions for home owners and self builders. Our external shading products are compliant with the Part O regulation requirement and can generate long term energy savings by providing total control over heat and solar glare. From stunning external louvres, vertical screens, venetian blinds and patio awnings, we have a solution to suit every exterior shading requirement.



#### Sto Ltd Stand 126, Dale House & Renovation House

Tel: 0330 024 2666 Email: werkstatt@sto.com www.sto.co.uk

#### Stovax Heating Group Stand 70

Tel: 01392 474000 Email: internalsales@stovax.com www.stovax.com

#### Structural Timber Association Professional Services Hub

Tel: 01259 272140 Fax: 01259 272141 Email: office@structuraltimber.co.uk www.structuraltimber.co.uk

#### **SPC Heat Cloud**



#### **Renovation House**

#### **& Stand 72**

SPC House, Evington Valley Road, Leicester, LE5 5LU Tel: 0116 249 0044 Email: heatcloud@spc-hvac.co.uk Web: www.heat-cloud.co.uk

Heat Cloud – Invisible Radiant Heating & Cooling

#### The must have alternative to Underfloor Heating!

SPC Heat Cloud is a high tech radiant panel offering efficient heating performance from low water temperature systems (e.g. heat pumps) along with low inertia and fast response times. Available in bespoke sizes and a range of pipe configurations, Heat Cloud fits within the building's ceilings, walls or a combination of both.

When using Heat Cloud, space air temperatures can be kept around 3°C below the traditional temperatures used for convective systems with no reduction in perceived comfort. The result of this and the system's rapid response times combine to reduce energy bills.

Come and see us at stand 72 and on the ground floor of the renovation house.



# **Tapco Roofing Products**

### \*TAPCOROOFING PRODUCTS

#### **Roof Zone**

Unit 32 Tokenspire Business Park Hull Road, Woodmansey, Beverley, East Yorkshire HU17 0TB Tel: 01482 880478 Email: info@tapcoslate.com www.tapcoroofingproducts.com

Tapco Roofing Products provides roofing solutions using natural slate and cedar textures. Advanced materials and engineering provide sustainability such as a long lifecycle, extreme durability and end-of-life recyclability. Tapco Roofing Products are premium products with premium performance, offering beauty that is built to last, high industry performance ratings, and a 40-year Warranty.

TapcoSlate Classic, our flagship composite slate product, is BBA, ETA & UKTA certified, has CE & UKCA conformity marking, and can be used on pitched roofs from 12 to 70 degrees. It's highly impact resistant, can be easily cut into shape, has very little wastage, and really easy to install, which makes it the ideal roofing material for self-build homes.



#### Sunshield Stand 83

Tel: +31 162 438 117 Email: info@sunshield.nl www.sunshieldglobal.com

#### Techno Metal Post Stand 113

Tel: 07795 198 105 Email: guillaume.danis@technometalpost.com www.technometalpost.com

#### **TeleBeam**





#### Stand 170

Unit 6, Devizes Trade Centre, Hopton Park, Devizes, Wiltshire, SN10 2EH Tel: 01380 739000 Email: info@telebeam.co.uk www.telebeam.co.uk

Don't be put off by modern trusses any more – TeleBeam is the answer for your loft conversion

Forget heavy steel beams and cranes. TeleBeam is a multi-award winning product offering loft converters, builders and home owners the first totally bespoke pre-fabricated loft conversion system which deals with a wide range of roof spans and pitches.



# The Bamboo Flooring Co



### Stand 80 & Renovation House

Unit 5 Euston Street, Freemens Common, Leicester, LE2 7ST Tel: 0116 2741050 Email:

mail@bambooflooringcompany.com

The Bamboo Flooring Company was established in 2004 and is a distributor and retailer of high quality bamboo flooring and matching flooring accessories, including bamboo flooring that is compatible with underfloor heating. Bamboo flooring is extremely durable, eco-friendly and sustainable and very cost effective compared to hardwood. We offer next day delivery across the UK.



# The Residence Collection



RESIDENCE 9. RESIDENCE 7 RESIDENCE 2 RESIDENCE 0

#### Stand 206 & 207

Unit C, Quedgeley West Business Park, Gloucester, GL2 4PA Tel: 01452 345827 Email:

journey@residencecollection.co.uk www.residencecollection.co.uk

The Residence Collection is a suite of window and door systems, all designed and made in Britain. They fuse aesthetics and performance to create the ultimate alternative to standard upvc, timber and aluminium. All systems have a stylish flush exterior and each system has a different interior look, available in over 40 colour options. They can achieve a u-value of 0.74 with triple glazing. All our windows and doors are virtually maintenance free, no painting or sanding required and are fully recyclable. The perfect choice for both renovations and self-build. Search #residencecollection on Instagram to see live examples!



#### **Terzetto Stone**



#### Stand 230

Head Office: Unit 24 Centre Park, Marston Moor Business Park, Near Wetherby, YO26 7QF Tel: 01423 358855 Email: sales@terzettostone.co.uk Website: www.terzettostone.co.uk

Terzetto Stone specialises in beautiful natural stone and porcelain floor and wall tiles, creating a stunning finish for your home.

We have a wide range of products for every room, including many tiles with an inside out option.

Delivering UK wide with showrooms in Yorkshire, Cheshire, Warwickshire, Hertfordshire and Oxfordshire.



# Theben Automation Stand 115

Tel: 07474 692269 Email: hotline@theben.de www.theben.de/home-en-gb

#### The Bat Conservation Trust Stand 190

Tel: 0345 1300 228 Email: enquiries@bats.org.uk www.bats.org.uk

#### The Concrete Centre Professional Services Hub

Gillingham House, 38-44 Gillingham St, London, SW1v 1HU Email: nsbrc@concretecentre.com www.concretecentre.com

# Thermosphere Stand 3 & 114

Tel: 0800 019 5899 Email: hello@thermosphere.com www.thermosphere.com

# The National Federation of Roofing Contractors Professional Services Hub

Tel: 020 7638 7663 Email: helpdesk@nfrc.co.uk www.nfrc.co.uk

#### The Rooflight **Association** (formally NARM) **Professional** Services Hub

Tel: 0161 224 7477 Email: info@rooflightassociation.org www.rooflightassociation.org

#### The Rooflight Co.

- THE

#### ROOFLIGHT CO.

— COTSWOLDS —

#### Stand 131 &

#### Renovation House

Unit T1, Bourton Industrial Park, Bourton-on-the-Water, Cheltenham, Gloucestershire. GL54 2HQ Visit www.therooflightco.com, call 01993 833155 or email hello@therooflightco.com

As the inventors of the Conservation Rooflight and still the leading brand in rooflights for heritage and historical buildings and properties in Areas of Outstanding Natural Beauty, we have been innovating that design for thirty years to incorporate a range of modern and conservation rooflights for both pitched and flat roofs, that remain sympathetic to a building's heritage and location, whilst incorporating modern performance



#### **Total Home Environment Ltd**




#### **Stand 58 &**

#### Renovation House

Swallow House, Cotswold Business Village, Moreton in Marsh GL56 0JQ Tel: 0345 260 0123

Twitter: @TotalHomeEnviro Email: info@totalhome.co.uk www.totalhome.co.uk

Helping you create and enjoy an energy efficient, healthy home. Heat pump ventilation, heat recovery ventilation, air source heat pumps, compact service units and central vacuum systems. With 25 years' experience in 3D system design, room-by-room heat loss calculations, installation, commissioning and servicing, we exceed expectations. Passivhaus Trust and NaCSBA members.



#### Unico Inc.



#### Stand 136

Tel: 01384 422094 Email: unico@bellplumbing.co.uk www.unicosystem.co.uk

The energy efficient Unico System is a simple solution offering heating, cooling and ventilation within your home. The central air distribution system can greatly enhance your indoor air quality by integrating fresh air filters and UV technology.



#### **VAT Reclaims by Andrew Jones** Oak Wall Bav

Tel: 01269 825248 Email: andrew@vat431.co.uk www.vat431.co.uk

#### **UK Glass Centre** Stand 194

Tel: 0333 200 4922 Email: info@ukglasscentre.co.uk www.ukglasscentre.co.uk

#### **Ultraline Finishes Zone**

Tel: 0121 550 3066 Email: info@ultraline.co.uk www.ultraline.co.uk

#### Velfac Stand 203 & Renovation House

Tel: 01536 313 552 Fax: 01223 897101 Email: directestimating@VELFAC.co.uk www.VELFAC.co.uk

#### Velux Stand 62 & Roof Zone

Tel: 01592 778225 Email: technical@velux.co.uk www.velux.co.uk

#### Unilin Stand 161

Tel: 0371 222 1033 Email: info.ui@unilin.com www.unilininsulation.co.uk

#### Veritas Stand 100

Tel: 01225 941043 Email: enquiries@veritas-gs.com www.veritas-gs.com

# Warmcel (PYC Construction) Stand 87

Tel: 01938 500797 Email: info@pycgroup.co.uk www.warmcel.co.uk

# Warmcel (PYC Insulation)

Stand 1 Tel: 01938 500797 Email: info@pycgroup.co.uk www.warmcel.co.uk

# Watermark **Stand 47 &** Renovation House

Tel: (0)1844 338137 Email: sales@watermarkgb.co.uk www.watermarkgb.co.uk

## **WERU UK** Stand 108, 120 & Finishes Zone

Tel: 03332 070776 Email: info@weru.co.uk www.weru.co.uk

# Wildlife World Stand 191

Tel: 01666 505333 Email: hello@wildlifeworld.co.uk www.wildlifeworld.co.uk

# Worcester Renewables **Professional** Services Hub

Tel: 01386 871490 Email: info@worcesterrenewables.com www.worcesterrenewables.com

# York **Handmade Brick** 81 & Wall Bay

Tel: 01347 838881 Email: sales@yorkhandmade.co.uk www.yorkhandmade.co.uk

## **Zaptec** Stand 168 & Renovation House

Email: sales@zaptec.com www.zantec.com/en-uk/

# Westminster Stone Company Outdoor Living Zone & Veranda Wall Display

Tel: 01978 710 000 Email: ask@westminsterstone.com www.westminsterstone.com

# **Whistler Grills Ltd**

Stand 124

Tel: 07780 670859 (Chris Holland) Email: chris@whistlergrills.com www.whistlergrills.com

Piazza

51

90

Finishes Zone

163

#### Air Conditioning, **Heating & Cooling**

Air Craft 73 Clivet Group UK 146 & 147 Dantherm 140 LG Electronics UK 123 & Professional Services Hub The Unico System 136 Total Home Environment 58 5 & Renovation House

Air Source Heat Pumps

Air Craft 73 Cool Energy 127 42 & 212 Earth Save Products Firepower 50 & Roof Zone Good Energy Professional Services Hub LG Electronics UK 123 & Professional Services Hub Nu-Heat 91 & Renovation House SPC - Heat Cloud 72 & Renovation House The Unico System Total Home Environment 58 & Renovation House

**Air Tightness** 

Worcester Renewables

Aero Barrier Aldas Professional Services Hub Ecological Building Systems UK 159 & 160

Professional

Services Hub

88

Illbruck (Construction Products Group) Piazza

Partel

**Appliances** 

Greens Carpentry & Building Services

Architectural Design

62.63& AC Architects Professional Services Hub Archi-Scape 44 & Professional Services Hub

Bob Nicholls MCIAT Chartered Architectural Technologist

Professional Services Hub

Eco Design Consultants

Professional Services Hub Eleven Consulting Group 172 & Professional Services Hub

ET Architects + Passivhaus Designers Professional Services Hub

Green Planning Studio Professional Services Hub

Green Space Architects

Professional Services Hub Mark Doodes Planning Professional Services Hub

Palmer + Partners 218 Professional Services Hub & Potton The Potton House

Professional Sage Cottage Studio services hub

Scotframe Timber Engineering

**Associations** 

Association for Environment Conscious Building (AECB) Professional Services Hub

Concrete Block Association

Professional Services Hub

Federation of Master Builders Professional Services Hub

Modern Masonry Professional Services Hub **NaCSBA** Professional Services Hub

National Association of Rooflight

Manufacturers (NARM) Professional Services Hub

Royal Institute of British Architects

Professional Services Hub

Structural Timber Association

Professional Services Hub The Concrete Centre Professional Services Hub

The National Federation of Roofing Contractors Professional Services Hub

**Balustrades** 

Elite Balustrade Systems Mezzanine FH Brundle 155 & 175 Glass & Stainless

**Basements** 

Safeguard Europe 24

**Bathrooms** 

**Custom Basins** 5 Halcyan Water Conditioners 180 Showersave 85 Terzetto 230 **UK Glass Centre** 194 47 & Renovation House Watermark

**Battery Storage** 

Eco Energy Environment 116 & 109 GB Sol 200 Good Energy Professional Services Hub

**Boilers** 

50 & Roof Zone Firepower Halcyan Water Conditioners 180 Thermo Group 3 & 114

Biodiversity

Gaia Energy Eco 188 The Bat Conservation Trust 190 Wildlife World 191

**Biomass Boilers** 

50 & Roof Zone Firepower

Blinds & Window **Furnishings** 

Category / Company

Appeal Group 166 Blindspace Finishes Zone Shutters Factory Ltd Finishes Zone Solar-Shield 69 Sunshield 83

**Bricks & Stone** 

All About Bricks

Concrete Block Association

Roof Zone & Ketley Brick **Brick Library** Modern Masonry Professional

Professional Services Hub

Services Hub Northcot Brick 62a. Brick Library & Finishes Zone

Westmister Stone Outdoor Living Zone & Veranda Wall Display

York Handmade Brick 81 & Wall Bay

**Builders Merchant** 

**Bradfords Building Supplies** New Build Educational Zone Cotswold Steel Eco Merchant 189 & Outdoor

Living Zone

Building Surveyor

Cornerstone (Property MOT) 25

**Central Vacuum Systems** 

Beam Central Vacuums 58 & Renovation House

Cladding

Abet Ltd

Roof Zone & 76 Catnic Urban Cupa Pizarras 125 & Renovation House & Roof Zone East Brothers Timber 215 Euroclad Group (VIEO) 99 Ketley Brick Roof Zone & **Brick Library** Metal Solutions 122 205 Millworks Pura NFC 96 & Dale House

Cladding (Internal Decorative)

Pietra Wood & Stone

Squaredeal UPVC

Abet I td 90 Millworks 205 Pietra Wood & Stone Finishes Zone 197. Finishes Scandinavian Trading Zone & Renovation House

Conservatories

Bison Frames 137 & 165

217

113

### **Damp & Water Proofing**

Cornerstone (Property MOT) 25 Eco Tiffin 75 Safeguard Europe 24

#### Decking

Elite Balustrade Systems Mezzanine FH Brundle 155 & 175 iGarden Vision 187 Millworks 205

#### **Design & Build**

All About Bricks 51 Custom Build Homes Piazza Honka 82 Palmer + Partners 218 Passivhaus Homes 110 & 111 Potton Professional Services Hub & The Potton House Scandia-Hus Scandinavian Homes Professional Services Hub & Walls & Structures Zone

#### Doors (Exterior)

Allwood Windows & Doors 149 Bel'm Entrance Doors 129 Bison Frames UK 137 & 165 Chamberlain Doors 211 **Dale Joinery** The Dale House **Brill Sawmills** 28 Coastal Group 210 ecoHaus Internorm 130 Green Building Store 134, 141 & 142 Input Joinery 56 Kloeber 204 & Finishes Zone Norrsken 157 & 158 Rationel 101 Rawington 86 Residence Collection 206 & 207 **RK Door Systems** 30 **RK Steel** 41 & 46 Ultraline Finishes Zone Velfac 203 & Renovation House Veritas 100

#### Doors (Internal)

WERU UK

Artis Doors Finishes Zone **Brill Sawmills** 28 86 Rawington **RK Steel** 41 & 46 Veritas 100

108, 120 & Finishes Zone

#### **Door Canopie**

Rainclear Systems 15. 18 & The Dale House Gable End

#### Drainage

**Brett Martin** 33 **HD Services** 185 148 Marsh Industries Rainclear Systems 15, 18 & The Dale House Gable End Rainwater Harvesting 144

#### **Driveways**

Stand

Addagrip Terraco 53 & Outdoor Living Zone

#### Electrical Contractor

Aperio Audio Visual

The Potton House & Professional Services Hub

#### Electric Fireplaces & Heaters

Cotswold Heating Solutions 162 Scandinavian Trading 197, Finishes Zone & Renovation House ThermoSphere 3 & 114

#### **Energy Supply**

Good Energy Professional Services Hub

#### **Estate Planning**

Honey Legal Professional Services Hub

#### Charging

Bee Solar Technology 179B Eco Energy 116 & 109 Environment Project CURV 48 Zaptec 168 & Renovation House

#### Fascias Soffits & Copings

Rainclear Systems 15, 18 & The Dale House Gable End Squaredeal UPVC

#### Fencing & Railing

Elite Balustrade Systems Mezzanine FH Brundle 155 & 175 Millworks 205

#### Finance

Buildstore Piazza Homes England Professional Services Hub Quantiv Professional Services Hub

VAT Reclaims by Andrew Jones Oak Wall Bay

#### Fire Protection

EnviroEcoWall 97 Rockwool 176, Self Build Educational Zone & Renovation House

#### Fires, Stoves & Surrounds

Finesse Fireplaces 179A 50 & Roof Zone Firepower Glenn Dimplex 66 & 67 **Hunter Stoves** 112 Stovax Heating Group 70

#### **Fitted Furniture**

Category / Company

Fable Kitchens 199

#### Flood & Fire Damage Repair

186 Rainbow International

#### **Flooring**

**Brill Sawmills** 28 CDI - Innovative Construction Materials 171 Dreadnought Roof Zone & **Brick Library** East Brothers Timber 215 Pietra Wood & Stone Finishes Zone Terzetto 230 The Bamboo Flooring Company 80 & Renovation House Westminster Stone Company

Outdoor Living Zone & Veranda Wall Display

York Handmade Brick 81 & Wall Bay

# Flue and Chimney

Finesse Fireplaces 179A Firepower 50 & Roof Zone

#### **Foundations** & Groundworks

Bee Solar Technology 179B Cotswold Steel 201 89 & Helical Systems Groundworks Zone Hybrid MMC Walls & Structures Zone 93 & Walls & MBC Timber Frame Structures Zone

#### Garage Doors

Techno Metal Post

Radix Base Systems Ltd

Chamberlain Doors 211 Novoferm UK 177-178

## Garden & Landscape

Addagrip Terraco 53 & Outdoor Living Zone Gaia Energy Eco 188 Garden on a roll 174 iGarden Vision 187 Roof Zone & Ketley Brick **Brick Library** LifesTiles 181 & Roof Zone Nordic Garden Buildings 65 & Outdoor Living Zone Professional Rumbold Ayers

Services Hub Sage Cottage Studio Professional

Services Hub SkyGarden 179 230

Terzetto Westminster Stone Company

Outdoor Living Zone & Veranda Wall

Display

Category / Company

Stand

Category / Company

Stand

Category / Company

Stand

Whistler Grills Ltd 124		
Whistler Grills Ltd 124	The Unico System 136	Fable Kitchens 199
		Greens Carpentry &
<b>Garden Offices &amp; Rooms</b>	<b>Home Automation</b>	Building Services 52
		Mayfair Worktops 78
Custom Basins 5	Aperio Audio Visual	UK Glass Centre 194
Leka Systems 79	The Potton House &	Watermark 47 & Renovation House
Nordic Garden Buildings 65 &	Professional Services Hub	Watermark 47 & Heriovation Flouse
Outdoor Living Zone	Chamberlain Doors 211	1:4-
	Niko Home Control 77 &	Lifts
Glass	Renovation House	Gartec 135
	RGB Communications 104	Level Access Lifts 132
Glass & Stainless 39	Theben Automation 115	
UK Glass Centre 194		Lighting &
	<b>Infrared Heaters</b>	Lighting &
<b>Green Roofs</b>		<b>Lighting Design</b>
SkyGarden 179	Discrete Heat 6	Ablectrics 35
City duracin 170	Infraheat 55	Aperio Audio Visual
Crean Wells	Project CURV 48	The Potton House &
Green Walls	SPC - Heat Cloud 72 & Renovation	Professional Services Hub
Gaia Energy Eco 188	House	Avivo Lighting 14
		National Association of Rooflight
<b>Ground Source</b>	Insulated	Manufacturers (NARM)
		Professional Services Hub
<b>Heat Pumps</b>	<b>Concrete Formwork</b>	i Tolessional Services Hub
Air Craft 73	Beco WALLFORM Professional	1 (10
HD Services 185	Services Hub & Walls/Structures Zone	<b>Loft Conversion</b>
Kensa Heat Pumps 68 &	Eco Massive House Walls/Structures	Telebeam 170
Groundworks Zone	Zone	
Nu-Heat 91 & Renovation House	Hybrid MMC Walls &	Laft Laddona
Oxon Energy 219	Structures Zone	Loft Ladders
PBT Installations 143	Integraspec 84	Premier Loft Ladders Roof Zone
Worcester Renewables Professional	Nudura Piazza	
Services Hub	110220	Log Homes
Convided Hab	Insulation	
Hoolth & Cofety Advise	Insulation	Honka 82
Health & Safety Advice	Ecological Building Systems UK	Scandinavian Homes Professional
CLPM Professional Services Hub	159 & 160	Services Hub &
CLPM Professional Services Hub	159 & 160 EnviroEcoWall 97	Walls & Structures Zone
		Walls & Structures Zone
Heating & Energy Advice	EnviroEcoWall 97	
Heating & Energy Advice CLPM Professional Services Hub	EnviroEcoWall 97 Gapotape 1b & Renovation House	Walls & Structures Zone  Oak Frame
Heating & Energy Advice  CLPM Professional Services Hub  Clivet Group UK 146 & 147	EnviroEcoWall 97 Gapotape 1b & Renovation House Marmox (UK) 8, 36 & 167	Walls & Structures Zone
Heating & Energy Advice  CLPM Professional Services Hub  Clivet Group UK 146 & 147  Glen Dimplex Flame 66 & 67	EnviroEcoWall 97 Gapotape 1b & Renovation House Marmox (UK) 8, 36 & 167 Partel 88	Walls & Structures Zone  Oak Frame  Carpenter Oak Professional
Heating & Energy Advice  CLPM Professional Services Hub  Clivet Group UK 146 & 147  Glen Dimplex Flame 66 & 67  Hunter Stoves 112	EnviroEcoWall 97 Gapotape 1b & Renovation House Marmox (UK) 8, 36 & 167 Partel 88 Rockwool 176, Self Build Educational	Walls & Structures Zone  Oak Frame  Carpenter Oak Professional Services Hub
Heating & Energy Advice  CLPM Professional Services Hub  Clivet Group UK 146 & 147  Glen Dimplex Flame 66 & 67  Hunter Stoves 112  Mixergy 105	EnviroEcoWall 97 Gapotape 1b & Renovation House Marmox (UK) 8, 36 & 167 Partel 88 Rockwool 176, Self Build Educational Zone & Renovation House	Walls & Structures Zone  Oak Frame  Carpenter Oak Professional Services Hub & Walls/Structures Zone
Heating & Energy Advice  CLPM Professional Services Hub  Clivet Group UK 146 & 147  Glen Dimplex Flame 66 & 67  Hunter Stoves 112  Mixergy 105  SPC - Heat Cloud 72 & Renovation	EnviroEcoWall 97 Gapotape 1b & Renovation House Marmox (UK) 8, 36 & 167 Partel 88 Rockwool 176, Self Build Educational Zone & Renovation House Safeguard Europe 24	Walls & Structures Zone  Oak Frame  Carpenter Oak Professional Services Hub & Walls/Structures Zone  English Brothers Professional
Heating & Energy Advice  CLPM Professional Services Hub  Clivet Group UK 146 & 147  Glen Dimplex Flame 66 & 67  Hunter Stoves 112  Mixergy 105  SPC - Heat Cloud 72 & Renovation  House	Seconds & Co   Co   Co   Co   Co   Co   Co   Co	Walls & Structures Zone  Oak Frame  Carpenter Oak Professional Services Hub & Walls/Structures Zone English Brothers Professional Services Hub & 61
Heating & Energy Advice  CLPM Professional Services Hub Clivet Group UK 146 & 147 Glen Dimplex Flame 66 & 67 Hunter Stoves 112 Mixergy 105 SPC - Heat Cloud 72 & Renovation House Stovax Heating Group 70	Seconds & Co Sto Ltd   15 & Renovation House   97   97   97   97   97   97   97   9	Walls & Structures Zone  Oak Frame  Carpenter Oak Professional Services Hub & Walls/Structures Zone English Brothers Professional Services Hub & 61  Outdoor Kitchens
Heating & Energy Advice  CLPM Professional Services Hub Clivet Group UK 146 & 147 Glen Dimplex Flame 66 & 67 Hunter Stoves 112 Mixergy 105 SPC - Heat Cloud 72 & Renovation House Stovax Heating Group 70 Total Home Environment 58,	EnviroEcoWall   97	Walls & Structures Zone  Oak Frame  Carpenter Oak Professional Services Hub & Walls/Structures Zone English Brothers Professional Services Hub & 61
Heating & Energy Advice  CLPM Professional Services Hub Clivet Group UK 146 & 147 Glen Dimplex Flame 66 & 67 Hunter Stoves 112 Mixergy 105 SPC - Heat Cloud 72 & Renovation House Stovax Heating Group 70	EnviroEcoWall 97 Gapotape 1b & Renovation House Marmox (UK) 8, 36 & 167 Partel 88 Rockwool 176, Self Build Educational Zone & Renovation House Safeguard Europe 24 Seconds & Co 66 Sto Ltd 126, Dale House & Renovation House Unilin 161 Warmcel (PYC Insulation) 1	Walls & Structures Zone  Oak Frame  Carpenter Oak Professional Services Hub & Walls/Structures Zone English Brothers Professional Services Hub & 61  Outdoor Kitchens
Heating & Energy Advice CLPM Professional Services Hub Clivet Group UK 146 & 147 Glen Dimplex Flame 66 & 67 Hunter Stoves 112 Mixergy 105 SPC - Heat Cloud 72 & Renovation House Stovax Heating Group 70 Total Home Environment 58, Renovation House	EnviroEcoWall   97	Walls & Structures Zone  Oak Frame Carpenter Oak Professional Services Hub & Walls/Structures Zone English Brothers Professional Services Hub & 61  Outdoor Kitchens Whistler Grills Ltd 124
Heating & Energy Advice CLPM Professional Services Hub Clivet Group UK 146 & 147 Glen Dimplex Flame 66 & 67 Hunter Stoves 112 Mixergy 105 SPC - Heat Cloud 72 & Renovation House Stovax Heating Group 70 Total Home Environment 58, Renovation House	EnviroEcoWall Gapotape 1b & Renovation House Marmox (UK) Partel 88 Rockwool 176, Self Build Educational Zone & Renovation House Safeguard Europe 24 Seconds & Co Sto Ltd 126, Dale House & Renovation House Unilin 161 Warmcel (PYC Insulation) 1 Warmcel (PYC Construction) 87	Walls & Structures Zone  Oak Frame Carpenter Oak Professional Services Hub & Walls/Structures Zone English Brothers Professional Services Hub & 61  Outdoor Kitchens Whistler Grills Ltd 124  Passivhaus Design
Heating & Energy Advice CLPM Professional Services Hub Clivet Group UK 146 & 147 Glen Dimplex Flame 66 & 67 Hunter Stoves 112 Mixergy 105 SPC - Heat Cloud 72 & Renovation House Stovax Heating Group 70 Total Home Environment 58, Renovation House	EnviroEcoWall 97 Gapotape 1b & Renovation House Marmox (UK) 8, 36 & 167 Partel 88 Rockwool 176, Self Build Educational Zone & Renovation House Safeguard Europe 24 Seconds & Co 66 Sto Ltd 126, Dale House & Renovation House Unilin 161 Warmcel (PYC Insulation) 1	Oak Frame Carpenter Oak Professional Services Hub & Walls/Structures Zone English Brothers Professional Services Hub & 61  Outdoor Kitchens Whistler Grills Ltd 124  Passivhaus Design AC Architects 62, 63 &
Heating & Energy Advice  CLPM Professional Services Hub Clivet Group UK 146 & 147 Glen Dimplex Flame 66 & 67 Hunter Stoves 112 Mixergy 105 SPC - Heat Cloud 72 & Renovation House Stovax Heating Group 70 Total Home Environment 58, Renovation House  Heat Recovery & Ventilation	Sample	Walls & Structures Zone  Oak Frame Carpenter Oak Professional Services Hub & Walls/Structures Zone English Brothers Professional Services Hub & 61  Outdoor Kitchens Whistler Grills Ltd 124  Passivhaus Design  AC Architects 62, 63 & Professional Services Hub
Heating & Energy Advice  CLPM Professional Services Hub Clivet Group UK 146 & 147 Glen Dimplex Flame 66 & 67 Hunter Stoves 112 Mixergy 105 SPC - Heat Cloud 72 & Renovation House Stovax Heating Group 70 Total Home Environment 58, Renovation House  Heat Recovery & Ventilation  ADM Systems 62b	Sample	Walls & Structures Zone  Oak Frame Carpenter Oak Professional Services Hub & Walls/Structures Zone English Brothers Professional Services Hub & 61  Outdoor Kitchens Whistler Grills Ltd 124  Passivhaus Design AC Architects 62, 63 & Professional Services Hub Archi-Scape 44 & Professional
Heating & Energy Advice  CLPM Professional Services Hub Clivet Group UK 146 & 147 Glen Dimplex Flame 66 & 67 Hunter Stoves 112 Mixergy 105 SPC - Heat Cloud 72 & Renovation House Stovax Heating Group 70 Total Home Environment 58, Renovation House  Heat Recovery & Ventilation  ADM Systems 62b Air Craft 73	Sample	Oak Frame Carpenter Oak Professional Services Hub & Walls/Structures Zone English Brothers Professional Services Hub & 61  Outdoor Kitchens Whistler Grills Ltd 124  Passivhaus Design AC Architects 62, 63 & Professional Services Hub Archi-Scape 44 & Professional Services Hub
Heating & Energy Advice  CLPM Professional Services Hub  Clivet Group UK 146 & 147  Glen Dimplex Flame 66 & 67  Hunter Stoves 112  Mixergy 105  SPC - Heat Cloud 72 & Renovation  House  Stovax Heating Group 70  Total Home Environment 58,  Renovation House  Heat Recovery  & Ventilation  ADM Systems 62b  Air Craft 73  Airflow Developments 152	EnviroEcoWall 97 Gapotape 1b & Renovation House Marmox (UK) 8, 36 & 167 Partel 88 Rockwool 176, Self Build Educational Zone & Renovation House Safeguard Europe 24 Seconds & Co 60 Sto Ltd 126, Dale House & Renovation House Unilin 161 Warmcel (PYC Insulation) 1 Warmcel (PYC Construction) 87  Interior Design  Archi-Scape 44 & Professional Services Hub	Oak Frame Carpenter Oak Professional Services Hub & Walls/Structures Zone English Brothers Professional Services Hub & 61  Outdoor Kitchens Whistler Grills Ltd 124  Passivhaus Design AC Architects 62, 63 & Professional Services Hub Archi-Scape 44 & Professional Services Hub Association for Environment Conscious
Heating & Energy Advice  CLPM Professional Services Hub Clivet Group UK 146 & 147 Glen Dimplex Flame 66 & 67 Hunter Stoves 112 Mixergy 105 SPC - Heat Cloud 72 & Renovation House Stovax Heating Group 70 Total Home Environment 58, Renovation House  Heat Recovery & Ventilation  ADM Systems 62b Air Craft 73 Airflow Developments 152 Dantherm 140	Services Hub	Oak Frame Carpenter Oak Professional Services Hub & Walls/Structures Zone English Brothers Professional Services Hub & 61  Outdoor Kitchens Whistler Grills Ltd 124  Passivhaus Design AC Architects 62, 63 & Professional Services Hub Archi-Scape 44 & Professional Services Hub Association for Environment Conscious Building (AECB) Professional
Heating & Energy Advice  CLPM Professional Services Hub Clivet Group UK 146 & 147 Glen Dimplex Flame 66 & 67 Hunter Stoves 112 Mixergy 105 SPC - Heat Cloud 72 & Renovation House Stovax Heating Group 70 Total Home Environment 58, Renovation House  Heat Recovery & Ventilation  ADM Systems 62b Air Craft 73 Airflow Developments 152 Dantherm 140 Earth Save Products 42 & 212	Services Hub   Fable Kitchens   198   Gartec   199   Gartec   197   Gartec   199   Gartec   197   Gartec   198   Gartec   198   Renovation House   197   1	Oak Frame Carpenter Oak Professional Services Hub & Walls/Structures Zone English Brothers Professional Services Hub & 61  Outdoor Kitchens Whistler Grills Ltd 124  Passivhaus Design AC Architects 62, 63 & Professional Services Hub Archi-Scape 44 & Professional Services Hub Association for Environment Conscious Building (AECB) Professional Services Hub
Heating & Energy Advice  CLPM Professional Services Hub Clivet Group UK 146 & 147 Glen Dimplex Flame 66 & 67 Hunter Stoves 112 Mixergy 105 SPC - Heat Cloud 72 & Renovation House Stovax Heating Group 70 Total Home Environment 58, Renovation House  Heat Recovery & Ventilation  ADM Systems 62b Air Craft 73 Airflow Developments 152 Dantherm 140 Earth Save Products 42 & 212 Envirovent 121	Service   Professional Services Hub   Parte   Professional Services Hub   Professional Services Hub   Professional Services Hub   Parte   Professional Services Hub   Profession	Oak Frame Carpenter Oak Professional Services Hub & Walls/Structures Zone English Brothers Professional Services Hub & 61  Outdoor Kitchens Whistler Grills Ltd 124  Passivhaus Design AC Architects 62, 63 & Professional Services Hub Archi-Scape 44 & Professional Services Hub Association for Environment Conscious Building (AECB) Professional Services Hub Bel'm Entrance Doors 129
Heating & Energy Advice  CLPM Professional Services Hub Clivet Group UK 146 & 147 Glen Dimplex Flame 66 & 67 Hunter Stoves 112 Mixergy 105 SPC - Heat Cloud 72 & Renovation House Stovax Heating Group 70 Total Home Environment 58, Renovation House  Heat Recovery & Ventilation  ADM Systems 62b Air Craft 73 Airflow Developments 152 Dantherm 140 Earth Save Products 42 & 212 Envirovent 121 Green Building Store 134, 141 & 142	Service   Professional   Professional   Professional   Services Hub   Services Hub   Services Lifts   Professional Services Hub   Services	Oak Frame Carpenter Oak Professional Services Hub & Walls/Structures Zone English Brothers Professional Services Hub & 61  Outdoor Kitchens Whistler Grills Ltd 124  Passivhaus Design AC Architects 62, 63 & Professional Services Hub Archi-Scape 44 & Professional Services Hub Association for Environment Conscious Building (AECB) Professional Services Hub Bel'm Entrance Doors 129 Eco Design Consultants
Heating & Energy Advice  CLPM Professional Services Hub Clivet Group UK 146 & 147 Glen Dimplex Flame 66 & 67 Hunter Stoves 112 Mixergy 105 SPC - Heat Cloud 72 & Renovation House Stovax Heating Group 70 Total Home Environment 58, Renovation House  Heat Recovery & Ventilation  ADM Systems 62b Air Craft 73 Airflow Developments 152 Dantherm 140 Earth Save Products 42 & 212 Envirovent 121 Green Building Store 134, 141 & 142 LG Electronics UK 123 &	Service   Professional Services Hub Level Access Lifts   197   Gapotape   1b & Renovation House Marmox (UK)   8, 36 & 167   Partel   88   Rockwool   176, Self Build Educational Zone & Renovation House Safeguard Europe   24   Seconds & Co   60   Sto Ltd   126, Dale House & Renovation House Unilin   161   Warmcel (PYC Insulation)   1   Warmcel (PYC Construction)   87   Interior Design	Oak Frame Carpenter Oak Professional Services Hub & Walls/Structures Zone English Brothers Professional Services Hub & 61  Outdoor Kitchens Whistler Grills Ltd 124  Passivhaus Design AC Architects 62, 63 & Professional Services Hub Archi-Scape 44 & Professional Services Hub Association for Environment Conscious Building (AECB) Professional Services Hub Bel'm Entrance Doors 129
Heating & Energy Advice  CLPM Professional Services Hub Clivet Group UK 146 & 147 Glen Dimplex Flame 66 & 67 Hunter Stoves 112 Mixergy 105 SPC - Heat Cloud 72 & Renovation House Stovax Heating Group 70 Total Home Environment 58, Renovation House  Heat Recovery & Ventilation  ADM Systems 62b Air Craft 73 Airflow Developments 152 Dantherm 140 Earth Save Products 42 & 212 Envirovent 121 Green Building Store 134, 141 & 142 LG Electronics UK 123 & Professional Services Hub	Services   Professional Services Hub Level Access Lifts   132 Scandinavian Trading   15 & Renovation House   176, Self Build Educational Zone & Renovation House   24 Seconds & Co & 60 Sto Ltd & 126, Dale House & Renovation House   176, Dale House   176, Dale House & Renovation House   176, Dale House	Oak Frame  Carpenter Oak Professional Services Hub & Walls/Structures Zone English Brothers Professional Services Hub & 61  Outdoor Kitchens Whistler Grills Ltd 124  Passivhaus Design  AC Architects 62, 63 & Professional Services Hub Archi-Scape 44 & Professional Services Hub Association for Environment Conscious Building (AECB) Professional Services Hub Bel'm Entrance Doors 129 Eco Design Consultants Professional Services Hub
Heating & Energy Advice  CLPM Professional Services Hub Clivet Group UK 146 & 147 Glen Dimplex Flame 66 & 67 Hunter Stoves 112 Mixergy 105 SPC - Heat Cloud 72 & Renovation House Stovax Heating Group 70 Total Home Environment 58, Renovation House  Heat Recovery & Ventilation  ADM Systems 62b Air Craft 73 Airflow Developments 152 Dantherm 140 Earth Save Products 42 & 212 Envirovent 121 Green Building Store 134, 141 & 142 LG Electronics UK 123 & Professional Services Hub Partel 88	Service   Professional   Professional   Services Hub   Fable Kitchens   Sarote & Renovation House   Professional   Services Hub   Level Access Lifts   Sarote & Renovation House   Professional   Scandinavian Trading   197, Finishes   Zone & Renovation House   Professional   Scandinavian Trading   Professional   Profess	Oak Frame  Carpenter Oak Professional Services Hub & Walls/Structures Zone English Brothers Professional Services Hub & 61  Outdoor Kitchens Whistler Grills Ltd 124  Passivhaus Design  AC Architects 62, 63 & Professional Services Hub Archi-Scape 44 & Professional Services Hub Association for Environment Conscious Building (AECB) Professional Services Hub Bel'm Entrance Doors 129 Eco Design Consultants Professional Services Hub  ET Architects + Passivhaus Designers
Heating & Energy Advice  CLPM Professional Services Hub Clivet Group UK 146 & 147 Glen Dimplex Flame 66 & 67 Hunter Stoves 112 Mixergy 105 SPC - Heat Cloud 72 & Renovation House Stovax Heating Group 70 Total Home Environment 58, Renovation House  Heat Recovery & Ventilation  ADM Systems 62b Air Craft 73 Airflow Developments 152 Dantherm 140 Earth Save Products 42 & 212 Envirovent 121 Green Building Store 134, 141 & 142 LG Electronics UK 123 & Professional Services Hub Partel 88 Showersave 85	Service   Professional Services Hub   Fable Kitchens   Sarte   Sarte	Oak Frame  Carpenter Oak Professional Services Hub & Walls/Structures Zone  English Brothers Professional Services Hub & 61  Outdoor Kitchens  Whistler Grills Ltd 124  Passivhaus Design  AC Architects 62, 63 & Professional Services Hub Archi-Scape 44 & Professional Services Hub Association for Environment Conscious Building (AECB) Professional Services Hub Bel'm Entrance Doors 129 Eco Design Consultants Professional Services Hub  ET Architects + Passivhaus Designers Professional Services Hub
Heating & Energy Advice  CLPM Professional Services Hub Clivet Group UK 146 & 147 Glen Dimplex Flame 66 & 67 Hunter Stoves 112 Mixergy 105 SPC - Heat Cloud 72 & Renovation House Stovax Heating Group 70 Total Home Environment 58, Renovation House  Heat Recovery & Ventilation  ADM Systems 62b Air Craft 73 Airflow Developments 152 Dantherm 140 Earth Save Products 42 & 212 Envirovent 121 Green Building Store 134, 141 & 142 LG Electronics UK 123 & Professional Services Hub Partel 88	Service   Professional   Professional   Services Hub   Fable Kitchens   Sarote & Renovation House   Professional   Services Hub   Level Access Lifts   Sarote & Renovation House   Professional   Scandinavian Trading   197, Finishes   Zone & Renovation House   Professional   Scandinavian Trading   Professional   Profess	Oak Frame  Carpenter Oak Professional Services Hub & Walls/Structures Zone  English Brothers Professional Services Hub & 61  Outdoor Kitchens  Whistler Grills Ltd 124  Passivhaus Design  AC Architects 62, 63 & Professional Services Hub Archi-Scape 44 & Professional Services Hub Association for Environment Conscious Building (AECB) Professional Services Hub Bel'm Entrance Doors 129 Eco Design Consultants Professional Services Hub  ET Architects + Passivhaus Designers Professional Services Hub Kensa Heat Pumps 68 &
Heating & Energy Advice  CLPM Professional Services Hub Clivet Group UK 146 & 147 Glen Dimplex Flame 66 & 67 Hunter Stoves 112 Mixergy 105 SPC - Heat Cloud 72 & Renovation House Stovax Heating Group 70 Total Home Environment 58, Renovation House  Heat Recovery & Ventilation  ADM Systems 62b Air Craft 73 Airflow Developments 152 Dantherm 140 Earth Save Products 42 & 212 Envirovent 121 Green Building Store 134, 141 & 142 LG Electronics UK 123 & Professional Services Hub Partel 88 Showersave 85	Service   Professional Services Hub   Fable Kitchens   Sarte   Sarte	Oak Frame  Carpenter Oak Professional Services Hub & Walls/Structures Zone  English Brothers Professional Services Hub & 61  Outdoor Kitchens  Whistler Grills Ltd 124  Passivhaus Design  AC Architects 62, 63 & Professional Services Hub Archi-Scape 44 & Professional Services Hub Association for Environment Conscious Building (AECB) Professional Services Hub Bel'm Entrance Doors 129 Eco Design Consultants Professional Services Hub  ET Architects + Passivhaus Designers Professional Services Hub
Heating & Energy Advice  CLPM Professional Services Hub Clivet Group UK 146 & 147 Glen Dimplex Flame 66 & 67 Hunter Stoves 112 Mixergy 105 SPC - Heat Cloud 72 & Renovation House Stovax Heating Group 70 Total Home Environment 58, Renovation House  Heat Recovery & Ventilation  ADM Systems 62b Air Craft 73 Airflow Developments 152 Dantherm 140 Earth Save Products 42 & 212 Envirovent 121 Green Building Store 134, 141 & 142 LG Electronics UK 123 & Professional Services Hub Partel 88 Showersave 85 Total Home Environment	Services   Professional Services   Professional Services   Public   Professional Services   Public   Professional Services   Public   Professional Services   Public   Publi	Oak Frame  Carpenter Oak Professional Services Hub & Walls/Structures Zone  English Brothers Professional Services Hub & 61  Outdoor Kitchens  Whistler Grills Ltd 124  Passivhaus Design  AC Architects 62, 63 & Professional Services Hub Archi-Scape 44 & Professional Services Hub Association for Environment Conscious Building (AECB) Professional Services Hub Bel'm Entrance Doors 129 Eco Design Consultants Professional Services Hub  ET Architects + Passivhaus Designers Professional Services Hub Kensa Heat Pumps 68 &
Heating & Energy Advice  CLPM Professional Services Hub Clivet Group UK 146 & 147 Glen Dimplex Flame 66 & 67 Hunter Stoves 112 Mixergy 105 SPC - Heat Cloud 72 & Renovation House Stovax Heating Group 70 Total Home Environment 58, Renovation House  Heat Recovery & Ventilation  ADM Systems 62b Air Craft 73 Airflow Developments 152 Dantherm 140 Earth Save Products 42 & 212 Envirovent 121 Green Building Store 134, 141 & 142 LG Electronics UK 123 & Professional Services Hub Partel 88 Showersave 85 Total Home Environment (HPV Series Heat Pump Ventilation)	Service   Professional   Professional   Services   Hub   Fable Kitchens   Kitchens   Kitchens   Kappliances   Kitchens   Kappliances   Kitchens   Kappliances   Light   Professional   Prom The Anvil   Professional   Prom The Anvil   Professional   Prom Table Kitchens   Professional   Prom The Anvil   Professional   Prom The Anvil   Professional   Prom Table Kitchens   Professional   Prom The Anvil   Professional   Prom The Anvil   Professional   Prom Table Kitchens   Prom Tabl	Oak Frame  Carpenter Oak Professional Services Hub & Walls/Structures Zone English Brothers Professional Services Hub & 61  Outdoor Kitchens  Whistler Grills Ltd 124  Passivhaus Design  AC Architects 62, 63 & Professional Services Hub Archi-Scape 44 & Professional Services Hub Association for Environment Conscious Building (AECB) Professional Services Hub Bel'm Entrance Doors 129 Eco Design Consultants Professional Services Hub  ET Architects + Passivhaus Designers Professional Services Hub Kensa Heat Pumps 68 & Groundworks Zone
Heating & Energy Advice  CLPM Professional Services Hub Clivet Group UK 146 & 147 Glen Dimplex Flame 66 & 67 Hunter Stoves 112 Mixergy 105 SPC - Heat Cloud 72 & Renovation House Stovax Heating Group 70 Total Home Environment 58, Renovation House  Heat Recovery & Ventilation  ADM Systems 62b Air Craft 73 Airflow Developments 152 Dantherm 140 Earth Save Products 42 & 212 Envirovent 121 Green Building Store 134, 141 & 142 LG Electronics UK 123 & Professional Services Hub Partel 88 Showersave 85 Total Home Environment (HPV Series Heat Pump Ventilation) 58 & Renovation House	Services   Professional Services   Professional Services   Public   Professional Services   Public   Professional Services   Public   Professional Services   Public   Publi	Oak Frame Carpenter Oak Professional Services Hub & Walls/Structures Zone English Brothers Professional Services Hub & 61  Outdoor Kitchens Whistler Grills Ltd 124  Passivhaus Design AC Architects 62, 63 & Professional Services Hub Archi-Scape 44 & Professional Services Hub Association for Environment Conscious Building (AECB) Professional Services Hub Bel'm Entrance Doors 129 Eco Design Consultants Professional Services Hub ET Architects + Passivhaus Designers Professional Services Hub Kensa Heat Pumps 68 & Groundworks Zone MBC Timber Frame 93 & Walls &

6

Category / Company Stand Category / Company Stand Category / Company Stand Scotframe Timber Engineering Rainwater Harvesting 144 Sinks Piazza (& Self-Contained Sinks)

Ketley Brick Roof Zone & **Brick Library** Westminster Stone Company

Rendering Outdoor Living Zone & Veranda Wall Dryvit (Construction Products Group) Display

81 & Wall Bay York Handmade Brick

#### Planning

**AC** Architects 55 & Professional Services Hub Archi-Scape TV44 & Professional Services Hub Eleven Consulting Group 172 & Professional Services Hub ET Architects + Passivhaus Designers Professional Services Hub Green Planning Studio Professional Services Hub Mark Doodes Planning Professional Services Hub

#### Plot Finding

Buildstore Piazza

#### Plumbing

Classic Water Softeners 54 Halcyan Water Conditioners 180 Showersave 85

#### Proiect

Archi-Scape TV44 & Professional Services Hub **CLPM** Professional Services Hub ET Architects + Passivhaus Designers Professional Services Hub Four Walls Group Professional Services Hub 4 & Piazza Self Build Assist

#### **Property Protection Trusts**

Professional Honey Legal Services Hub

#### Quantity Surveying

CLPM Professional Services Hub Professional Services Hub Quantiv

#### **Radiators**

Cotswold Heating Solutions 162 Discrete Heat 6 SPC Heat Cloud 72 & Renovation House

#### Rainwater Goods

**Brett Martin** 33 Rainclear Systems 15. 18 & The Dale House Gable End

#### Rainwater Harvesting

Marsh Industries 148 144 Rainwater harvesting

Piazza Sto Ltd 126. Dale House & Renovation House

#### Roof Coverings

Catnic Urban Roof Zone & 76 Cupa Pizarras 125 & Renovation House & Roof Zone Dreadnought Roof Zone & **Brick Library** Euroclad Group (VIEO) 99 GB-Sol 200 Green Sustainable Products 10 Hambleside Danelaw 106 LifesTiles 181 & Roof Zone Metal Solutions 122 179 SkyGarden Tapco Europe Roof Zone

#### Roofing & **Roofing Structures**

Catnic Urban

County Flat Roofing 164 Cupa Pizarras 125 & Renovation House & Roof Zone Dreadnought Roof Zone & Brick Library Euroclad Group (VIEO) 99 Hambleside Danelaw 106 Metal Solutions 122 Seconds and Co 60 Roof Zone Tapco Roofing Products Telebeam 170 The National Federation of Roofing Contractors Professional Services Hub

Roof Zone & 76

The Rooflight Co. 131 & Renovation House

#### Rooflights

**Brett Martin** 33 204 & Finishes Zone Kloeber National Association of Rooflight Manufacturers (NARM) Professional Services Hub 131 & The Rooflight Co. Renovation House 62 & Roof Zone Velux

#### SAP Assessor

Total Home Environment Professional Services Hub Custom Basins

#### Skirting Board Heating

Discrete Heat

Smart Door Locks

Bel'm Entrance Doors 129 **RK Door Systems** 30 Ultraline Finishes Zone

#### Solar PV

Bee Solar Technology 179B Earth Save Products 42 & 212 Eco Energy Environment 116 & 109 GB-Sol 200 Good Energy Professional Services Hub Green Sustainable Products 10 48 Project CURV SA Energy 57 Worcester Renewables Professional Services Hub

#### Solar Thermal

Eco Energy Environment 116 & 109 Nu-Heat 91 & Renovation House

#### Solar Tracking

Bee Solar Technology 179B

#### Sound Proofing

CDI - Innovative Construction Materials 171 Rockwool 176. Self Build Educational Zone & Renovation House

#### **Stairs**

**Brill Sawmills** 28 Glass & Stainless 39 Input Joinery 56 Finishes Zone Kloepping TSS

#### Steel Frame

Cotswold Steel 201 Hybrid MMC Walls & Structures Zone iGarden Vision 187

#### Structural and Civil **Engineering**

Eleven Consulting Group 172 & Professional Services Hub

#### Structural Insulated Panel System (SIPs)

EcoTech SIPs 151 EnviroEcoWall 97 Hybrid MMC Walls & Structures Zone
JML SIPs 74
Kingspan Timber Solutions

Potton Professional Services Hub &
The Potton House

Scotframe Timber Engineering Piazza

#### Tiling

Pietra Wood & Stone Finishes Zone Terzetto 230

#### Timber Frame

Carpenter Oak Professional Services Hub & Walls/Structures Zone East Brothers Timber **English Brothers** Professional Services Hub & 61 231 & Fleming Homes Professional Services Hub Frame Technologies 103 & Professional Services Hub JML SIPs 74 Kingspan Timber Solutions The Potton House MBC Timber Frame 93 & Walls & Structures Zone 110 & 111 Passivhaus Homes Potton Professional Services Hub &

#### **Underfloor Heating**

Scotframe Timber Engineering

Scandia Hus

CDI – Innovative
Construction Materials 171
Discrete Heat 6
Infraheat 55
Nu-Heat 91 & Renovation House
ThermoSphere 3 & 114

#### **VAT Reclaims**

VAT Reclaims by Andrew Jones

Oak Wall Bay

The Potton House

52

Piazza

# Water Conditioners & Softners

Classic Water Softeners 54 Halcyan Water Conditioners 180

# Water Treatment & Sewage

Classic Water Softeners 54
Halcyan Water Conditioners 180
HD Services 185
Marsh Industries 148

#### Wetrooms


CDI – Innovative
Construction Materials 171
Marmox (UK) 8, 36 & 167


#### Windows

Allwood Windows & Doors 149 Bison Frames UK 137 & 165 **Brill Sawmills** 28 Coastal Group 210 **Dale Joinery** The Dale House ecoHaus Internorm 130 Green Building Store 134, 141 & 142 Input Joinery 56 Kloeber 204 & Finishes Zone Norrsken 157 & 158 Rationel 101 Rawington 86 Residence Collection 206 & 207 Roseview Windows 133 131 & The Rooflight Co. Renovation House Ultraline Finishes Zone Velfac 203 & Renovation House Veritas 100 Weru UK 108, 120 & Finishes Zone Stand

#### Worktops & Splashbacks

Mayfair Worktops 78







SELF-BUILDING / RENOVATING / EXTENDING





JUNE 2023 BICESTER HERITAGE, OXFORDSHIRE
SEPT. 2023 WESTPOINT, EXETER

AND DESCRIPTION OF THE PARTY OF

FEB. 2024 KENT EVENT CENTRE



# MAKE YOUR DREAM HOME HAPPEN

Planning a self-build? Renovating a property?
Or looking to add more space to your current home?

Make sure you spend a day at Build It Live - Build It magazine's dedicated exhibition for self builders and home renovators.

- FIND PRACTICAL SOLUTIONS TO YOUR PROJECT
- MEET BUILD IT'S TEAM OF EXPERTS FOR FREE ONE TO ONE ADVICE
- ATTEND OUR INSPIRING FREE SEMINARS & WORKSHOPS
- TEST OUT 1000s OF INNOVATIVE & TRADITIONAL PRODUCTS



COME & JOIN US





FOR MORE INFO & TO REGISTER FOR FREE TICKETS WORTH £24 VISIT: www.builditlive.co.uk

# 12 issues for £12\*





Fantastic inspiration & expert advice for each stage of your project



Each issue delivered to your door



Includes 2 free tickets to all Build It Live shows worth £72!

Subscribe today at www.self-build.co.uk/nsbrc



Discover everything you need for a greener, more energy independent home. All designed, installed and looked after by green energy experts with 25 years' experience.

- Bespoke design, tailored to your home and needs.
- Trusted local installers, no 3<sup>rd</sup> parties.
- Peace of mind, with 5\* rated customer support, premium hardware from leading brands, and long-term warranties.

Call 0333 016 4500 to speak to our expert team

www.goodenergy.co.uk

recommended by

















# Contact a member of the team today!

T 01544 267124

E enquiries@frametechnologies.co.uk www.frametechnologies.co.uk